COIMARES

FIRST NINE MONTHS OF 2019 RESULTS

INCREASING PORTFOLIO DIVERSIFICATION AND DERISKING DEVELOPMENT PIPELINE

November 8th, 2019



















REAL ESTATE SIIQ



Key Highlights *Manfredi Catella, CEO*

Financial Results
Fulvio Di Gilio, CFO

Portfolio & Asset Management Matteo Ravà, Head of Asset Management

Market Outlook
Gabriele Bonfiglioli, Head of Investments

Closing Remarks
Manfredi Catella, CEO

Appendix





















EXECUTION UPDATE - KEY EVENTS IN 2019 YTD



Focused execution with tangible value creation in line with strategic guidelines

COIMA SGR REINVESTMENT OF PROMOTE FEE (Oct & Nov-19)

- COIMA SGR reinvesting entire promote fee in COIMA RES shares
 - Purchase program activated on October 7th, 2019 for €0.6m (now completed)
 - Founders' stake in COIMA RES at 1.4% (doubled since IPO) for a total investment of €4.6m



- Agreed disposal of additional portfolio of bank branches for €24m (in line with book value)
 - Sold to date c. 48% of initial IPO portfolio (€66m), ahead of initial disposal plan
 - Residual exposure to bank branches reduced to below 10% of total COIMA RES portfolio



- "Off-market" acquisition of Microsoft and Philips headquarters in Porta Nuova and Bicocca
 - Total acquisition value of €158m, EPRA Topped-up NIY of 5.0%
 - Core assets with cash flow growth & potential rental growth upside



- Corso Como Place development project: office portion 100% pre-let
 - Accenture & Bending Spoons pre-let 95% of project (more than 12 months ahead of plan)
 - Updated Gross Yield on Cost estimate of 6.7% (vs 5.8% at underwriting, Dec-16)



- Acquisition by Korean investor of a 50% stake in the Vodafone complex
 - Generated €107m of firepower @ NAV, 13% levered IRR (8% unlevered)
 - Disposal price @ 4% premium to acquisition price (2% to previous appraisal)





OUR JOURNEY SINCE IPO - KEY DATA POINTS



Actively refocused the portfolio towards the most liquid asset class (offices) and towards a more resilient business district (Porta Nuova) whilst increasing the upside potential and decreasing the risk profile of the portfolio

KEY PORTFOLIO METRICS (% of total gross asset value on a pro-rata basis)

PORTFOLIO KEY METRICS^{1,2}

~ 85% OFFICES

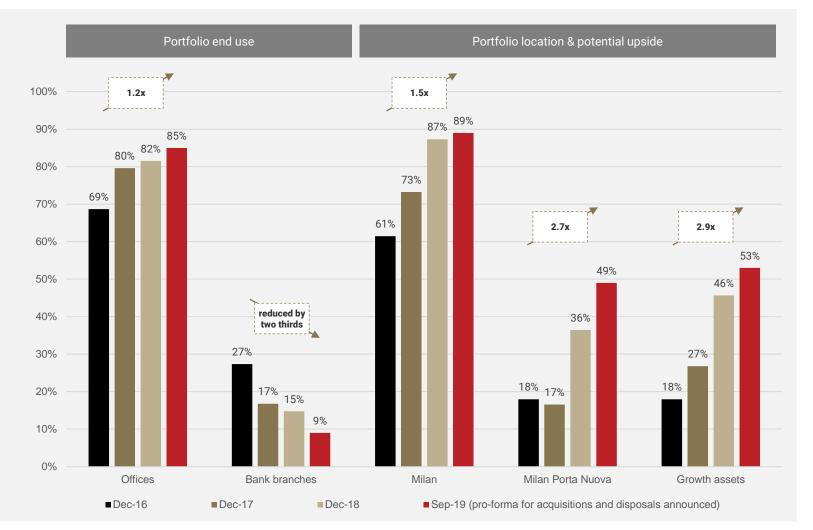
~ 90% MILAN

~ 50% MILAN PORTA NUOVA

~ 55% GROWTH
ASSETS

~ 5.3% NET YIELD

5.6 YEARS WALT



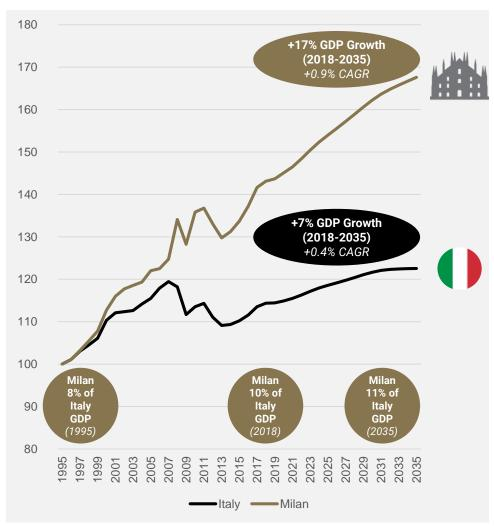
COIMARES

MILAN - AN ATTRACTIVE MARKET



Milan GDP growth expected at >2x the overall Italian GDP growth

GDP EVOLUTION (1995 = 100)



OTHER KEY DATA

EUROPEAN RELEVANCE

Milan region GDP c. €380bn

Milan region GDP top 3 in Europe (just behind London and Paris)

Milan region GDP than Austria

MULTINATIONALS

Milan: the prime location for over 4,500 multinational companies operating in Italy (32% of those active in Italy) with >450,000 employees and >€200 billion in turnover

INNOVATION & RESEARCH

Nearly 20,000 knowledgeintensive start-ups born in Lombardy in 2009-2017, 59% of companies in Lombardy have performed R&D in 2015-2017

EDUCATION

13 universities in Lombardy 280,000 university students of which 5% international students Bocconi ranked # 11 globally PoliMi ranked # 17 globally

EMPLOYMENT

Expected increase in workplacebased employment of 70k units (+3%) in the 2019-2024 period

COMING EVENTS





Source:

Oxford Economics, Assolombarda

PORTA NUOVA - **OVERVIEW**



Approx. 50% of COIMA RES portfolio is in Milan Porta Nuova, the most sustainable & innovative business district in Italy

COIMA SGR AWARDS:

"BEST URBAN REGENERATION PROJECT - Porta Nuova" MIPIM (2018)

"BEST OFFICE & BUSINESS DEVELOPMENT -Fondazione Feltrinelli & Microsoft House" **MIPIM** (2018)

"BEST TALL BUILDING WORLDWIDE - Bosco Verticale" **CTBUH (2015)**



HIGHEST **CONCENTRATION OF LEED BUILDINGS IN ITALY**

+9.9% RENTAL AND **OCCUPANCY GROWTH FORECAST** (2019-2021)

HOME TO 35,000+ EMPLOYEES (+30% EXPECTED INCREASE IN 2018-2022)

COIMARES

Key Highlights
Manfredi Catella, CEO

Financial Results *Fulvio Di Gilio, CFO*

Portfolio & Asset Management Matteo Ravà, Head of Asset Management

Market Outlook
Gabriele Bonfiglioli, Head of Investments

Closing Remarks
Manfredi Catella, CEO

Appendix






















9M 2019 - FINANCIAL HIGHLIGHTS



BALANCE SHEET	SEP-19	DEC-18	Δ%	Δ
Investment Properties	€688.9m	€623.5m	10.5%	€65.4m
EPRA NAV per share	€11.95	€11.71	2.1%	€0.24
EPRA NNNAV per share	€11.79	€11.54	2.2%	€0.25
LTV	35.8%	33.5%	n.m.	230 bps

INCOME STATEMENT	9M 2019	9M 2018	Δ%	Δ
Gross Rents	€26.9m	€26.7m	0.8%	€0.2m
NOI Margin	89.5%	89.2%	n.m.	30 bps
EBITDA	€16.9m	€15.1m	11.6%	€1.7m
Net Profit	€16.2m	€21.0m	(22.7)%	€(4.8)m
EPRA Earnings per share	€0.28	€0.33	(13.6)%	€(0.05)
Recurring FFO per share	€0.34	€0.35	(2.7)%	€(0.01)
All in cost of debt (blended)	2.00%	2.03%	n.m.	(3) bps
ICR	3.3x	4.1x	n.m.	(0.8)x

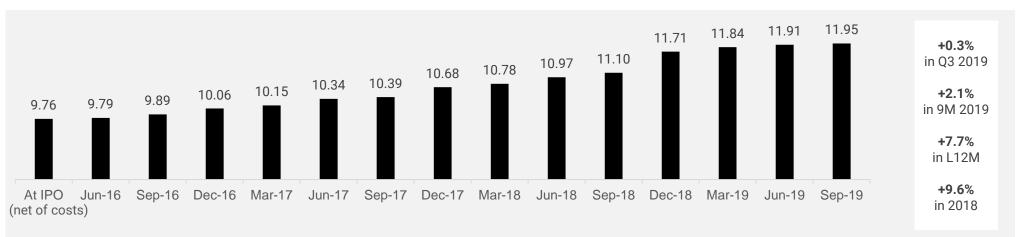


EPRA NAV - EVOLUTION

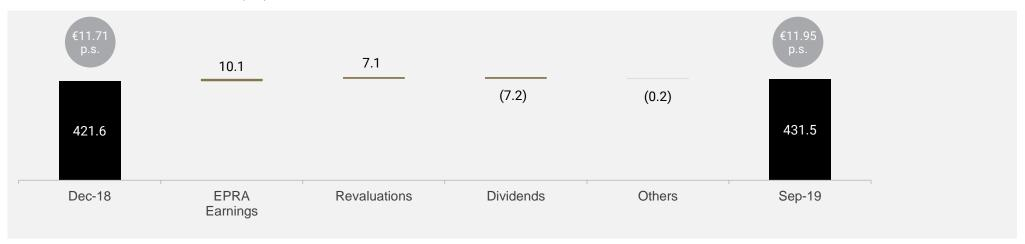


EPRA NAV per share growth of 2.1% in 9M 2019 (0.3% in Q3 2019)

EPRA NAV PER SHARE EVOLUTION (€)



EPRA NAV BRIDGE 9M 2019 (€m)

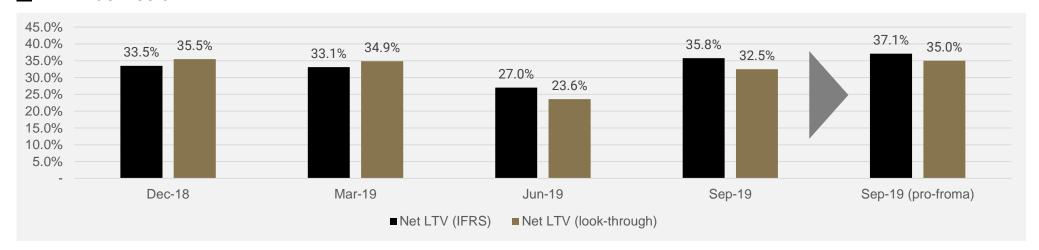


LTV AND DEBT STRUCTURE - EVOLUTION

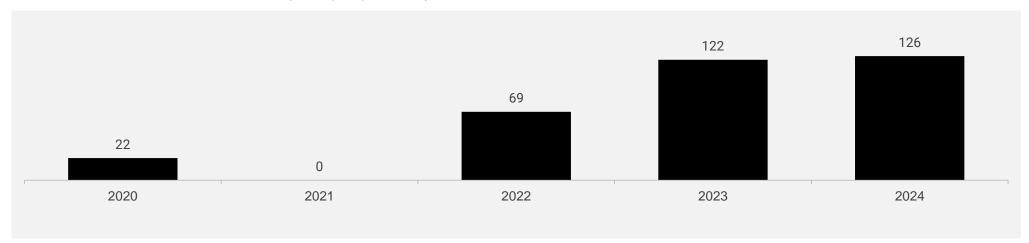


Weighted average debt maturity of c. 3.9 years, "all in" cost of debt of ~ 2.0%, gross debt c. 82% hedged (set to increase to 86% in Q4 2019)

LTV PROGRESSION^{1,2}



GROSS DEBT MATURITY PROFILE (€m, Sep-19 pro-forma²)



GUIDANCE FOR 2019 - UPDATE



Confirmed previous guidance of 2019 EPRA Earnings per share of €0.35

PREVIOUS GUIDANCE (Jul-19)

- Portfolio perimeter as of Jun-19
 - Reflecting Vodafone transaction
 - no further disposals
 - no acquisitions
- **■** EPRA Earnings per share for 2019
 - Approx. €0.35

NEW GUIDANCE

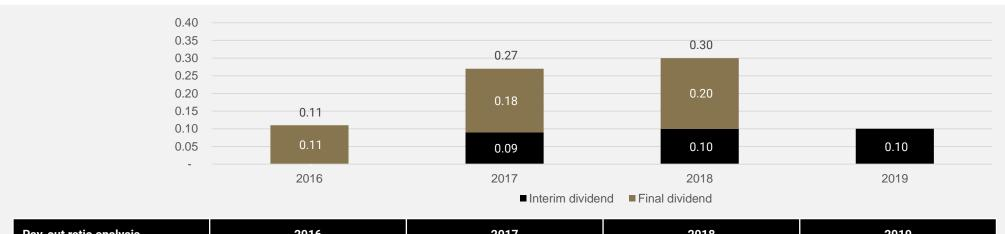
- Updated portfolio perimeter
 - Reflecting Vodafone transaction
 - Reflecting acquisition of Microsoft and Philips headquarters
 - Reflecting announced bank branches disposals
- EPRA Earnings per share for 2019
 - Approx. €0.35 (in line with previous guidance)

DIVIDEND - UPDATE



Interim dividend of €0.10 per share for FY 2019 (payable in November 2019)

ORDINARY DIVIDEND PER SHARE EVOLUTION (€)



Pay-out ratio analysis	2016	2017	2018	2019
Pay-out on EPRA Earnings	85%	64%	72%	n.a.
EPRA Earnings per share	€0.13 (actual)	€0.42 (actual)	€0.42 (actual)	€0.35 (guidance)

EXTRAORDINARY DIVIDEND RELATED TO VODAFONE TRANSACTION

- Vodafone transaction triggers a capital gain of €8.7m (i.e. €0.24 per share)
 - 50% of capital gain, i.e. €0.12 per share, to be distributed as extraordinary dividend within 2 years (in line with Italian REIT regime requirements)
 - Extraordinary dividend payable at the earliest in April 2020 (subject to approval of Shareholders' Meeting)

Key Highlights
Manfredi Catella, CEO

Financial Results
Fulvio Di Gilio, CFO

Portfolio & Asset Management *Matteo Ravà, Head of Asset Management*

Market Outlook
Gabriele Bonfiglioli, Head of Investments

Closing Remarks
Manfredi Catella, CEO

Appendix





















PORTFOLIO - BREAKDOWN



A high quality portfolio focused on Milan offices, the largest, most resilient, liquid and transparent market in Italy

€763 MILLION PORTFOLIO (€673 MILLION ON A PRO-RATA BASIS)

85% OFFICES

90% MILAN

50% PORTA NUOVA

> 60% LEED **CERTIFIED**⁴

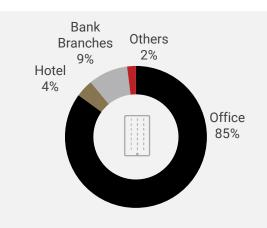
5.6 YEARS WALT

4.6% EPRA NET INITIAL YIELD

5.3% EPRA **TOPPED-UP NET INITIAL YIELD**

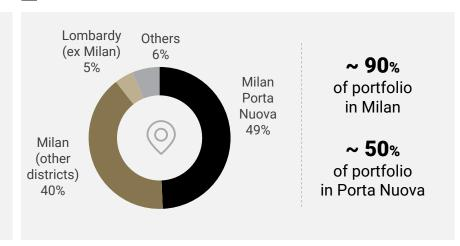
1.9% **EPRA VACANCY RATE**

BREAKDOWN BY USE^{1,2,3,5}

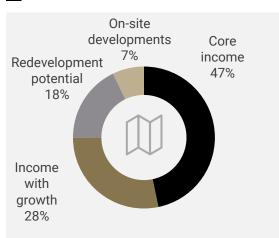


~ 85% of portfolio made of office assets

BREAKDOWN BY GEOGRAPHY^{3,5}




BREAKDOWN BY STRATEGY^{3,5}



> 50% of portfolio with growth features

BREAKDOWN BY CERTIFICATION^{3,4,5}



Note:

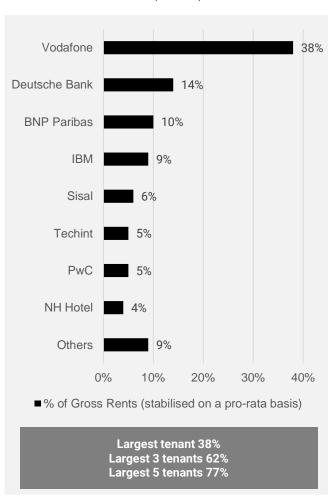
- Office portion includes c. 2,200 sgm of ground floor retail 1)
- 2) Pavilion classified as office space
- 3) Assets accounted on a pro-rata basis
- Including Corso Como Place where the target is to achieve a LEED Gold certification
- Data as of September 30th, 2019, pro-forma for acquisition and disposal announced and not yet closed

TENANT BASE - IMPROVED DIVERSIFICATION

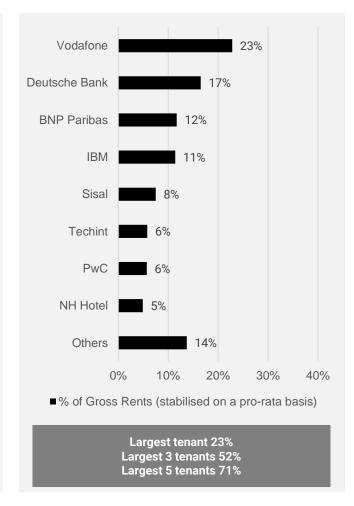


A diversified portfolio of blue chip tenants (~ 40% in telecom / tech sector and ~ 20% in financial services sector)

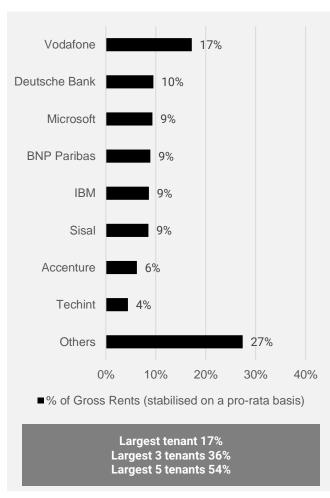
PREVIOUS YEAR (Dec-18)



PREVIOUS REPORTING (Jun-19)



CURRENT 1



RECENT ACQUISITIONS - MICROSOFT HQ



An iconic newly-built property let to a blue chip tenant in the fast growing Milan Porta Nuova district

KEY DATA

Ownership (look through) 83%1

2016 (brand new property) Construction Year

Office Asset Type

Microsoft Tenant

Surface 9,374 sqm (NRA)

Acquisition Price €97.5m (100% of asset)

■ EPRA Topped-up Net Initial Yield 4.3%

■ WALT 4.4 years

■ EPRA Occupancy Rate 100%

Certification LEED Gold

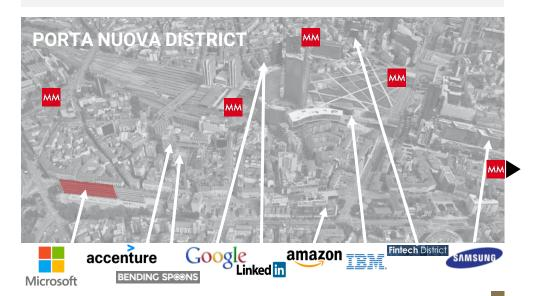
■ Architect Herzog & de Meuron





INVESTMENT CASE

- Strategically located in the Porta Nuova business district
 - A growing technology hub in Porta Nuova
- **■** Excellent accessibility through public transport
 - Monumentale (MM2) & Porta Garibaldi (MM2 & MM5) metro lines
- Core property leased to a AAA rated blue chip tenant (Microsoft)
 - Current letting level at 14% discount to prime rent in the area
- Potential to deploy ground floor as high street retail
 - Current footfall of 10 million / year (+50% expected by 2021)



RECENT ACQUISITIONS - PHILIPS HQ



A high quality refurbished property in the consolidated and highly liquid district of Milan Bicocca

KEY DATA

■ Ownership (look through) 78%

■ Last Refurbishment Year 2017 (property built in 1980's)

■ Asset Type Office

■ Main Tenant Philips (54% of NRA)

■ Surface 17,468 sqm (NRA)

■ EPRA Topped-up Net Initial Yield 5.9%

■ WALT 7.0 years

■ EPRA Occupancy Rate 100%

■ Certification LEED Platinum

■ Architect Alessandro Scandurra











INVESTMENT CASE

- Bicocca is a successful secondary district in Milan
 - Both a business, commercial and academic district
 - Well integrated within the urban fabric and the rest of the city
 - Presence of multinationals HQs (Pirelli, Philips, Prysmian, etc.)
 - Presence of banks HQs (Deutsche Bank, ING, etc.)
- **■** Excellent access to public transport
 - Asset is near the Ponale, Bignami and Biccoca (MM5) metro stops
- Multi tenant property with anchor tenant (Philips, A rated)
 - Gross rents not yet stabilised (cash flow step ups in 2019-2021)



BANK BRANCHES - DISPOSALS SINCE IPO



Sold c. 48% of initial IPO portfolio (€66.3m) at a valuation in line with IPO contribution value

Leased two previously vacant bank branches (c. 60% of the total vacant surface)

Remaining portfolio concentrated in Lombardy (52%), Rome (13%) and other regions in the North & Centre of Italy (35%)

PORTFOLIO AT IPO (MAY-16)

#: 96 branches Book Value @ IPO: €140.1m

DISPOSALS (SINCE IPO)

#: 38 branches Sale Price: €66.3m Delta vs Book Value @ IPO: 1.6% discount

REMAINING PORTFOLIO

#: 58 branches Book Value @ Sep-19: €69.6m









Breakdown

Lombardy ex Milan 42% of total Rome 13% of total (single bank branch) Piedmont 10% of total Milan 10% of total Veneto 10% of total Tuscany, Liguria, Emilia Romagna 15% of total

North & Centre

#: 17 branches Sale Price: €28.3m (43% of total)

South

#: 21 branches

Sale Price: €38.0m (57% of total)



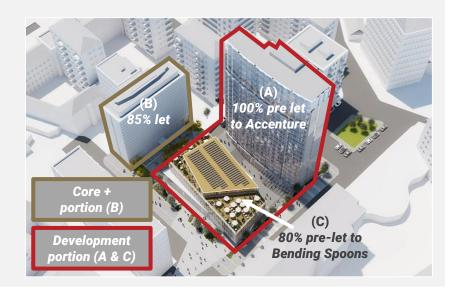
CORSO COMO PLACE - LETTING UPDATE



Development portion of Corso Como Place project now 95% pre-let

LEASING SUMMARY

- Building A: entirely pre-let to Accenture (14,900 sqm)
 - 78% of the entire development project
 - 10 + 6 years, gross rent of Euro 7.0 million p.a. stabilised (€470/sqm)
 - 16% premium to Dec-18 ERV, 45% premium vs Dec-16 ERV (first appraisal post acquisition)
- Building C: 80% pre-let to Bending Spoons (entire office portion, 3,400 sqm)
 - 18% of the entire development project
 - 9 + 6 years, gross rent of Euro 1.9 million p.a. stabilised (€560/sqm)
 - 25% premium to Jun-19 ERV
- Gross Yield on Cost: Updated estimate @ 6.7% (vs 5.8% at underwriting in Dec-16)
 - Gross rent assumption increased by 26% (vs underwriting)
 - Net rentable area assumption increased by 15% (vs underwriting)

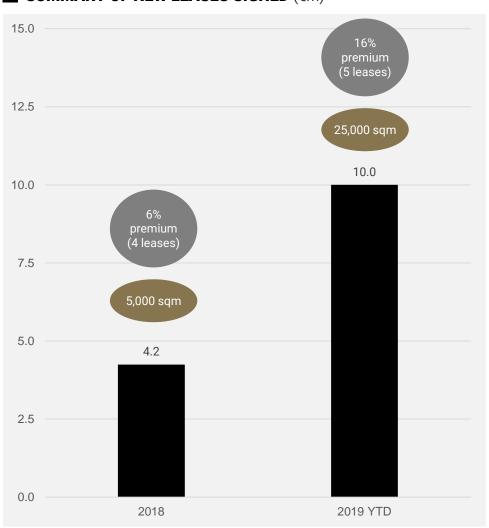


LEASING ACTIVITY - 2018 & 2019



Strong leasing activity in 2019 with €10m of new leases signed at an average premium of 16%

SUMMARY OF NEW LEASES SIGNED (€m)



KEY LEASES SIGNED

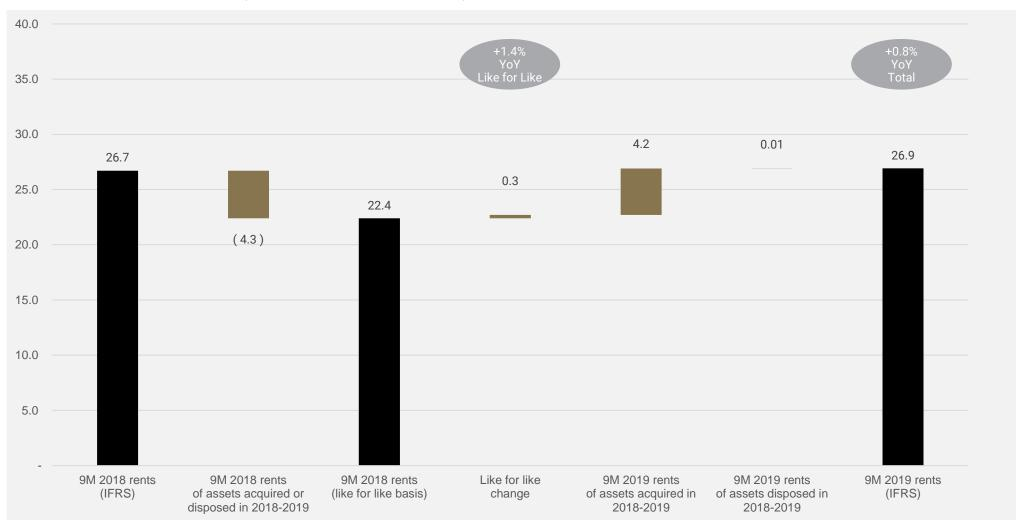
Year	Property	New tenant	Previous tenant	Surface (sqm)	Gross stabilised rent (€)
2018	Monte Rosa	PwC	None (vacant)	500	140,000
2018	Gioiaotto	Angelini Beauty	axelero	700	287,000
2018	Gioiaotto	RGA	Gibson	700	320,000
2018	Pavilion	IBM	None (vacant)	3,576	3,500,000
2019	Gioiaotto	Alexion Pharma	axelero	817	410,000
2019	Bank branch (Milano)	Humanitas	None (vacant)	1,743	280,000
2019	Bank branch (Torino)	Heaven Group	None (vacant)	4,343	420,000
2019	Corso Como Place (A)	Accenture	None (development)	14,843	7,015,000
2019	Corso Como Place (C)	Bending Spoons	None (development)	3,374	1,880,000

PORTFOLIO - LIKE FOR LIKE RENTAL GROWTH



Like for like rental growth of +1.4% (or +1.8% considering the portfolio on a pro rata basis)

GROSS RENTS BREAKDOWN (€m, IFRS consolidation perimeter)





Key Highlights
Manfredi Catella, CEO

Financial Results
Fulvio Di Gilio, CFO

Portfolio & Asset Management Matteo Ravà, Head of Asset Management

Market Outlook *Gabriele Bonfiglioli, Head of Investments*

Closing Remarks
Manfredi Catella, CEO

Appendix

















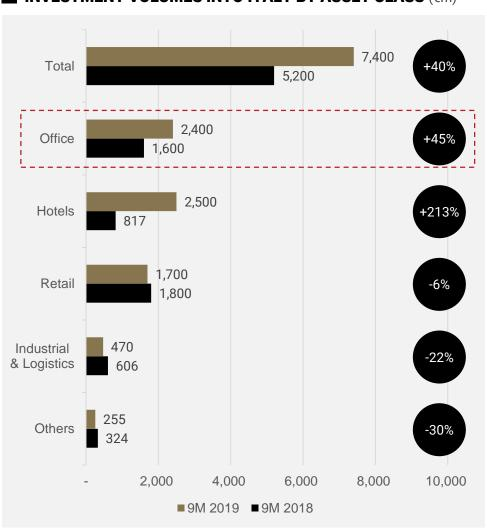


ITALY - INVESTMENT MARKET IN 9M 2019

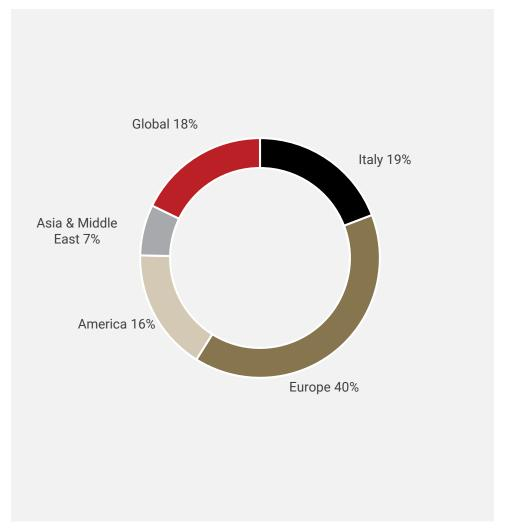


Strong investment volumes in Italy, in the office segment and in Milan in 9M 2019

INVESTMENT VOLUMES INTO ITALY BY ASSET CLASS (€m)



BREAKDOWN OF INVESTORS' ORIGIN (%)

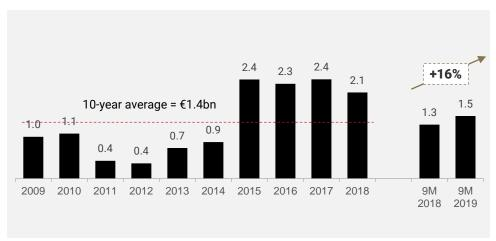


MILAN OFFICES - INVESTMENT ENVIRONMENT

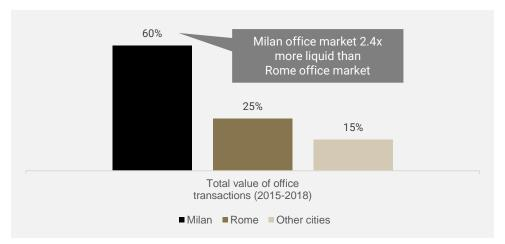


Active investment market in 9M 2019 (€1.5bn volumes, +16% vs 9M 2018). Further tightening in good secondary yields

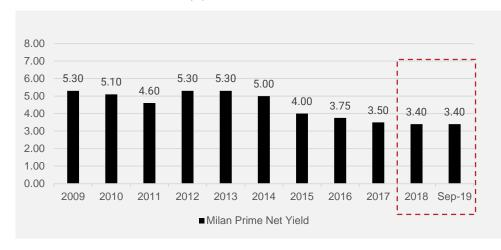
INVESTMENT VOLUMES (€bn)

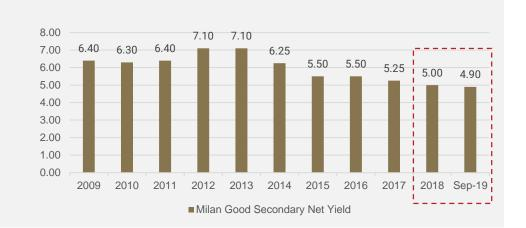


INVESTMENT MARKET LIQUIDITY



YIELD PROGESSION (%)



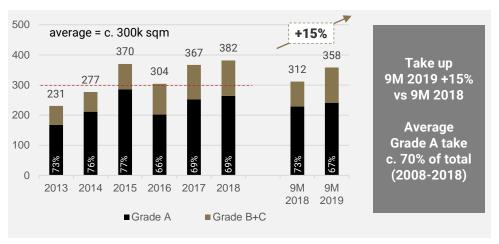


MILAN OFFICES - **DEMAND & SUPPLY DYNAMICS**

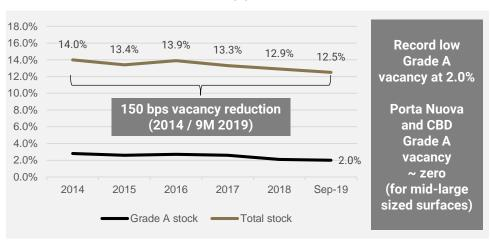


Solid take up in Milan in 9M 2019 (+15% vs 9M 2018). Demand expected to exceed supply in 2020-2022

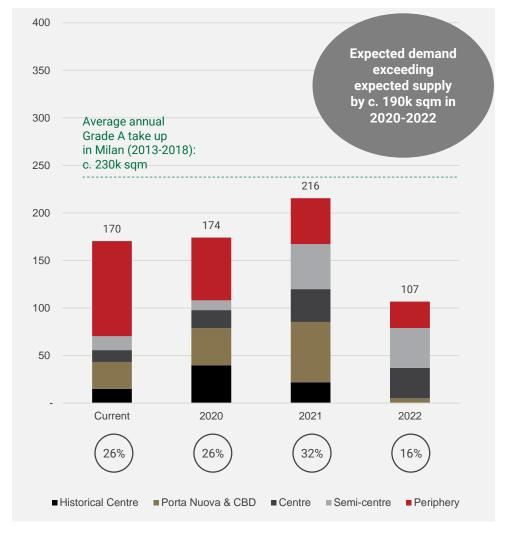
TAKE UP IN 9M 2019 ('000 sqm)



VACANCY RATE BY GRADE (%)



SPECULATIVE GRADE A AVAILABILITY & PIPELINE ('000 sqm)





Sources: JLL, CBRE

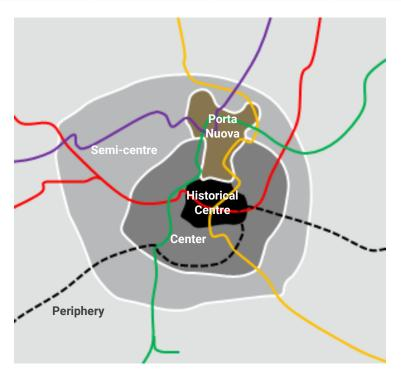
MILAN OFFICES - RENTAL GROWTH OUTLOOK



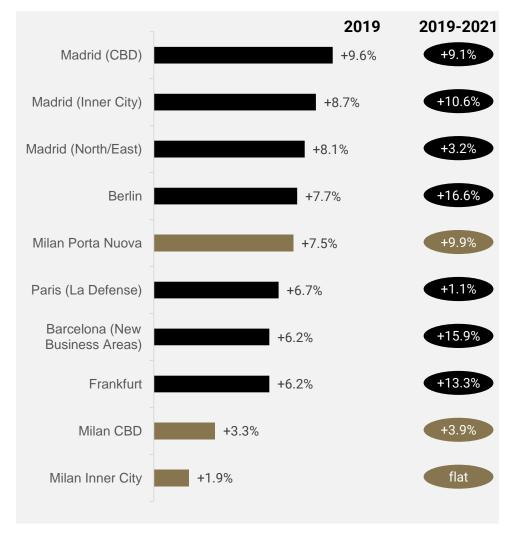
Strong rental growth across most districts in the last 3 months. Porta Nuova is top 5 growth district in Europe

OFFICE HEADLINE RENT BY SUBMARKET (€/sqm)

District	Headline Rent	Sep-19 vs Jun-19	Sep-19 vs Sep-18
Historical Centre	€600/sqm	=	↑ (+2.6%)
Porta Nuova	€570/sqm	↑ (+1.8%)	↑ (+3.6%)
Centre	€485/sqm	↑ (+3.2%)	↑ (+5.4%)
Semi-centre	€400/sqm	↑ (+5.3%)	↑ (+14.3%)
Periphery	€290/sqm	↑ (+3.6%)	↑ (+20.8%)



OFFICE RENTAL AND OCCUPANCY GROWTH¹



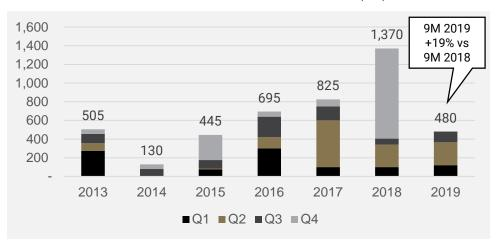


ROME OFFICES - OVERVIEW



A strong investment market and leasing market in 9M 2019

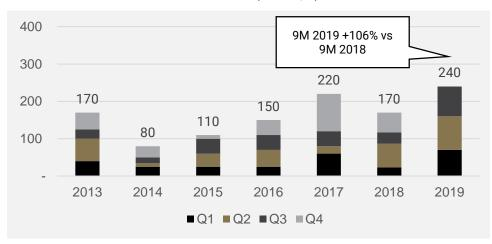
STRONG INVESTMENT MARKET IN 9M 2019 (€m)



YIELD TIGHTENING IN THE L12M IN CORE AREAS

District	Prime Yield	Sep-19 vs Sep-18
CBD	3.9%	↓
Centre / Semi-centre	4.8%	↓
Core EUR	4.8%	↓
Fiumicino	7.4%	=
Tiburtina	8.6%	=

STRONG TAKE UP IN 9M 2019 ('000 sqm)



STABLE RENT ENVIROMENT WITH DECREASING VACANCY

District	Headline Rent	Sep-19 vs Sep-18	Vacancy
CBD	€480/sqm	↑	1.6%↑
Centre / Semi-centre	€440/sqm	=	5.4% ↓
Core EUR	€350/sqm	=	5.2% ↓
Fiumicino	€220/sqm	=	8.1% ↑
Tiburtina	€125/sqm	=	5.8%↑
Total	n.m.	n.m.	5.9% ↓

Key Highlights
Manfredi Catella, CEO

Financial Results
Fulvio Di Gilio, CFO

Portfolio & Asset Management Matteo Ravà, Head of Asset Management

Market Outlook
Gabriele Bonfiglioli, Head of Investments

Closing Remarks
Manfredi Catella, CEO

Appendix





















EXECUTION SINCE IPO - SUMMARY



GOVERNANCE

■ Proactively improved Board of Directors renewal mechanism and composition (April 2017)

- Annual renewal of mandates put in place (vs three year mandate previously in place)
- Voluntary step down of Mr Ravà and Mr Bonfiglioli as related to COIMA SGR
- Appointment of Mr Elamine and Mr Gabriel: adding listed real estate expertise, increasing no. of independent directors from 5 to 7

ALIGNMENT OF FOUNDERS

■ Strong alignment of Founders (incl. COIMA SGR) with COIMA RES shareholders

- Total of €4.6m invested since IPO, representing a 1.4% stake (doubled since IPO)
- Promote fee (2018) to COIMA SGR 100% reinvested in shares, Coupon (2018) to key managers 100% paid in shares

ACQUISITIONS

■ Strong track record in "off market" acquisitions

- More than 80% of assets acquired through "off market" processes in the most competitive market environment (Milan offices)
- Total "off market" acquisition volume of more than €700m

DISPOSALS

■ Disposal of non strategic and mature assets

- Disposals worth more than €200m, active rotation of 28% of the portfolio
- Blended premium achieved on disposal of 5.0% (vs purchase price)

CAPITAL MARKET ACTIVITY

■ Leveraging on COIMA SGR platform to diversify and enhance portfolio

- COIMA RES co-investment with COIMA Opportunity Fund II on the Corso Como Place (Bonnet) value-add project
- Korean investor acquisition of a 50% stake in the Vodafone complex from COIMA RES

LEASING

■ More than €14m worth of annual leasing signed in 2018-2019

- Blended premium of 13%, capturing Milan office rental growth
- Rebalanced tenant base: reduced weight of top 5 tenants from 77% (Dec-18) to 54%

CLOSING REMARKS



ASSET MANAGEMENT

- **■** Completion of Corso Como Place project
 - Delivery of the buildings A and C to tenants in 2020
 - Letting of residual retail portion of building C
- Focus on extracting value from "growth" portfolio

PORTFOLIO OPTIMISATION

- Further reducing bank branches exposure
- Opportunistic disposal of other non-strategic, non-core and mature assets

CORPORATE OPTIMISATION

- Optimisation of corporate structure
 - Reduction in complexity by streamlining fund structures (which own part of the COIMA RES portfolio)
- Focus on G&A load

FURTHER INVESTMENTS

■ Continue to focus on the Milan office segment

Key Highlights
Manfredi Catella, CEO

Financial Results
Fulvio Di Gilio, CFO

Portfolio & Asset Management Matteo Ravà, Head of Asset Management

Market Outlook
Gabriele Bonfiglioli, Head of Investments

Closing Remarks
Manfredi Catella, CEO

Appendix





















COIMA - A VERTICALLY INTEGRATED PLATFORM





ESTABLISHED IN 1974

2 MILLION SQM DEVELOPED

€5 BILLION

ASSETS UNDER MANAGEMENT











COIMA RES - THE ONLY ITALIAN OFFICE REIT






- THE GATEWAY TO ITALIAN REAL ESTATE
 THE ONLY ITALIAN OFFICE REIT
- Procussed Portfolio

 €673M Portfolio, 85% Offices, 90% IN MILAN, 50% IN PORTA NUOVA
- YIELD & GROWTH
 5.3% NET PORTFOLIO YIELD, 55% OF ASSETS WITH GROWTH PROFILE
- PRUDENT LEVERAGE
 35% LTV (PRO FORMA AND PRO RATA)
- 5 BEST IN CLASS GOVERNANCE
 7 OF 9 BOARD MEMBERS ARE INDEPENDENT
- TRANSPARENCY
 EPRA GOLD AWARD IN REPORTING THREE YEARS IN A ROW
- SUSTAINABILITY
 60% OF PORTFOLIO LEED CERTIFIED
 (INCLUDING TARGET CERTIFICATIONS)

INCOME STATEMENT



€M	9M 2019	9M 2018	Δ Y-Y (%)	Δ Y-Y	FY 2018
Rents	26.9	26.7	0.8%	0.2	36.3
Net real estate operating expenses	(2.8)	(2.9)	(2.8)%	0.1	(4.0)
NOI	24.1	23.8	1.2%	0.3	32.3
NOI margin (%)	89.5%	89.2%	0.3 p.p	0.0	89.1%
Other revenues	0.0	(0.0)	n.m.	0.0	5.6
G&A	(6.6)	(6.3)	4.7%	(0.3)	(8.6)
G&A / Rents (%)	24.5%	23.6%	3.9 p.p.	0.0	23.7%
Other expenses	(0.1)	(0.7)	n.m.	0.7	(2.4)
Non-recurring general expenses	(0.5)	(1.6)	(66.3)%	1.1	(1.9)
EBITDA	16.9	15.1	11.6%	1.7	25.0
EBITDA Margin (%)	62.7%	56.7%	10.7 p.p.	0.1	60.6% ¹
Net depreciation	(0.2)	(0.9)	n.m.	0.7	(1.2)
Net movement in fair value	5.8	11.0	(47.0)%	(5.2)	28.3
EBIT	22.5	25.2	(10.7)%	(2.7)	52.2
Financial income	0.0	0.0	n.m.	(0.0)	0.0
Other Income / expenses	1.8	0.9	n.m.	0.9	2.4
Recurring financial expenses	(5.1)	(3.7)	n.m.	(1.4)	(6.0)
Non-recurring financial expenses	(2.7)	-	n.m.	(2.7)	(0.3)
Profit before taxation	16.5	22.4	(26.3)%	(5.9)	48.3
Income tax	-	(0.0)	n.m.	0.0	0.0
Profit for the period after taxation	16.5	22.4	(26.3)%	(5.9)	48.3
Minorities	(0.3)	(1.4)	n.m.	1.1	(2.0)
Profit attributable to COIMA RES	16.2	21.0	(22.7)%	(4.8)	46.3
EPRA adjustments	(6.1)	(9.3)	n.m.	3.2	(31.2)
EPRA Earnings	10.1	11.7	(13.4)%	(1.6)	15.1
EPRA Earnings per share (€)	0.28	0.33	(13.6)%	(0.05)	0.42
FFO	9.1	11.4	(20.5)%	(2.4)	22.0
FFO adjustments	3.2	1.2	n.m.	2.0	(4.3)
Recurring FFO	12.3	12.6	(2.4)%	(0.3)	17.7
Recurring FFO per share (€)	0.34	0.35	(2.7)%	(0.01)	0.49



BALANCE SHEET



€M	SEP-19	DEC-18	Δ	SEP-19 ¹
Investment properties	688.9	623.5	65.4	649.9
Other assets	7.6	2.9	4.7	3.1
Investments (equity method)	61.9	21.5	40.5	1.5
Total LT assets	758.5	647.9	110.6	654.6
Trade receivables	8.4	8.2	0.1	3.8
Cash	85.5	82.2	3.3	81.7
Total current assets	93.9	90.5	3.4	85.5
Held for sale assets	0.8	0.0	0.8	0.8
Total assets	853.2	738.4	114.8	740.8
Debt	332.4	291.3	41.1	292.7
Provisions	0.1	0.2	(0.1)	0.1
Other liabilities	4.6	2.1	2.5	4.6
Trade payables	19.9	12.5	7.4	15.8
Current Financial Debt	0.6	0.0	0.6	0.6
Total liabilities	357.6	306.1	51.5	313.8
Minorities	68.5	13.5	55.0	0.0
NAV	427.1	418.7	8.3	427.1
LTV	35.8%	33.5%	2.3 p.p.	32.5%



CASH FLOW



€M	9M 2019	9M 2018	Δ	FY 2018
Profit (loss) for the period	16.5	22.4	(5.9)	48.3
Non cash items adjustments	(6.4)	(10.5)	4.1	(27.3)
Changes in working capital	(2.1)	0.9	(3.0)	0.6
Net cash flows generated (absorbed) from operating activities	8.0	12.8	(4.7)	21.6
Investment activities				
(Acquisition) / disposal of real estate property	0.2	(23.3)	23.5	18.2
(Acquisition) / disposal of other tangible and intangible assets	(0.1)	(0.0)	(0.1)	(0.1)
(Acquisition) / disposal of financial assets	(4.5)	-	(4.5)	1.4
Acquisition of subsidiaries	(62.9)	-	(62.9)	-
Acquisition of associated companies	(1.8)	(2.2)	0.4	(2.2)
Net cash flows generated (absorbed) from investment activities	(69.2)	(25.5)	(43.7)	17.4
Financing activities				
Shareholders' contributions / (Dividend payment)	(7.2)	(6.5)	(0.7)	(10.1)
Increase / (decrease) in bank borrowings	16.6	26.4	(9.8)	28.1
Other change in financing activities	55.0	(0.4)	55.4	(1.8)
Net cash flows generated (absorbed) from financing activities	64.4	19.5	44.9	16.2
Net (decrease) / increase in cash equivalents and short-term deposits	3.3	6.8	(3.5)	55.2
Cash equivalents and short-term deposits (beginning of the period)	82.2	27.0	55.2	27.0
Cash equivalents and short-term deposits (end of the period)	85.5	33.8	51.7	82.2



PORTFOLIO - **DETAILS**



	Milan Porta Nuova				Milan Other Districts			Non-office assets				
Data as of September 30 th , 2019 ¹	MICROSOFT	GIOIAOTTO	PAVILION	TOCQUE- VILLE	CORSO COMO PLACE	VODAFONE COMPLEX	MONTE ROSA	DERUTA	PHILIPS	DEUTSCHE BANK	TELECOM PORTFOLIO	TOTAL
Location	Milan P. Nuova	Milan P. Nuova	Milan P. Nuova	Milan P. Nuova	Milan P. Nuova	Milan Lorenteggio	Milan CityLife	Milan Lambrate	Milan Bicocca	North & Centre of Italy	North & Centre of Italy	-
Asset class	Office	Office, Hotel	Office	Office	Office, Retail	Office	Office	Office	Office	Bank Branches	Telecom Assets	-
Product type	Core	Core	Core	Core + / Value-add	Value-add	Core	Core	Core	Core	Core	Core	-
Ownership (look-through)	83.0% ³	87.8% ⁴	100.0%	100.0%	35.7%	50.0%	100.0%	100.0%	77.9%	100.0%	13.6%	-
Gross Asset Value (100% of asset)	€97.5m	€81.8m	€70.8m	€59.6m	€135.3m	€213.0m	€60.5m	€49.4m	€60.7m	€69.6m	€57.8m	
Gross Asset Value (look-through ownership)	€80.9m	€71.8m	€70.8m	€59.6m	€48.3m	€106.5m	€60.5m	€49.4m	€47.3m	€69.6m	€7.9m	€672.7m
WALT (years)	4.4	5.1	8.3	2.2	2.1	7.3	3.7	2.3	7.0	7.3	13.4	5.6
EPRA occupancy rate	100%	100%	100%	100%	n.a.	100%	91%	100%	100%	93%	100%	98.1%
Gross initial rent ²	€4.6m	€3.8m	€1.25m	€2.4m	€0.5m	€14.0m	€3.9m	€3.6m	€3.3m	€3.9m	€0.6m	€41.9m
EPRA net initial yield	4.3%	4.2%	1.6%	3.5%	n.a.	6.1%	5.3%	6.7%	4.9%	4.6%	6.3%	4.6%
EPRA topped-up net initial yield	4.3%	4.8%	4.7%	5.2%	n.a.	6.1%	5.3%	6.7%	5.9%	5.2%	6.3%	5.3%

Notes:

Pro forma for acquisition and disposals announced and not yet completed

Considering the Vodafone complex, Microsoft HQ, Philips HQ and Gioiaotto as 100% consolidated and Corso Como Place and Telecom Portfolio on a pro-rata basis

2) 3) Look through stake of 37% as of September 30th, 2019. Acquisition of remaining 46% stake expected to close in Q4 2019

Stake expected to increase from 86.7% (Sep-19) to 87.8% in the context of the closing of the acquisition of the Microsoft headquarters which is expected for Q4 2019



PORTFOLIO - CASH FLOW PROFILE



Strong cash flow profile with limited capex requirements in the next three years

Α	ssets	WALT	Comment	2019	2020 20			
	Pavilion	8.3 years	Long term lease Step up in rent in Q1 2020, linked to inflation afterwards	Cash flow				
	Vodafone	7.3 years	Long term lease, linked to inflation	Cash flow				
	Deutsche Bank	7.3 years	Long term lease, linked to inflation	Cash flow				
Alle	Philips	7.0 years	Long term lease, linked to inflation Step-up in rents in 2019-2021 Not in portfolio (acquisition closing in Q3 2019)		Cash flow			
	Gioiaotto	5.1 years	Long term lease for hotel portion Medium term leases on office portion	Cash flow Potential positive reversion from reletting office leasing contracts Potential upside on NH Hotel lease from 2020 onwards (linked to operations)				
	Microsoft	4.4 years	Medium term lease, linked to inflation	Not in portfolio (acquisition closing in H2 2019)		Cash flow		
	Deruta	2.3 years	Medium term lease, linked to inflation	Cash flow				
	Tocqueville	2.2 years	Medium term lease, linked to inflation	Cash flow				
	Monte Rosa	nte Rosa 3.7 years	Long term lease for Techint portion		Cash flow (Techint			
			Short term leases on PwC portion	Cash flow	(PwC)	Capex New tenant		
	Corso Como Place	2.1 years	Under refurbishment Development portion 95% pre-let Remaining portion 85% let	Capex 2019-2020 (€22.2m COIMA RES'		Revenues		

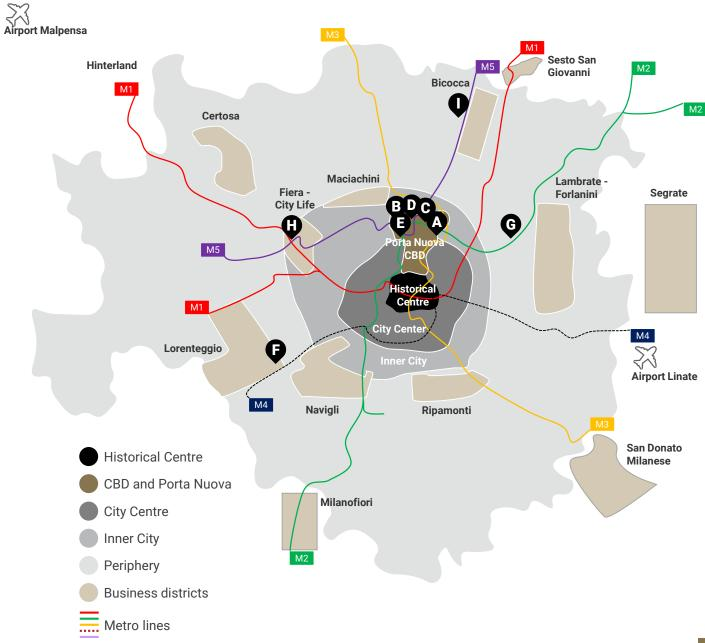
COIMA RES - MILAN OFFICE ASSETS









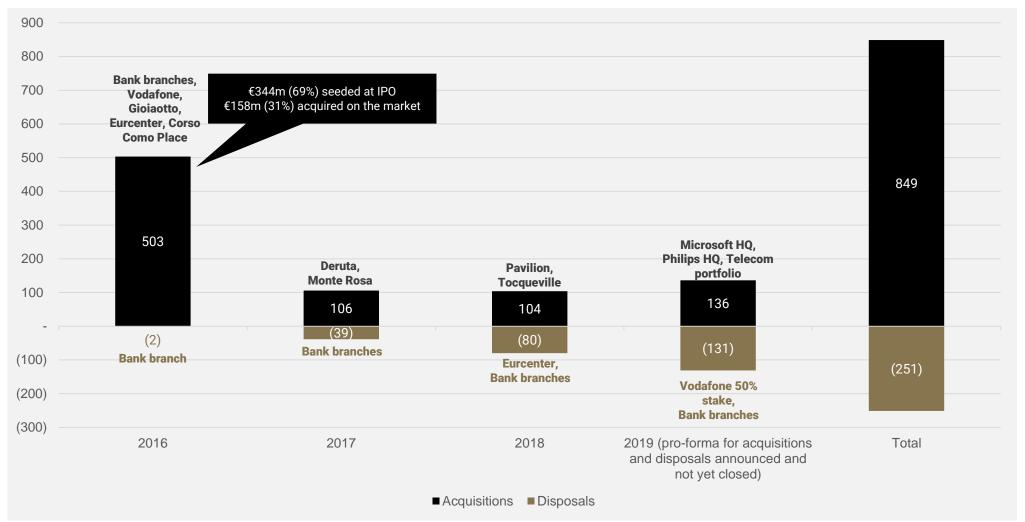


PORTFOLIO ROTATION - UPDATE



Rotated 28% of the acquired portfolio since IPO Sold assets at a blended premium of 5.0% to acquisition price (or at a 7.6% premium considering only office assets)

■ OVERVIEW OF PORTFOLIO ROTATION SINCE IPO (€m)





MICROSOFT



A sizeable and iconic newly-built property let to a blue chip tenant in the fast growing Milan Porta Nuova district

KEY DATA

Ownership (look through) 83% ■ Construction Year 2016 ■ Last Refurbishment Year

n.a.

Acquisition Year by COIMA RES 2019 (expected for Q4 2019)

Office Asset Type

Microsoft ■ Tenant

Surface 9,374 sqm (NRA)

Acquisition Price €97.5m (100% of asset)

Gross Initial Rent €4.6m (100% of asset)

■ EPRA Net Initial Yield 4.3%


■ EPRA Topped-up Net Initial Yield 4.3%

■ WALT 4.4 years

100% ■ EPRA Occupancy Rate

■ Certification LEED Gold

■ Architect Herzog & de Meuron







GIOAOTTO



A LEED certified property in Milan Porta Nuova with rental growth potential

KEY DATA

■ Ownership (look through) 88%

■ Construction Year 1970s

■ Last Refurbishment Year 2014

■ Acquisition Year by COIMA RES 2016

■ Asset Type Hotel / Office

NH Hotel / Angelini / QBE / etc ■ Tenants

Surface 14,545 sqm

■ Fair Value €81.8m (100% of asset)

■ Gross Initial Rent €3.8m (100% of asset)

■ EPRA Net Initial Yield 4.2%

■ EPRA Topped-up Net Initial Yield 4.8%

■ WALT 5.1 years

■ EPRA Occupancy Rate 100%

■ Certification LEED Platinum

■ Architect Park Associati













PAVILION



A unique property in Milan Porta Nuova leased to a blue chip tenant

KEY DATA

Ownership 100%

■ Construction Year 2014

■ Refurbishment Year n.a.

■ Acquisition Year by COIMA RES 2018

Office Asset Type

■ Tenant IBM

Surface 3,576 sqm

■ Fair Value €70.8m

€1.25m ■ Gross Initial Rent

■ EPRA Net Initial Yield 1.6%

■ EPRA Topped-up Net Initial Yield 4.7%

■ WALT 8.3 years

■ EPRA Occupancy Rate 100%

Certification LEED Gold

■ Architect Michele De Lucchi











PAVILION / IBM - VALUE CREATION IN LEASING



Achieved > 200 bps additional yield vs underwriting plan and brought forward cash flow by 3 years

LEASING TO SINGLE BLUE CHIP TENANT (IBM)

NO MATERIAL CAPEX FOR **COIMA RES**

CASH FLOW FROM YEAR 1

LEASING AT NET YIELD ON **ACQUISITION PRICE OF 7.2%**

■ Signed preliminary purchase agreement with UniCredit in May 2018 for €46.3m

- Signed a 9 + 6 years lease agreement with IBM in August 2018 for 100% of the complex
 - effective from 01 2019
 - initial gross rent of €1.25m increasing to €3.5m after the first 12 months
- No material capex for COIMA RES to host IBM in the Pavilion
- Acquisition closed in Nov-18
- Revaluation of €24m booked in Q4 2018 (+52% on acquisition price)

Underwriting business plan at acquisition

Acquisition	Сарех	Capex / Free Rent	Free Rent	Full Rent	
2018	2019	2020	2021	2022	
Cash flow for COIMA RES	negative	negative	zero	positive	

IBM leasing

Acquisition	Incentivised Rent	Full Rent	Full Rent	Full Rent	
2018	2019	2020	2021	2022	
Cash flow for COIMA RES	positive	positive	positive	positive	


TOCQUEVILLE



An under-rented and strategically located property in Milan Porta Nuova with growth potential upon refurbishment

KEY DATA

	Ownership	100%
	Construction Year	1969
	Last Refurbishment Year	2003
	Acquisition Year by COIMA RES	2018
	Asset Type	Office
	Tenant	Sisal
	Surface	10,922 sqm
	Fair Value	€59.6m
	Gross Initial Rent	€2.4m
	EPRA Net Initial Yield	3.5%
	EPRA Topped-up Net Initial Yield	5.2%
	WALT	2.2 years
	EPRA Occupancy Rate	100%
-	Certification	n.a.
	Architect	n.a.



VODAFONE COMPLEX



A LEED certified property in the Milan Lorenteggio district serving as Italian HQ for Vodafone

KEY DATA

Ownership 50%

■ Construction Year 2012

■ Refurbishment Year n.a.

■ Acquisition Year by COIMA RES 2016

Office ■ Asset Type

Vodafone ■ Tenant

Surface 46,323 sqm

■ Fair Value €213.0m (100% of asset)

■ Gross Initial Rent €14.0m (100% of asset)

■ EPRA Net Initial Yield 6.1%

■ EPRA Topped-up Net Initial Yield 6.1%

■ WALT 7.3 years

■ EPRA Occupancy Rate 100%

■ Certification LEED Silver

■ Architect Gantes & Marini









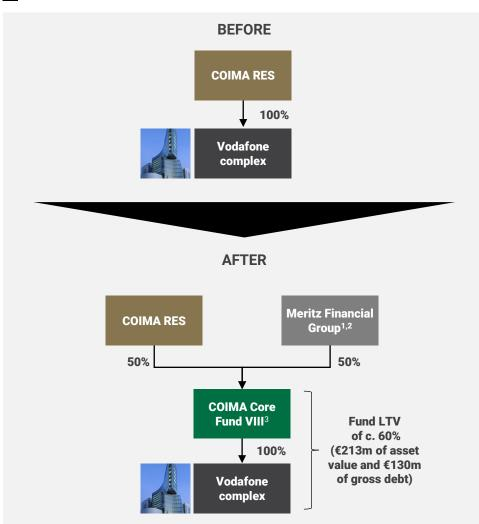


VODAFONE - TRANSACTION OVERVIEW



A strategic transaction delivering diversification to COIMA RES' portfolio and increased firepower

TRANSACTION OVERVIEW



TRANSACTION DETAILS

- On June 27th, 2019, Meritz Financial Group acquired (through a Korean trust) a 50% stake in the Vodafone complex from COIMA RES
- The transaction values the complex at €213m
 - 4% premium to acquisition price (2% to appraisal as of Dec-18)
 - 13% levered IRR (8% unlevered IRR) for COIMA RES
 - EPRA Net Initial Yield of 6.1%
- Transaction steps:
 - Reimbursement by COIMA RES of €130m of financing and the signing by COIMA RES of a new 5-years financing for a corresponding amount at comparable economic conditions
 - The contribution of the Vodafone complex and the new financing to a newly set up fund named COIMA Core Fund VIII in exchange for 100% of the funds units
 - Sale of 50% of the fund's units to the Korean investor for €44m.

Diversification benefits

- Reduction of Vodafone complex from 31% to 19% of GAV⁴
- Reduction of Vodafone gross rents from 37% to 23% of total⁴
- COIMA RES to consolidate the Vodafone complex
 - COIMA RES strong governance and controls major decisions
 - Korean investor acts as financial partner

Note:

1) Stake in COIMA Core Fund VII held through a Korean trust

2)

Meritz Financial Group is a South Korean financial holding company with a market cap of €1.6bn and consolidated assets of €40bn COIMA Core Fund VIII managed by COIMA SGR without additional costs for COIMA RES Considering Vodafone on a pro-rata basis (as of June 2019)

MONTE ROSA



An under-rented office building in the Milan City Life-Lotto district well connected with public transport

KEY DATA

Ownership 100%

■ Construction Year 1942 / 1956 / 1961

■ Last Refurbishment Year 1997

■ Acquisition Year by COIMA RES 2017

Office ■ Asset Type

Techint / PwC ■ Tenant

Surface 19,539 sqm

■ Fair Value €60.5m

■ Gross Initial Rent €3.9m

■ EPRA Net Initial Yield 5.3%

■ EPRA Topped-up Net Initial Yield 5.3%

■ WALT 3.7 years

■ EPRA Occupancy Rate 91%

■ Certification n.a.

■ Architect n.a.









DERUTA



A modern office building in the Milan Lambrate district well connected with public transportation

KEY DATA

Ownership 100% ■ Construction Year 2007

■ Refurbishment Year n.a.

■ Acquisition Year by COIMA RES 2017

Office ■ Asset Type

BNL (BNP Paribas) ■ Tenant

■ Surface 27,571 sqm

■ Fair Value €49.4m

€3.6m ■ Gross Initial Rent

■ EPRA Net Initial Yield 6.7%

■ EPRA Topped-up Net Initial Yield 6.7%

■ WALT 2.3 years

■ EPRA Occupancy Rate 100%

■ Certification n.a.

■ Architect n.a.











PHILIPS



A high quality refurbished property in the consolidated and highly liquid district of Milan Bicocca

KEY DATA

Ownership (look through) 78%

■ Construction Year 1980's

■ Last Refurbishment Year 2017

■ Acquisition Year by COIMA RES 2019 (September 30th, 2019)

Office ■ Asset Type

■ Main Tenant Philips (54% of NRA)

17,468 sqm (NRA) Surface

Acquisition Price €60.7m (100% of asset)

■ Gross Initial Rent €3.3m (100% of asset)

■ EPRA Net Initial Yield 4.9%


■ EPRA Topped-up Net Initial Yield 5.9%

■ WALT 7.0 years

■ EPRA Occupancy Rate 100%

■ Certification LEED Platinum

■ Architect Alessandro Scandurra











CORSO COMO PLACE - VALUE CREATION IN RETROFIT



A "next generation" project in the heart of Porta Nuova

■ Value-add project in the heart of Milan Porta Nuova

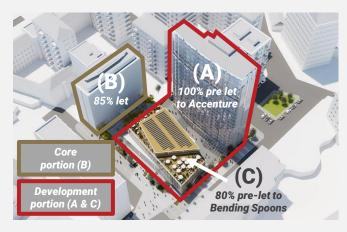
Joint venture¹ between COIMA RES and COIMA Opportunity Fund II

■ Cutting edge sustainable and innovative technologies

- Award winning firm PLP Architecture leading the project
- Smart Building: > 5,000 monitoring sensors, cloud based analytics
- Approx. 65% of energy use from renewable sources (NZEB)
- Targeting LEED Gold, WELL Gold and Cradle to Cradle certifications

■ Place-making

- Creation of a new public space (c. 2,500 sgm)
- ~ €1m to be invested in improving c. 6,000 sgm of public area
- Seamless integration of streets connecting to Corso Como & Porta Nuova



- **Building A** (high-rise office tower, 16,000 sqm GBA)
 - existing building, hard refurbishment
 - 100% pre-let to Accenture
- Building B (low-rise office tower, 6,200 sgm GBA)
 - existing building, extraordinary maintenance works only
 - currently 85% leased
- **Building C** (new office / retail low-rise, 4,800 sqm GBA)
 - new building (partially replacing underground parking)
 - demolish and rebuild existing underground parking
 - develop new office with ground floor retail
 - 80% pre-let to Bending Spoons







Cradle to Cradle





WELL Gold

LEED

Gold

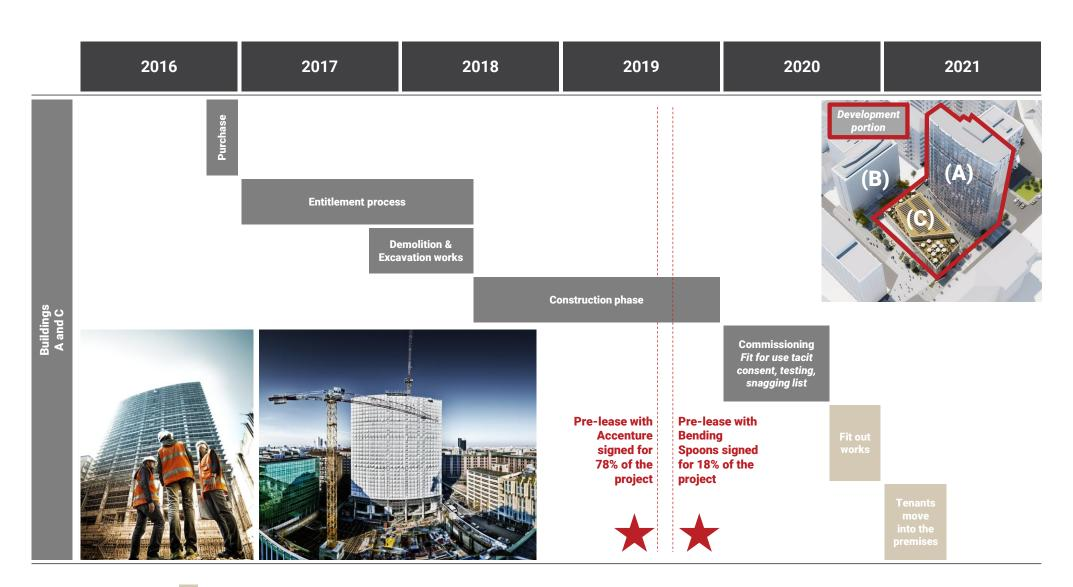


Near Zero Energy Building

CORSO COMO PLACE - TIMELINE



The project is well on track for delivery in 2020, with 95% of the project already pre-let 12 months ahead of delivery

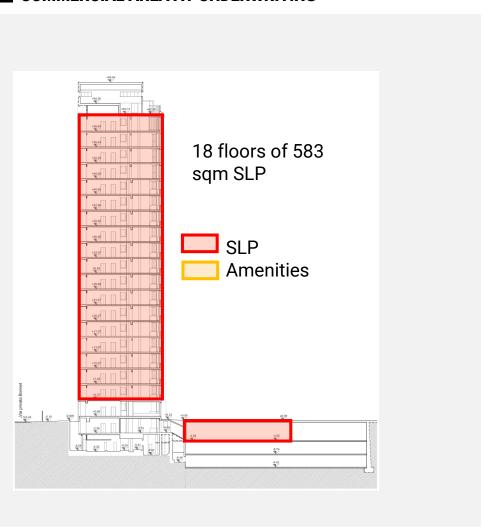


CORSO COMO PLACE - ADDITIONAL SURFACES

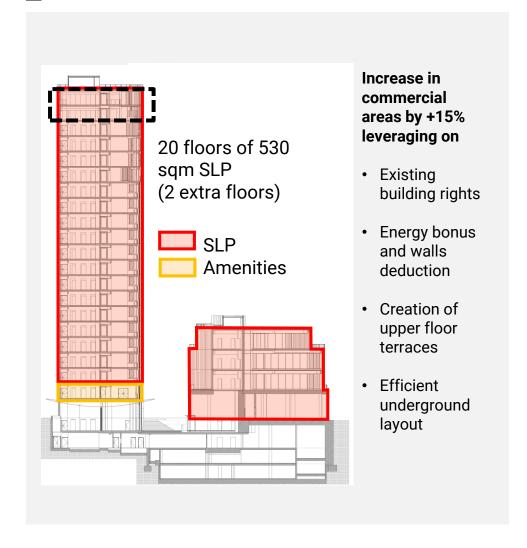


COIMA technical expertise and experience enabled the creation of 15% additional commercial surfaces

COMMERCIAL AREA AT UNDERWRITING



CURRENT COMMERCIAL AREA



CORSO COMO PLACE - "NEXT GENERATION" PRODUCT



The Corso Como Place project matches all the features of "next generation" office products



LEED Certification (green building rating system) **Open Space & Meeting** Rooms

(to enhance collaboration and group activities / meetings)





WFLL Certification (well-being of tenants / people)

NEXT GENERATION OFFICE PRODUCT



(to cater for new generations of workers, «millennials»)



Cradle to Cradle (circular economy and sustainability in building materials lifecycle)

Technological Content (Internet of Things, sensors, big data management, in order to optimise property and facility

management)

Urban / Central Location (to attract and retain young talents)

Sustainability

Technology

Work Culture

COIMARES

CORSO COMO PLACE - ACCOUNTING TREATMENT



- COIMA RES accounts its 35.7% stake in the Corso Como Place project in its balance sheet as "Investments accounted according to the equity method" but also provides figures on a "lookthrough" basis (i.e. proportional consolidation) for illustrative purposes
- Rents received on the Corso Como Place project (by the current tenants) flow through COIMA RES P&L in the "Income from investment" line, net of the operational costs of the asset (i.e. the operating expenses of the asset and fund costs)
- Capex and other project costs (including financing expenses) spent for the Corso Como Place project flow through COIMA RES cash flow and are capitalised increasing the "Investments accounted according to the equity method" line, they do not have an impact on COIMA RES P&L
- Changes in fair value in the Corso Como Place project (i.e. revaluations) are reflected in the P&L of COIMA RES through the "Income from investment" line and would affect the balance sheet in the "Investments accounted according to the equity method" line



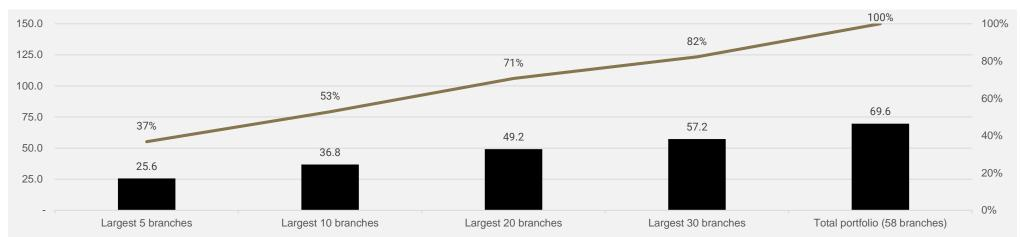
BANK BRANCHES - RESIDUAL EXPOSURE



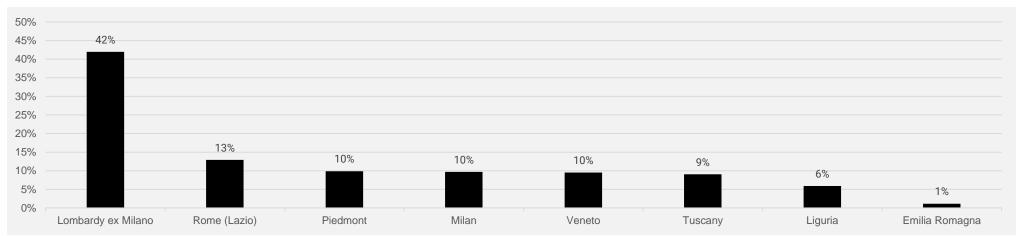
Out of the 58 branches, the largest 10 (30) make 53% (82%) of the overall portfolio value

Approx. 52% of bank branches value is in Lombardy

BOOK VALUE DISTRIBUTION BY BRANCH (€M)

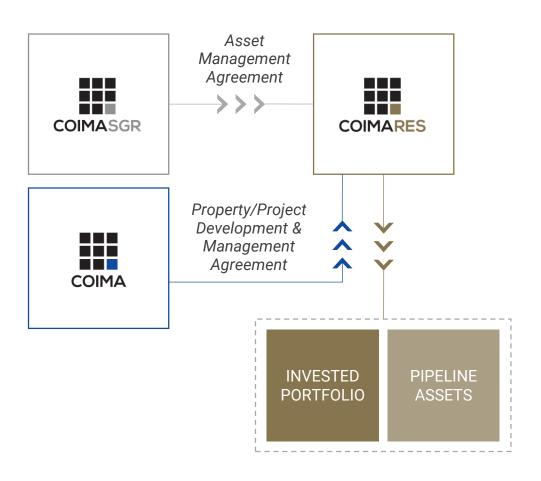


BOOK VALUE DISTRIBUTION BY REGION (%)



COIMA RES - STRUCTURE OVERVIEW





COIMA SGR COMPENSATION

BASE FEE

- COIMA SGR's compensation is COIMA SGR's (40%) and key based on NAV with a scale down mechanism:
 - 110 bps (of NAV ≤ €1.0bn)
 - 85 bps (of NAV €1.0-1.5bn)
 - 55 bps (of NAV ≥ €1.5bn)

PROMOTE

- managers' (60%) compensation is based on Total Return¹:
 - 10% above 8% Total Return¹
 - 20% over 10% Total Return¹
- subject to High Watermark

COIMA SRL COMPENSATION

- COIMA Srl's compensation is based on international benchmark for comparable services
 - 1.0% of annual gross rents for mono-tenant buildings
 - 1.3% of annual gross rents for buildings with 2-4 tenants
 - 1.5% of annual gross rents for buildings with 5 tenants or more

COIMA RES - BEST IN CLASS GOVERNANCE



Chairman (non executive)

Massimo Capuano

former CEO Italian Stock Exchange former deputy CEO London Stock Exchange

Manfredi Catella

Founder and CEO COIMA

Feras Abdulaziz Al Naama

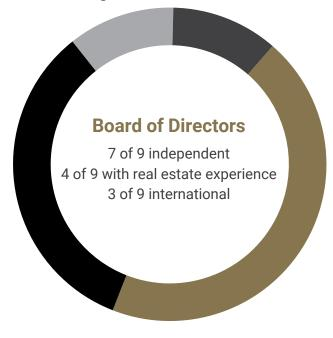
Oatar Holding

Olivier Elamine

Founder and CEO alstria office

Luciano Gabriel

Chairman (and former CEO & CFO) **PSP Swiss Properties**



Ariela Caglio

Professor Bocconi University

Agostino Ardissone

Former Director Bank of Italy

Alessandra Stabilini

Lawyer NCTM

Antonella Centra

General Counsel Gucci

Independent

(Italian and with strong corporate finance, regulatory and legal expertise)

Investment Committee

Manfredi Catella (Chairman) Gabriele Bonfiglioli Matteo Ravà Feras Abdulaziz Al Naama Luciano Gabriel Michael Vauclair

Remuneration Committee

Alessandra Stabilini (Chairman) Massimo Capuano Olivier Elamine

Risk, Control & Related Parties Committee

Agostino Ardissone (Chairman) Luciano Gabriel Alessandra Stabilini



Independent

(international and

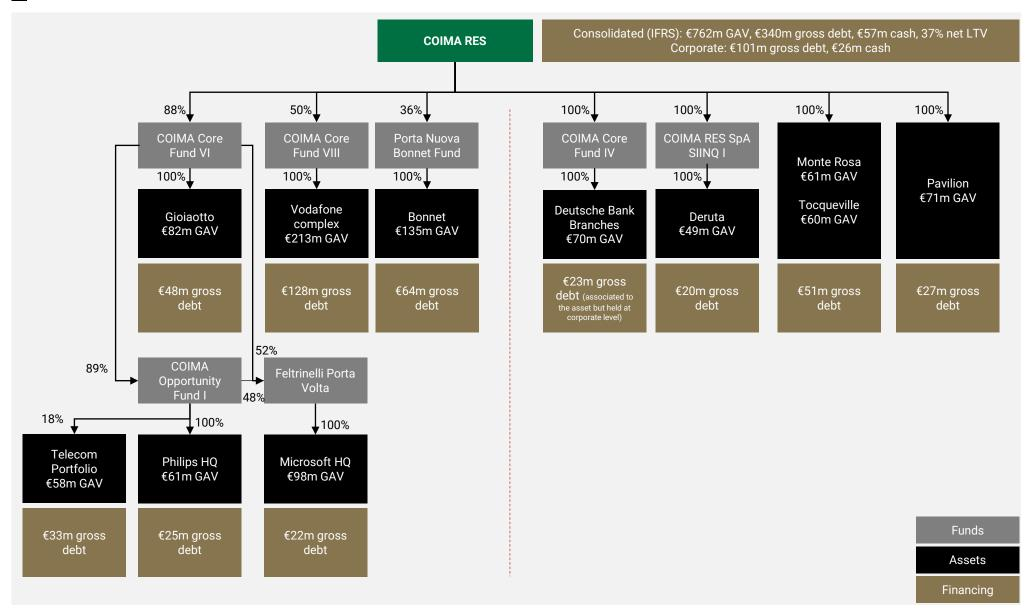
with strong real

estate expertise)

CORPORATE STRUCTURE - OVERVIEW



OVERVIEW OF CORPORATE AND FINANCING STRUCTURE¹



TRANSPARENCY, SUSTAINABILITY, INNNOVATION



Commitment to be best in class in terms of transparency, reporting, sustainability and innovation

EPRA GOLD AWARDS IN REPORTING

■ COIMA RES received the "Gold Award" from the European Public Real Estate Association (EPRA) for its 2016, 2017 and 2018 Annual Report and Sustainability Report

Financial Reporting





2016

BPR



2017

BPR



2018

BPR

THINK TANK ON SUSTAINABILITY AND INNOVATION

■ COIMA RES part of a European Think Tank focused on sustainability and innovation with six other REITs

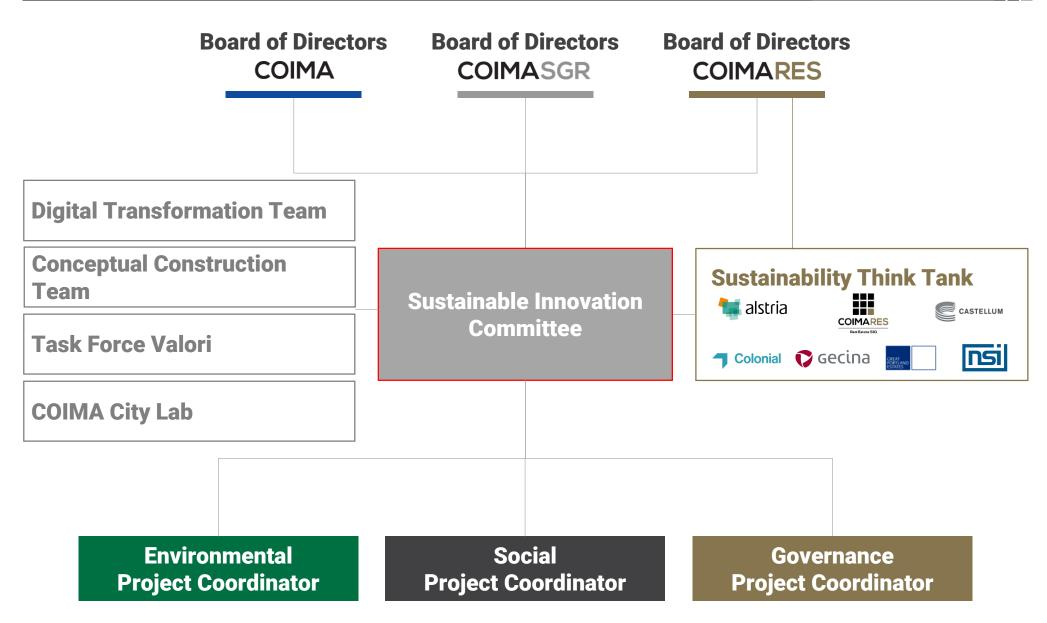


INCLUDED IN GPR IPCM SUSTAINABILITY INDEX

- COIMA RES was included in GPR IPCM LFSS Sustainable GRES Index since March 19th, 2018
- COIMA RES attained a particularly high score of 7.8 out of 10 in the Sustainability and ESG model which considers various factors including strategy, energy efficiency, management of climate change, water efficiency and the recognition of the strong commercial potential of proactively addressing environmental aspects
- COIMA RES is currently a top 25 company out of the 150 companies included in the GPR IPCM Sustainability Index

IN HOUSE EXPERTISE ON ESG & INNOVATION





DISCLAIMER



This presentation is not, and nothing in it should be construed as, an offer, invitation or recommendation in respect of any of the COIMA RES SpA SIIQ (the "Company") securities, or an offer, invitation or recommendation to sell, or a solicitation of an offer to buy, any of the Company's securities in any jurisdiction. Neither this presentation nor anything in it shall form the basis of any contract or commitment. This presentation is not intended to be relied upon as advice to shareholders, investors or potential investors and does not take into account the investment objectives, financial situation or needs of any investor. All investors should consider such factors in consultation with a professional advisor of their choosing when deciding if an investment is appropriate. The Company has prepared this presentation based on information available to it, including information derived from public sources that have not been independently verified. No representation or warranty, express or implied, is provided in relation to the fairness, accuracy, correctness, completeness or reliability of the information, opinions or conclusions expressed herein.

The financial information included in this presentation is unaudited.

All forward-looking statements attributable to the Company or persons acting on its behalf apply only as of the date of this document, and are expressly qualified in their entirety by the cautionary statements included elsewhere in this document. The financial projections are preliminary and subject to change; the Company undertakes no obligation to update or revise these forward-looking statements to reflect events or circumstances that arise after the date made or to reflect the occurrence of unanticipated events. Inevitably, some assumptions will not materialize, and unanticipated events and circumstances may affect the ultimate financial results. Projections are inherently subject to substantial and numerous uncertainties and to a wide variety of significant business, economic and competitive risks, and the assumptions underlying the projections may be inaccurate in any material respect. Therefore, the actual results achieved may vary significantly from the forecasts, and the variations may be material.

COIMA RES SpA SIIQ

Piazza Gae Aulenti, 12 20154 - Milano

Investor Relations – contact details alberto.goretti@coimares.com | ir@coimares.com



www.coimares.com