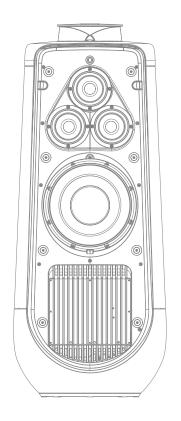

High-end active loudspeaker with Acoustic Lens and extraordinary performance.



From the magical moment the Acoustic Lens majestically ascents, discreetly opening up to face the audience, you know the stage is set for an extraordinary performance.

Beolab 50 is our high-end active loudspeaker blending radical audio technology, elegant aesthetics and meticulous craftsmanship. Tailored and truly ear-catching performance for all the ways you enjoy sound in the home: Sweet spot music listening, unforgettable house parties and cinematic experiences par excellence.





BANG & OLUFSEN

SPECIFICATIONS

BASIC:

TECHNICAL:


CONNECTIVITY:

MATERIAL AND COLOUR:

FEATURES.

Dimensions: 28.5 x 103.6 cm W x H Placement options: Floor Power amplifiers: 1 x Bang & Olufsen ICEpower 300 watts (tweeter) 3 x Bang & Olufsen ICEpower 300 watts (midranges) 3 x Bang & Olufsen ICEpower 300 watts (woofers) Digital signal processor: 1 x Analog Devices ADSP-21489 - 400 MHz 192 kHz fixed sampling rate Remote control: · Beoremote One · Bang & Olufsen App Wireless input Primary and Secondary speaker: Wireless Power Link (24 bit / 48 kHz) • WiSA (24 bit / 96 kHz) Digital Input Primary speaker: USB Audio (24 bit / 192 kHz) S/P-DIF (24 bit / 192 kHz) · Optical (24 bit / 96 kHz)

Shell:



Weight: 61 kg

Designer:

Noto GmbH

Speaker drivers:

- · 1 x 3/4" tweeter double motion Acoustic Lens Technology
- · 3 x 4" midrange
- · 3 x 10" woofers

Effective frequency range:

15 - 43.000 Hz

Digital input Primary and

Secondary speaker: Digital Power Link (24 bit / 192 kHz)

Analogue Input Primary speaker:

- · Power Link
- RCA

Front cover:

Fabric	Black
Aluminium	Natural
Side panel:	
Fabric	Black
Wood	🌗 Oak
	æ

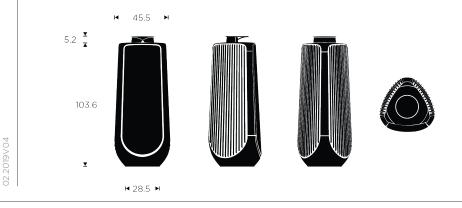
Smoked oak

Acoustic Lens Technology with directional sound beam control

On the top you find the motorised acoustic lens, which appears when the loudspeaker is switched on. The side 'cheeks' adjusts to wide or narrow, when you apply the unique beamwidth control, which decides whether you are having a sweet spot listening experience (narrow beamwidth) or are going for a wider sound dispersion aiming at multiple listening positions in front of the speaker (wide beamwidth).

Active Room Compensation

Creates a set of custom filters that compensate for the acoustical behaviour of your room in your favourite listening areas, based on a simple set of measurements using an external microphone, when setting up the speakers. The result is superior performance, tailored to not only to your lifestyle but your home environment, making the Beolab 50 a perfect fit.



BANG & OLUFSEN