

## **COIMARES**







# **Q1 2021 RESULTS**

May 7<sup>th</sup>, 2021













REAL ESTATE SIIQ



# **Key Highlights** *Manfredi Catella, CEO*

Financial Results Fulvio Di Gilio, CFO

Portfolio & Asset Management Matteo Ravà, Head of Asset Management

Market Outlook Gabriele Bonfiglioli, Head of Investments

Closing Remarks *Manfredi Catella, CEO* 

**Appendix** 





















## COIMA RES - REVIEW OF Q1 2021



### A consistent operational & portfolio performance leading to solid financial results

#### OPERATIONAL & PORTFOLIO PERFORMANCE

- Collected 99.1% of Q1 2020 rent due¹ (98.7% at same date in 2020)
- Corso Como Place development project completed
  - Completion in Q4 2020, according to schedule
  - Delivery to Accenture and Bending Spoons in Jan-21
  - Capital value growth of 12.4% in 2020
  - Further potential valuation upside
- Relet c. 400 sqm of retail portion of Microsoft HQ in Porta Nuova
  - New 9-years lease signed with design company
  - Space previously let by Microsoft as showroom
  - Terms broadly aligned with previous one (€0.3m rent, €700/sqm)
- Redevelopment of Monte Rosa following planned PwC relocation
  - Release in line with expectation at the time of acquisition
  - Refurbishment of c. 60% of Monte Rosa sgm now possible
  - Meaningful potential upside achievable in terms of rent / sqm

#### FINANCIAL RESULTS

- Gross rent at €10.7m in Q1 2021
  - -3.0% vs Q1 2020 (61% due to PwC and 17% to disposals)
  - Like for like rental growth at -2.5%
  - Excluding Monte Rosa, office like for like rental growth at -0.1%
- Net operating profit (EPRA Earnings) at €4.1m in Q1 2021
  - Substantially in line vs Q1 2020 level of €4.2m
- Net profit at €4.0m in Q1 2021
  - +20.4% vs Q1 2020 level of €3.3m
- EPRA NTA per share at €12.53 as of Mar-21
  - EPRA NTA growth of 0.9% in Q1 2021
- Sustainable capital structure with ample liquidity
  - Net LTV at 37.0% on a consolidated basis (34.2% pro-quota)
  - €58.5m of cash on balance sheet (consolidated)
- Paid 2020 dividend of €0.30 per share
  - In line with 2019 and 2018 level

1)

## **COIMA RES - NEXT 5 YEARS EXPECTED EVOLUTION**





### Planning to futher streamline and upgrade the portfolio through disposals and refurbishments

LAST 5 YEARS (2016-2020)

- €360m of equity raised in IPO
- €851m of acquisitions¹ completed, €259m of disposals¹ performed
- €25m of capex¹ spent, mainly related to Corso Como Place project
  - Approx. 6-10% of portfolio under refurbishment in last 5 years (Corso Como Place project)
- Delivered +34% total return<sup>2</sup> since IPO (or +6.8% on an annual basis)

TODAY (Q1 2021)

- €689m portfolio: 91% in Milan, 53% in Porta Nuova, 87% offices, 66% LEED certified
- Current portfolio is predominantly Core

HIGH QUALITY PORTFOLIO

**STREAMLINE** 

AND

**UPGRADE** 

**BUILD-UP** 

AND

STRFAMI INF

NEXT 5 YEARS (2021-2025)

- Stay focussed on the office asset class
- Further concentrate portfolio in more central / resilient / prime areas of Milan
- Active portfolio rotation through disposals of mature / non-core / non-strategic assets
- Refurbishment of selected asset in portfolio (up to approx. 24% of the current portfolio)
- Corso Como Place stabilisation phase and potential investment in Gioia 22 to support cash flow

LIKELY LANDING POINT IN 2025

- Likely portfolio in 2025
  - 100% in Milan (> 60% in Porta Nuova)
  - $\sim 100\%$  offices
  - > 80% LEED certified

PRIME PORTFOLIO

Notes:

1)

COIMARES



Key Highlights *Manfredi Catella, CEO* 

## Financial Results Fulvio Di Gilio, CFO

Portfolio & Asset Management Matteo Ravà, Head of Asset Management

Market Outlook Gabriele Bonfiglioli, Head of Investments

Closing Remarks *Manfredi Catella, CEO* 

**Appendix** 





















# Q1 2021 - FINANCIAL HIGHLIGHTS



## **Confirmed EPRA Earnings per share guidance for 2021 at €0.40 (at constant portfolio perimeter)**

BALANCE SHEET	MAR-21	DEC-20	Δ%	Δ
Investment Properties	€758.8m	€758.1m	0.1%	€0.7m
EPRA Net Tangible Assets	€452.3m	€448.3m	0.9%	€4.0m
EPRA Net Tangible Assets per share	€12.53	€12.42	0.9%	€0.11
Net LTV (consolidated)	37.0%	38.3%	n.m.	(1.3) p.p.

INCOME STATEMENT	Q1 2021	Q1 2020	Δ%	Δ
Gross Rents	€10.7m	€11.1m	(3.0)%	€(0.4)m
NOI Margin	89.8%	90.1%	n.m.	(30) bps
EBITDA	€7.3m	€7.6m	(3.2)%	€(0.3)m
Net Profit	€4.0m	€3.3m	20.4%	€0.7m
EPRA Earnings per share	€0.11	€0.12	(2.5)%	€(0.01)
Recurring FFO per share	€0.15	€0.17	(7.5)%	€(0.02)
EPRA Cost Ratio (incl. direct vacancy costs)	33.7%	30.7%	n.m.	3.0 p.p.
EPRA Cost Ratio (excl. direct vacancy costs)	31.7%	29.8%	n.m.	1.9 p.p.
All in cost of debt (blended)	2.06%	2.01%	n.m.	5 bps
ICR	3.8x	3.7x	n.m.	0.1x

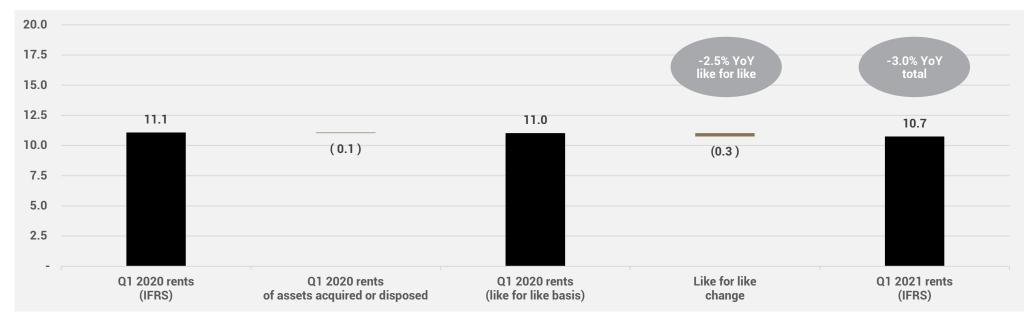




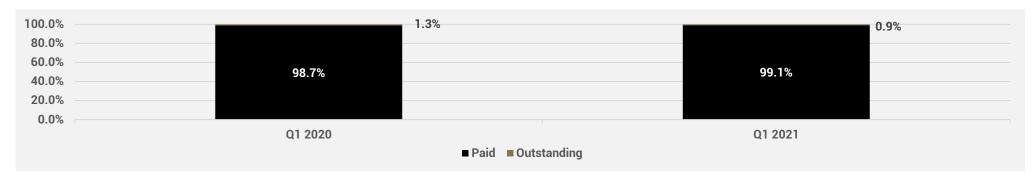


### Like for like rents -2.5% in Q1 2021, collected 98.5% of Q1 2021 rents

### GROSS RENTS BRIDGE (€m, IFRS consolidation perimeter)



#### **RENTS COLLECTION UPDATE** (April 30<sup>th</sup>, 2021, IFRS consolidation perimeter)



Excluding the Monte Rosa property, the like for like rental growth would have been -0.7% for Q1 2021 Note:

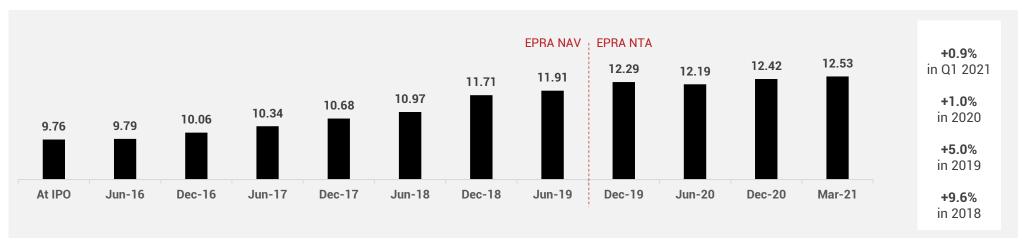


## **EPRA NAV - EVOLUTION**




### **EPRA Net Tangible Assets per share increased by 0.9% in Q1 2021**

### **EPRA NET TANGIBLE ASSETS PER SHARE EVOLUTION (€)**



### **EPRA NET TANGIBLE ASSETS BRIDGE IN Q1 2021 (€m)**



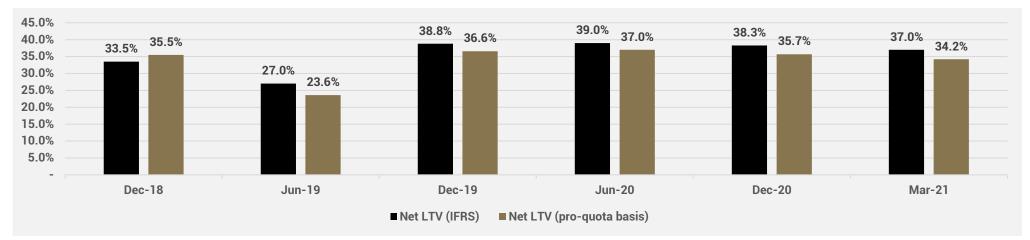
## LTV AND DEBT STRUCTURE - EVOLUTION



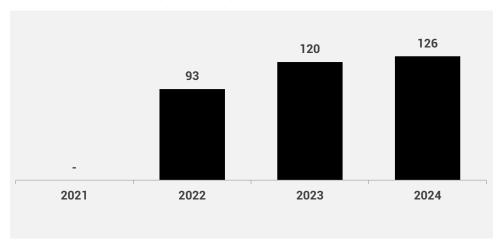


Average maturity of 2.3 years, "all in" cost of ~ 2.1%, c. 80% hedged

### **NET LTV PROGRESSION (%)**



### **DEBT MATURITY** (€m, Mar-21)



### **COVENANTS OVERVIEW** (Mar-21)

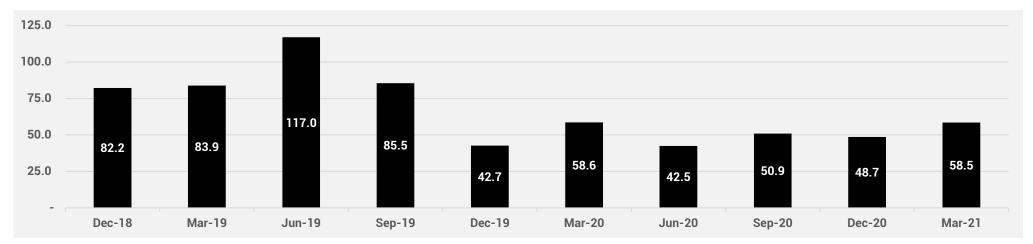
Debt secured by assets	Maturity	Gross Debt	Gross LTV	Covenant LTV
Gioiaotto	2022	€48m	59%	< 65%
Sarca	2022	€25m	40%	< 55%
Deruta	2022	€20m	45%	< 55%
M. Rosa, Tocqueville, Branches	2023	€71m	38%	< 60%
Pavilion	2023	€27m	37%	< 65%
Microsoft	2023	€22m	22%	< 60%
Vodafone	2024	€126m	61%	< 65%

## LIQUIDITY PROFILE - EVOLUTION

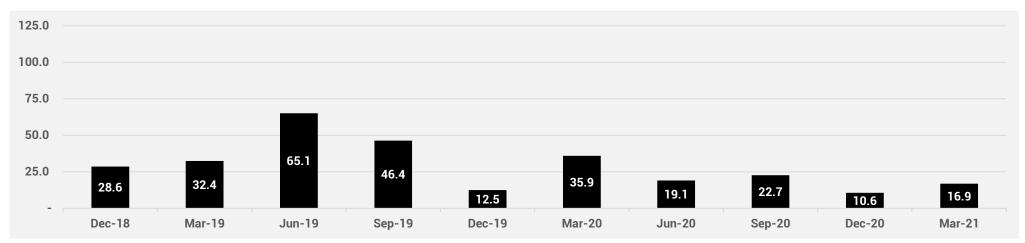


### Ample on balance sheet liquidity position, both on a consolidated and holding level basis

### **CASH ON BALANCE SHEET, CONSOLIDATED** (€m)



### **CASH ON BALANCE SHEET, HOLDING LEVEL (€m)**





Key Highlights *Manfredi Catella, CEO* 

Financial Results Fulvio Di Gilio, CFO

## Portfolio & Asset Management Matteo Ravà, Head of Asset Management

Market Outlook Gabriele Bonfiglioli, Head of Investments

Closing Remarks *Manfredi Catella, CEO* 

**Appendix** 





















## PORTFOLIO - BREAKDOWN



### A quality portfolio focused on Milan offices with a high sustainability profile

**€689 MILLION PORTFOLIO** (ON A PRO-QUOTA BASIS)

87% OFFICES

91% MILAN

**53% PORTA NUOVA** 

66% LEED CERTIFIED

4.1 YEARS WALT

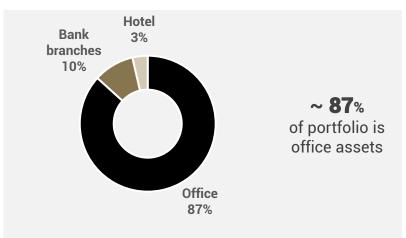
4.9% EPRA NET INITIAL **YIELD** 

5.0% EPRA TOPPED-UP **NET INITIAL YIELD** 

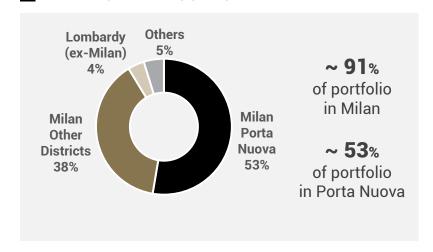
**9% EPRA VACANCY RATE** 

**OFFICE PORTFOLIO ON AVERAGE LESS THAN 500 METERS FROM METRO / TRAIN STATIONS** 

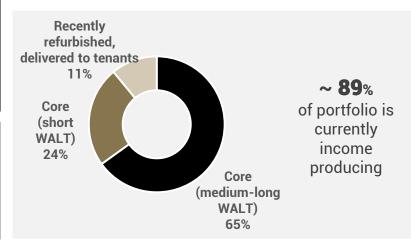
### BREAKDOWN BY END USE



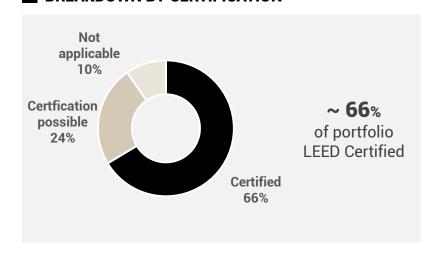
#### **BREAKDOWN BY LOCATION**



### BREAKDOWN BY PROFILE



#### BREAKDOWN BY CERTIFICATION



#### Note:

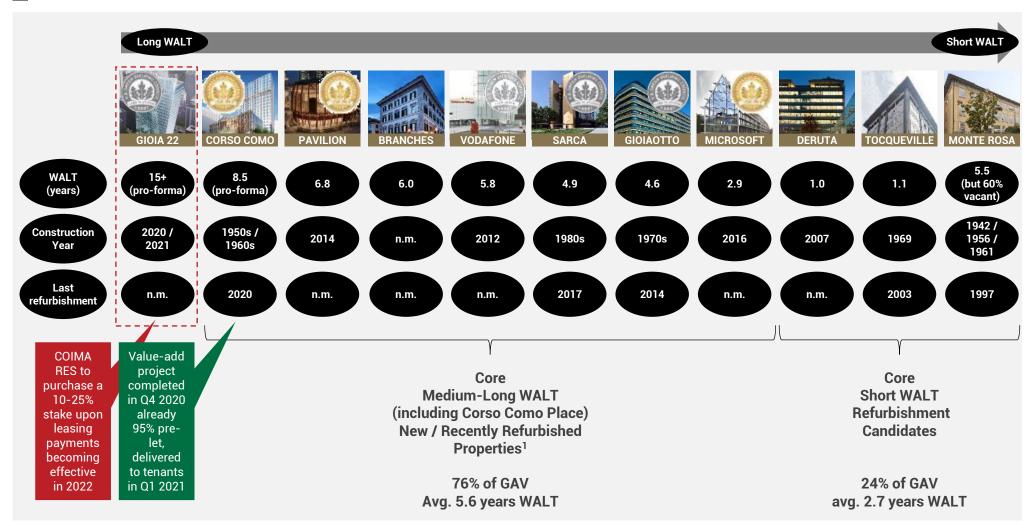
- Breakdown of Gross Asset Value on a pro-quota basis 1)
- 2) Asset for which a certification is not applicable are bank branches
- 3) Pavilion considered as office asset

## PORTFOLIO - ASSET BY ASSET OVERVIEW



Mostly Core profile, Corso Como Place completed in Q4 2020, next development sites to be activated in 2021-2022

#### **OVERVIEW**



Note:

Not considering bank branches 1)



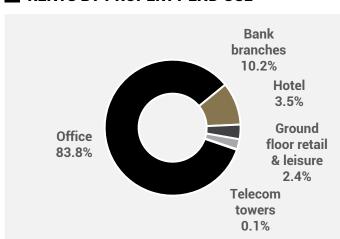
## TENANT BASE - **OVERVIEW**



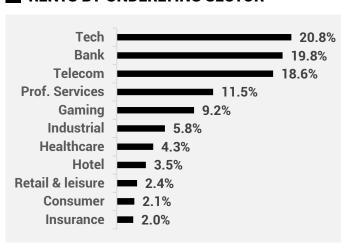


### A blue-chip and diversified tenant base mostly made by multinational corporations

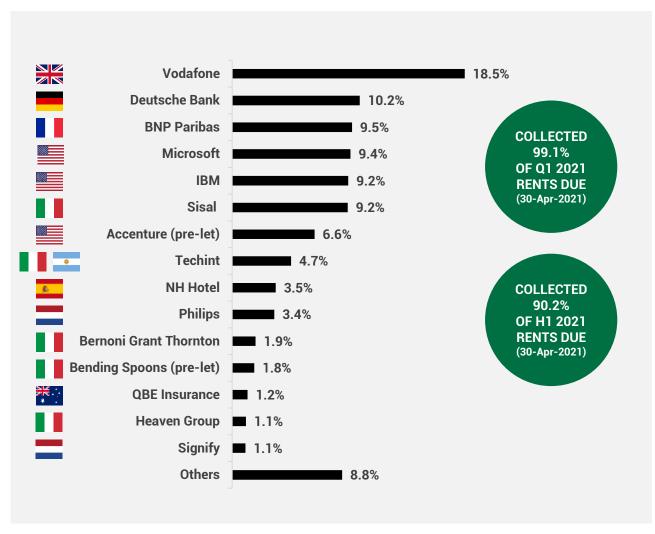
#### **RENTS BY PROPERTY END USE**



#### RENTS BY UNDERLYING SECTOR



#### **RENTS BY TENANTS**



Note:

Data above are based on stabilised rent (on a pro-quota basis), includes also Accenture and Bending Spoons (still in bailment period)

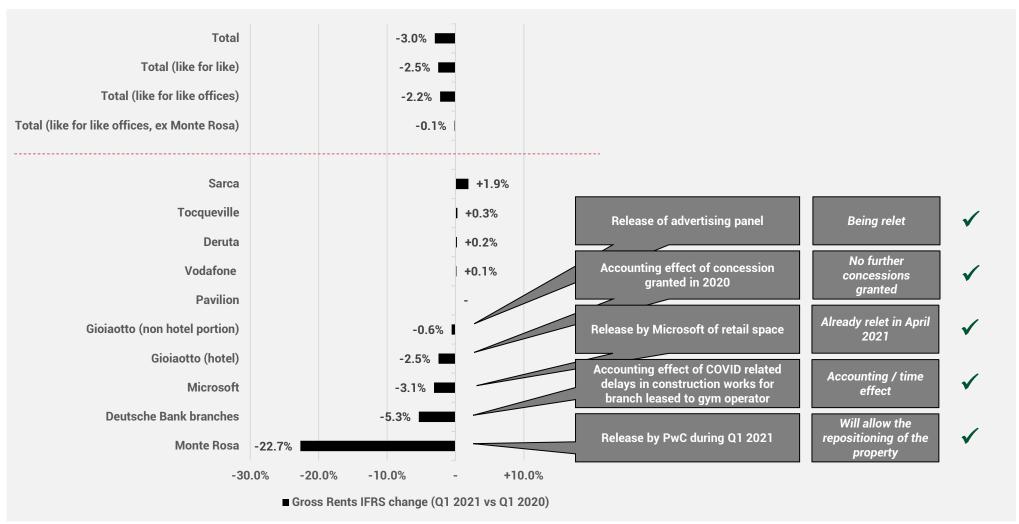


## RENTAL GROWTH - Q1 2021 VS Q1 2020



### Like for like rental growth mostly affected by the release by PwC of the space previously let at Monte Rosa

### **OVERVIEW** (Based on IFRS data)

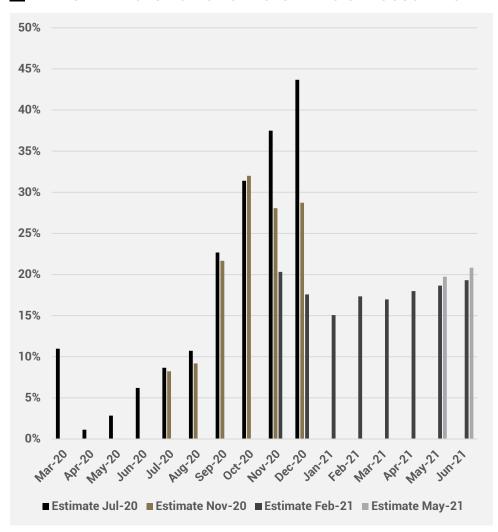


## OFFICE PORTFOLIO - PHYSICAL OCCUPANCY



### Expected physical occupancy of COIMA RES' office buildings rising to 20% by June 2021

#### **EXPECTED EVOLUTION OF OFFICES' PHYSICAL OCCUPANCY**



#### **DETAILS OF DATA ANALYSIS**

- Estimate based on feedback from largest 10 office tenants
  - Vodafone
  - Microsoft
  - BNP Paribas
  - IBM
  - Sisal
  - PwC1
  - Techint
  - Philips
  - Bernoni Grant Thornton
  - Signify
- Estimate based on:
  - Physical occupancy of top 10 tenants vs pre-COVID levels
  - Aggregate result weighted by pro-quota rent associated to tenant

## **MONTE ROSA - OVERVIEW**

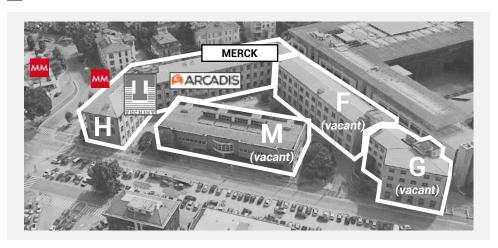


### Monte Rosa offers a significant redevelopment opportunity on the back of PwC releasing c. 60% of asset's NRA

### **BACKGROUND**

- Asset acquired in 2017 from Techint as a sale and lease-back
  - Techint is long term tenant (residual WALT of 5.5 years)
  - PwC vacated the property in Q1 2021
- Evaluating a significant redevelopment of the complex
  - Buildings F, G and M to be demolished and rebuilt
  - Building H could be redeveloped at a later stage

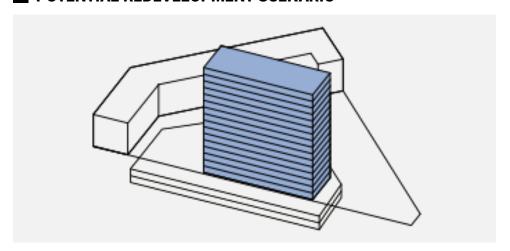
#### **CURRENT ASSET OVERVIEW**



### **TENANCY BREAKDOWN** (Mar-21)

Buildings	NRA (sqm)	Tenant(s)	WALT (years)	Gross passing rent (€m)
н	5,563 (40% of tot)	Techint & Others	5.5	€1.8m
F + G + M	8,431 (60% of tot)	vacant	-	-
Total	13,994	-	5.5	€1.8m

### POTENTIAL REDEVELOPMENT SCENARIO



## MONTE ROSA - INDICATIVE PROJECT GUIDELINES



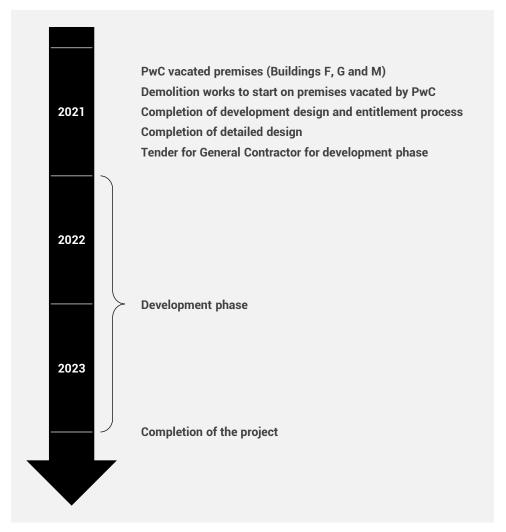
### \_\_\_\_

### Aiming for a modern and sustainable property by demolishing the portion currently let to PwC and building a new tower

#### REDEVELOPMENT GUIDELINES

- Create a prime office building in the CityLife / Lotto district
  - Demolition of buildings F, G and M
  - Creation of new modern tower building
  - Include surfaces from demolished buildings + volumetric bonuses
- High flexibility sought
  - Ability to host several solution in terms of tenancy mix
  - Ability to accommodate new approaches to work (and workplace)
- Energy consumption optimisation
  - Highly efficient systems and high performance materials
  - Saving water through the recovery of rainwater
- Other sustainable design concepts
  - Reduce concrete and steel utilisation, precast technology
  - Design for Manufacture and Assembly (DfMA) approach
  - Incorporating nature in the building itself
- LEED & WiredScore certification expected

#### INDICATIVE TIMELINE





**Key Highlights** Manfredi Catella, CEO

Financial Results Fulvio Di Gilio, CFO

Portfolio & Asset Management Matteo Ravà, Head of Asset Management

## **Market Outlook** Gabriele Bonfiglioli, Head of Investments

**Closing Remarks** Manfredi Catella, CEO

**Appendix** 



















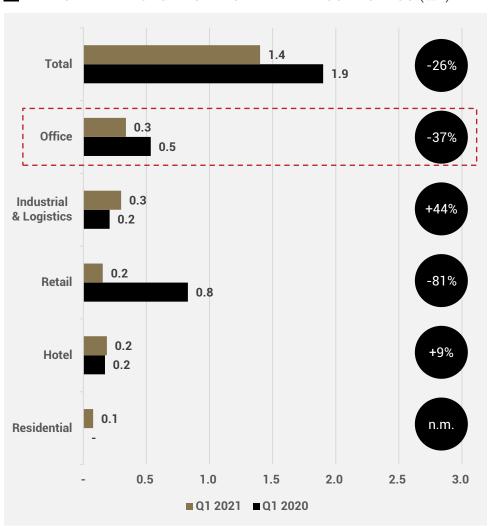


## ITALY - REAL ESTATE INVESTMENT MARKET IN Q1 2021

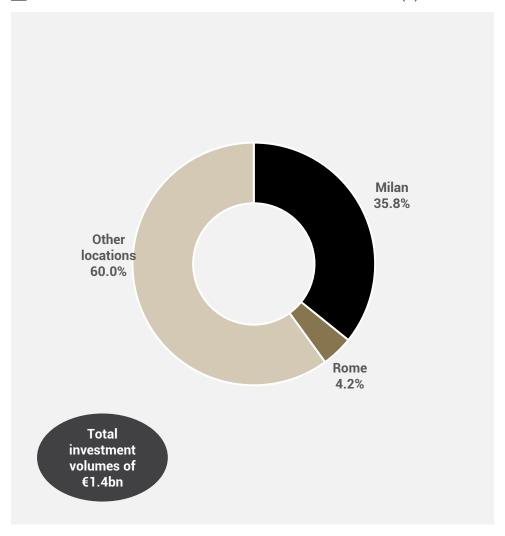


Investment volumes in Q1 2021 c. 26% lower vs Q1 2020

### INVESTMENT VOLUMES INTO ITALY BY ASSET CLASS (€bn)



### **INVESTMENT VOLUMES INTO ITALY BY LOCATION (%)**





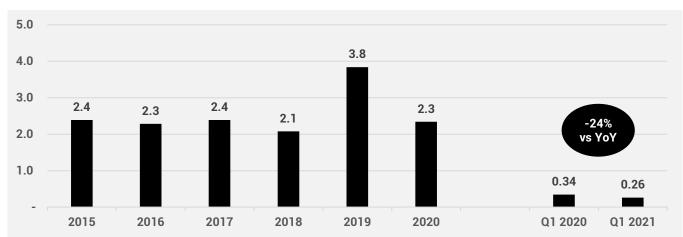
## MILAN OFFICES - INVESTMENT ENVIRONMENT



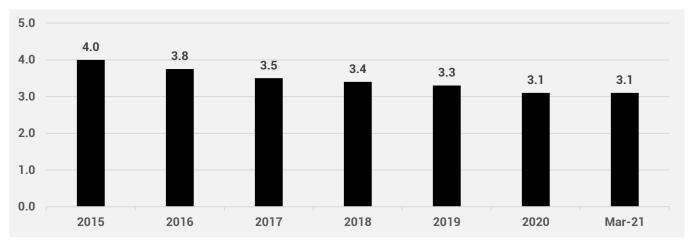


Investment volumes in Q1 2021 partially affected by the COVID-19 emergency, prime yield stable

### **INVESTMENT VOLUMES** (€bn)



### **PRIME YIELD (%)**



#### **SELECTED TRANSACTIONS**







**COIMARES** 

CBRE, COIMA elaboration

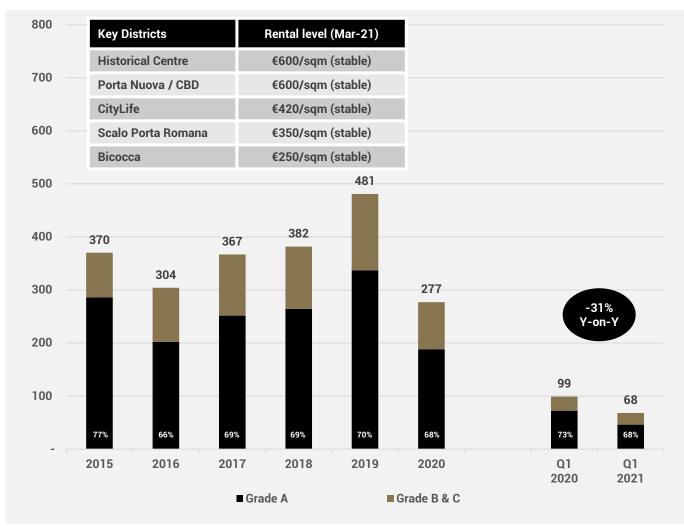
## MILAN OFFICES - LEASING ENVIRONMENT





Overall take up in Q1 2021 down 31% vs Q1 2020, demand concentrated in Grade A properties, stable headline rents


### TAKE UP BY GRADE ('000 sqm)



#### **SELECTED TRANSACTIONS**







### Via dell'Unione (Milan Centre)



Wellio 3,600 sqm (€500/sqm)

COIMARES

**CBRE** 

01 2021 RESULTS 22

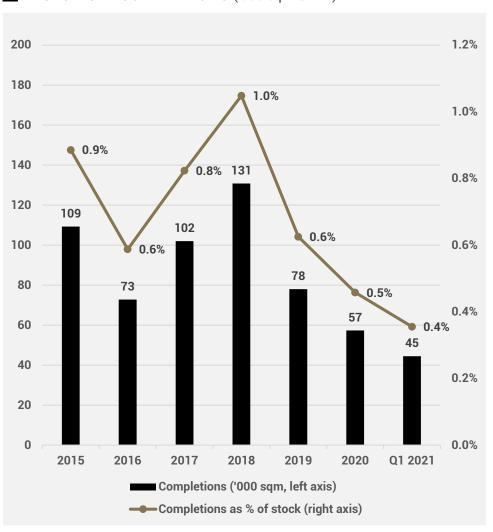
## MILAN OFFICES - COMPLETIONS & VACANCY



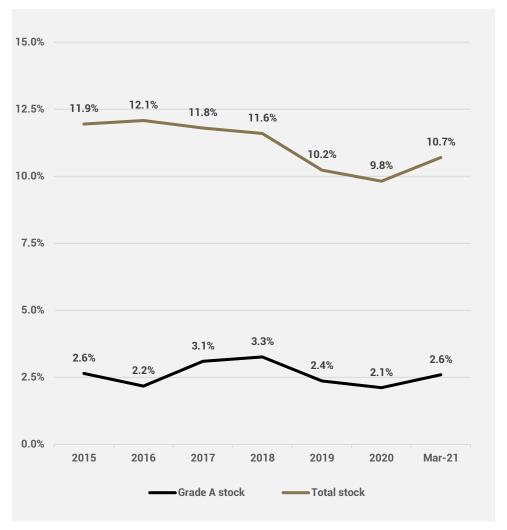


Marginal increase in vacancy in Q1 2021 driven by tenant releases and project completions

### **HISTORICAL COMPLETIONS** ('000 sqm and %)



### **VACANCY RATE BY GRADE (%)**



Source:



Key Highlights *Manfredi Catella, CEO* 

Financial Results
Fulvio Di Gilio, CFO

Portfolio & Asset Management Matteo Ravà, Head of Asset Management

Market Outlook Gabriele Bonfiglioli, Head of Investments

Closing Remarks
Manfredi Catella, CEO

**Appendix** 





















## **CLOSING REMARKS**



#### STRATEGIC PRIORITIES

1) PRESERVE LIQUIDITY & CONTROL RISKS

2) UPGRADE SPECIFIC PORTFOLIO ASSETS

3) FURTHER DISPOSALS

#### **ACTION PLAN**

### FUTURE DEVELOPMENT PROJECTS

- Refurbishment scenarios on short WALT assets
  - Monte Rosa: finalising demolition & reconstruction scenario
  - Tocqueville: potential medium-hard refurbishment scenario<sup>1</sup>
  - **Deruta**: potential light-medium refurbishment scenario<sup>2</sup>

## PORTFOLIO OPTIMISATION

- Further reducing bank branches exposure
  - Residual exposure of €67m (58 branches)
  - Current exposure is less than 10% of COIMA RES portfolio
- Evaluating further disposals of mature / non-core / non-strategic assets

### **OTHERS**

- Completion of Gioia 22 stake acquisition
  - Closing expected for 2022, subject to transaction conditions
  - Stake to be determined at COIMA RES' discretion in the 10-25% range

#### Notes:

- 1) Tocqueville and the surrounding area to directly benefit from the completion of Corso Como Place refurbishment
- 2) Deruta refurbishment could be performed possibly in batches (considering the property consists of two independent towers) and / or on a pre-let basis







Key Highlights

Manfredi Catella, CEO

Financial Results Fulvio Di Gilio, CFO

Portfolio & Asset Management Matteo Ravà, Head of Asset Management

Market Outlook Gabriele Bonfiglioli, Head of Investments

Closing Remarks *Manfredi Catella, CEO* 

### **Appendix 1: Investment Case & Portfolio**

Appendix 2: Detailed Financials

Appendix 3: Governance & Sustainability





















## COIMA RES - A RESILIENT INVESTMENT PROFILE





FOCUSSED REAL ESTATE PORTFOLIO
EURO 689 MILLION PORTFOLIO, 87% OFFICES, 91% IN MILAN, 53% IN PORTA NUOVA

- SOLID AND DIVERSIFIED TENANT BASE 12 OF THE 15 MAIN TENANTS ARE MULTINATIONAL CORPORATIONS
- STABLE CASH FLOW DERIVING FROM LEASING AGREEMNTS 76% OF THE PORTFOLIO LEASED ON THE BACK OF LONG-TERM CONTRACTS
- **VALUE CREATION THROUGH REFURBISHMENT PROJECTS** 24% OF THE PORFOLIO TO BE REPOSITIONED IN THE SHORT-MEDIUM TERM
- SUSTAINABLE FINANCIAL STRUCTURE NET LTV EQUAL TO 37.0%, EURO 59 MILLION OF LIQUIDITY AVAILABLE (CONSOLIDATED)
- SOLID CORPORATE GOVERNANCE 6 OF 9 BOARD MEMBERS ARE INDEPENDENT, GENDER PARITY AMONGST NON-EXECUTIVES
- SUSTAINABILITY AS A CORNERSTONE OF THE INVESTMENT STRATEGY 66% OF THE PORTFOLIO IS LEED CERTIFIED, PORTA NUOVA CERTIFICATION IN PROGRESS
- LIQUID AND TRANSPARENT INVESTMENT INSTRUMENT SHARES TRADED ON BORSA ITALIANA, EPRA GOLD STANDARDS IN REPORTING



## PORTFOLIO - **DETAILS**



	MILAN PORTA NUOVA			MILAN OTHER DISTRICTS							
Data as of March 31 <sup>st</sup> , 2021	MICROSOFT	CORSO COMO PLACE	PAVILION	GIOIAOTTO	TOCQUE- VILLE	VODAFONE COMPLEX	MONTE ROSA	SARCA	DERUTA	DEUTSCHE BANK	TOTAL
Location	Milan Porta Nuova	Milan Porta Nuova	Milan Porta Nuova	Milan Porta Nuova	Milan Porta Nuova	Milan Lorenteggio	Milan CityLife	Milan Bicocca	Milan Lambrate	North & Centre of Italy	-
End use	Office	Office, Retail	Office	Office, Hotel	Office	Office	Office	Office	Office	Bank Branches	-
Strategy	Core	Value-add	Core	Core	Core + / Value-add	Core	Core + / Value-add	Core	Core +	Core	-
Ownership (pro-quota)	83.5%	35.7%	100.0%	88.2%	100.0%	50.0%	100.0%	78.3%	100.0%	100.0%	-
Gross Asset Value (100% of asset)	€99.3m	€211.7m	€72.7m	€82.0m	€59.5m	€211.0m	€61.2m	€62.1m	€44.4m	€66.6m	
Gross Asset Value (pro-quota)	€82.9m	€75.6m	€72.7m	€72.3m	€59.5m	€105.5m	€61.2m	€48.6m	€44.4m	€66.6m	€689.4m
WALT (years)	2.9	n.m.	6.8	4.6	1.1	5.8	5.5	4.9	1.0	6.0	4.1
EPRA vacancy rate	7%	n.m.	zero	zero	zero	zero	58%	zero	zero	5%	8.7%
Gross initial rent <sup>1</sup>	€4.3m	n.m.	€3.5m	€4.3m	€3.4m	€14.1m	€1.8m	€4.0m	€3.6m	€3.9m	€42.9m
EPRA net initial yield	4.0%	n.m.	4.6%	4.7%	5.2%	6.2%	1.9%	5.8%	7.5%	4.8%	4.9%
EPRA topped-up net initial yield	4.0%	n.m.	4.6%	4.9%	5.2%	6.2%	1.9%	5.8%	7.5%	5.4%	5.0%

Notes:

Considering the Vodafone complex, Microsoft, Sarca and Gioiaotto as 100% consolidated and not considering Corso Como Place



## PORTFOLIO - MILAN OFFICE ASSETS





# **PORTA NUOVA**











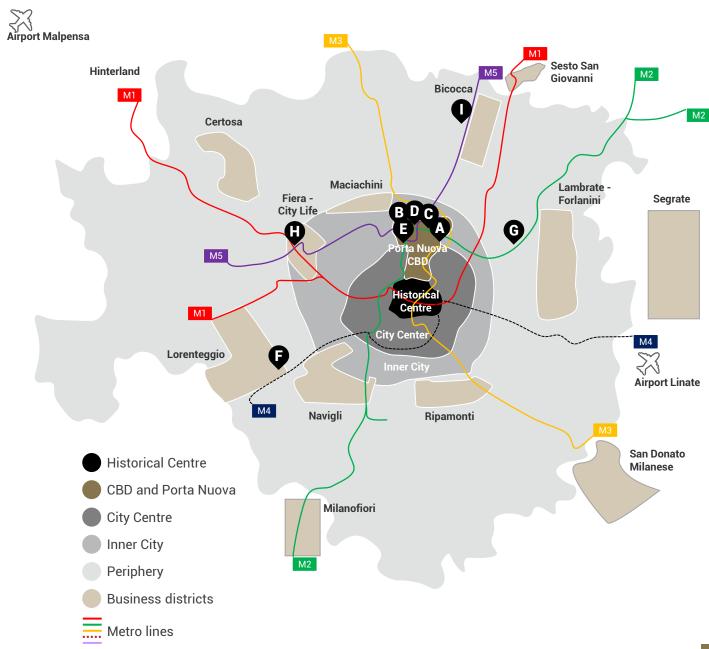
### **OTHER DISTRICTS**











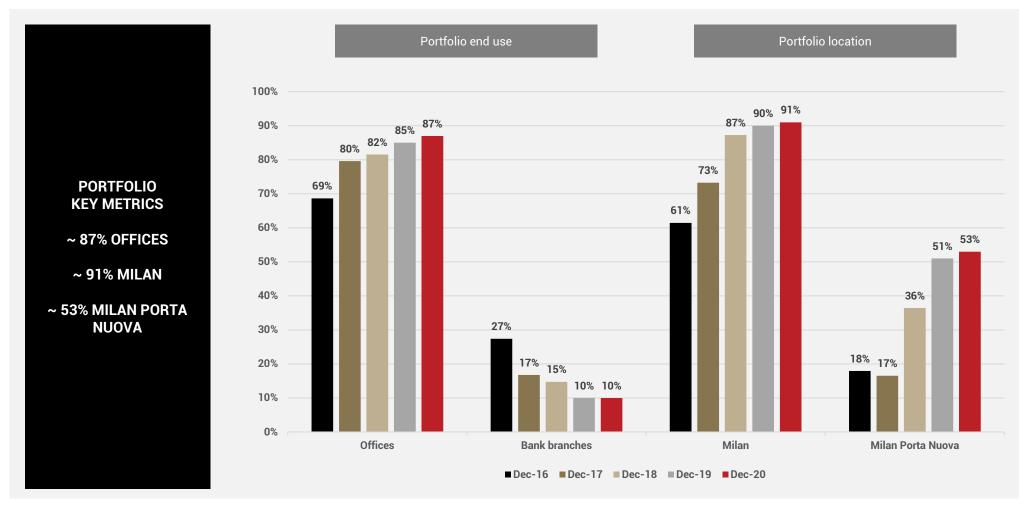
## **OUR JOURNEY SINCE IPO - KEY DATA POINTS**





Actively refocused the portfolio towards the most liquid asset class (offices) and towards a more resilient business district (Porta Nuova) whilst increasing the upside potential and decreasing risk profile & concentration

KEY PORTFOLIO METRICS (%, pro-quota basis)

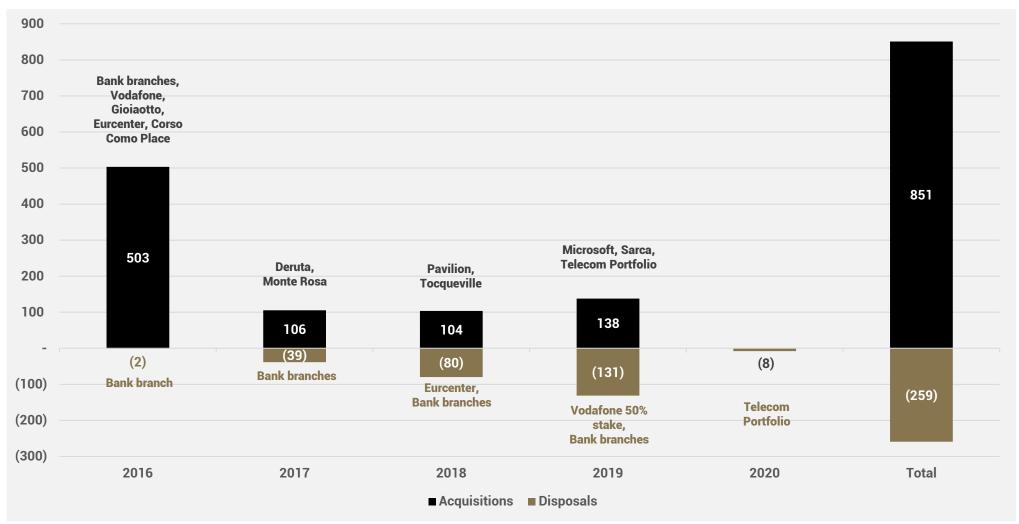






### Active portfolio rotation since IPO: disposal of mature and non-core assets and investment in high potential assets

### **OVERVIEW OF PORTFOLIO ROTATION SINCE IPO** (€m, pro-quota basis)





## **MICROSOFT**



### A sizeable and iconic newly-built property let to a blue chip tenant in the fast growing Milan Porta Nuova district

### **KEY DATA**

Ownership (look through) 83.5% ■ Construction Year 2016 ■ Last Refurbishment Year n.a. ■ Acquisition Year by COIMA RES 2019

Office ■ Asset Type

Microsoft ■ Tenant

■ Surface 10,773 sqm (100% of asset)

■ Fair Value €99.3m (100% of asset)

■ Gross Initial Rent €4.3m (100% of asset)

■ EPRA Net Initial Yield 4.0% ■ EPRA Topped-up NIY 4.0%


■ WALT 2.9 years

■ EPRA Vacancy Rate 7%

■ Certification LEED Gold

Architect Herzog & de Meuron

### PICTURES







Data as of March 31st, 2021

## **GIOAOTTO**



### A LEED certified property in Milan Porta Nuova with rental growth potential

### **KEY DATA**

Ownership (look through) 88.2% ■ Construction Year 1970s ■ Last Refurbishment Year 2014 ■ Acquisition Year by COIMA RES 2016

Hotel / Office ■ Asset Type

■ Tenants NH Hotel / Angelini / QBE / etc

■ Surface 14,545 sqm (100% of asset)

■ Fair Value €82.0m (100% of asset)

■ Gross Initial Rent €4.3m (100% of asset)


■ EPRA Net Initial Yield 4.7% ■ EPRA Topped-up NIY 4.9%

■ WALT 4.6 years

■ EPRA Vacancy Rate zero

■ Certification LEED Platinum Architect Park Associati

### **PICTURES**





Data as of March 31st, 2021

## **GIOAOTTO**



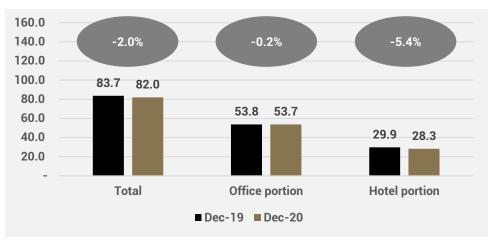
E-MARKET SDIR

## Marginal downward revision of fair value of hotel portion and office portion of the asset in 2020

### **ASSET OVERVIEW**

As of Dec-20	Office	Hotel	Total	
Gross Asset Value	€53.7m (65% of tot)	€28.3m (35% of tot)	€82.0m	
Surface (NRA)	6,657 sqm (46% of tot)	7,888 sqm (54% of tot)	14,545 sqm	
Gross Rent (stabilised)	€3.0m (66% of tot)	€1.5m (34% of tot)	€4.5m	
Gross Rent (stabilised) / sqm	c. €445 / sqm	c. €190 / sqm	c. €310 / sqm	
Gross Yield (stabilised)	5.5%	5.3%	5.5%	

### **VALUATION ADJUSTMENT** (€m)



### **ASSET BREAKDOWN**



Note: Data as of March 31st, 2021

## **PAVILION**



### A unique property in Milan Porta Nuova leased to a blue chip tenant

### **KEY DATA**

Ownership 100.0% ■ Construction Year 2014 ■ Refurbishment Year n.a. ■ Acquisition Year by COIMA RES 2018

Office / Event Centre ■ Asset Type

■ Tenant IBM

■ Surface 3,576 sqm ■ Fair Value €72.7m ■ Gross Initial Rent €3.5m 4.6% ■ EPRA Net Initial Yield ■ EPRA Topped-up NIY 4.6%

■ WALT 6.8 years

■ EPRA Vacancy Rate zero

■ Certification LEED Gold

Architect Michele De Lucchi

### **PICTURES**











Data as of March 31st, 2021

# **TOCQUEVILLE**




### An under-rented and strategically located property in Milan Porta Nuova with growth potential upon refurbishment

### KEY DATA

Ownership	100.0%
Construction Year	1969
Last Refurbishment Year	2003
Acquisition Year by COIMA RES	2018
Asset Type	Office
Tenant	Sisal
Surface	9,604 sqm
Fair Value	€59.5m
Gross Initial Rent	€3.4m
EPRA Net Initial Yield	5.2%
EPRA Topped-up NIY	5.2%
WALT	1.1 years
EPRA Vacancy Rate	zero
Certification	n.a.
Architect	n.a.

### PICTURES



### **CORSO COMO PLACE**



### A recently redeveloped LEED certified property in Milan Porta Nuova leased to blue chip tenants

### **KEY DATA**

Ownership 35.7%

■ Construction Year 1950's / 1960's

■ Refurbishment Year 2020 ■ Acquisition Year by COIMA RES 2016

Asset Type Office / Retail

■ Main Tenants Accenture, Bending Spoons, Sisal

■ Surface 23,574 sqm (100% of asset)

■ Fair Value €211.7m (100% of asset)

■ Gross Stabilised Rent €10.4m (100% of asset)

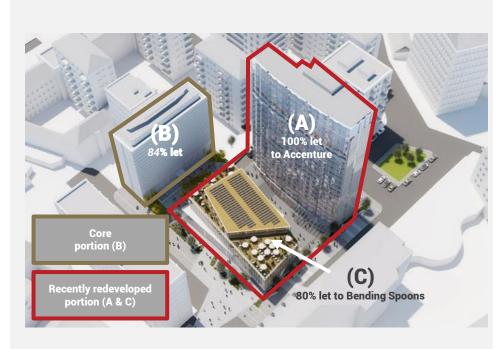
■ Gross Rental Yield 4.9% (pro-forma on stablised rent)

■ WALT 8.5 years (pro-forma)

■ Certification LEED, WELL, CtC, NZEB, WiredScore

PLP Architecture Architect

### **PICTURES**















Data as of March 31st, 2021

## **VODAFONE COMPLEX**



### A LEED certified property in the Milan Lorenteggio district serving as Italian HQ for Vodafone

### **KEY DATA**

Ownership 50.0% ■ Construction Year 2012 ■ Refurbishment Year n.a. ■ Acquisition Year by COIMA RES 2016 Office ■ Asset Type

Vodafone ■ Tenant

■ Surface 42,039 sqm (100% of asset) ■ Fair Value €211.0m (100% of asset) ■ Gross Initial Rent €14.1m (100% of asset)

■ EPRA Net Initial Yield 6.2% ■ EPRA Topped-up NIY 6.2%

■ WALT 5.8 years

■ EPRA Vacancy Rate zero

■ Certification LEED Silver

Architect Gantes & Marini

### **PICTURES**











# **MONTE ROSA**



### An under-rented office building in the Milan City Life-Lotto district well connected with public transport

### **KEY DATA**

Ownership 100.0%

■ Construction Year 1942 / 1956 / 1961

■ Last Refurbishment Year 1997

■ Acquisition Year by COIMA RES 2017

Office ■ Asset Type

Techint / PwC ■ Main Tenants

■ Surface 19,539 sqm

■ Fair Value €61.2m

■ Gross Initial Rent €1.8m

■ EPRA Net Initial Yield 1.9%

■ EPRA Topped-up NIY 1.9%

■ WALT 5.5 years

■ EPRA Vacancy Rate 15%

■ Certification n.a.

Architect n.a.

### **PICTURES**











Note: Data as of March 31st, 2021

### **SARCA**



### A high quality refurbished property in the consolidated and highly liquid district of Milan Bicocca

### **KEY DATA**

Ownership (look through) 78.3% ■ Construction Year 1980's ■ Last Refurbishment Year 2017 ■ Acquisition Year by COIMA RES 2019 Office ■ Asset Type

■ Main Tenant Philips (54% of NRA)

■ Surface 17,661 sqm (100% of asset)

■ Fair Value €62.1m (100% of asset)

■ Gross Initial Rent €4.0m (100% of asset)

■ EPRA Net Initial Yield 5.8% ■ EPRA Topped-up NIY 5.8%


■ WALT 4.9 years

■ EPRA Vacancy Rate zero

■ Certification LEED Platinum

Architect Alessandro Scandurra

### **PICTURES**













Data as of March 31st, 2021

### **DERUTA**



### A modern office building in the Milan Lambrate district well connected with public transportation

### **KEY DATA**

■ Asset Type

Ownership 100.0% ■ Construction Year 2007 ■ Refurbishment Year n.a. ■ Acquisition Year by COIMA RES 2017

■ Tenant BNL (BNP Paribas)

Office

■ Surface 26,012 sqm

■ Fair Value €44.4m ■ Gross Initial Rent €3.6m

■ EPRA Net Initial Yield 7.5% ■ EPRA Topped-up NIY 7.5%

■ WALT 1.0 years

■ EPRA Occupancy Rate 100%

■ Certification n.a.

Architect n.a.

### **PICTURES**











Note:

### BANK BRANCHES - DISPOSALS SINCE IPO



Sold c. 48% of initial IPO portfolio (€66.3m) at a valuation in line with IPO contribution value

Remaining portfolio concentrated in Lombardy (52%), Rome (13%) and other regions in the North & Centre of Italy (35%)

### PORTFOLIO AT IPO (MAY-16)

#: 96 branches Book Value @ IPO: €140.1m

### DISPOSALS (SINCE IPO)

#: 38 branches Sale Price: €66.3m Delta vs Book Value @ IPO: 1.6% discount

### REMAINING PORTFOLIO

#: 58 branches Book Value @ Mar-21: €66.6m







#### **North & Centre**

#: 17 branches Sale Price: €28.3m (43% of total)

#### South

#: 21 branches Sale Price: €38.0m (57% of total)

#### **Breakdown**

Lombardy ex Milan 40% of total Rome 14% of total (single bank branch) Milan 10% of total Piedmont 10% of total Veneto 9% of total Tuscany, Liguria, Emilia Romagna 16% of total

COIMARES

Note:

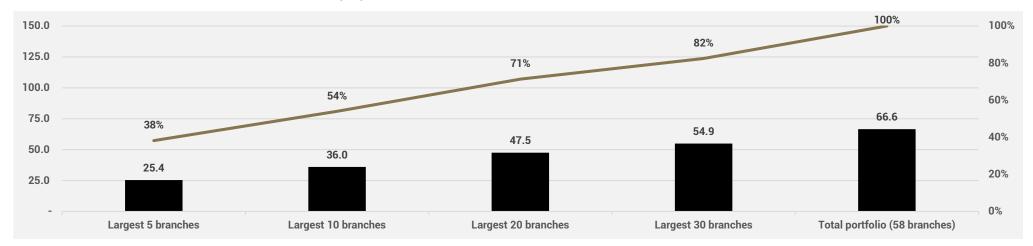
Data as of March 31st, 2021



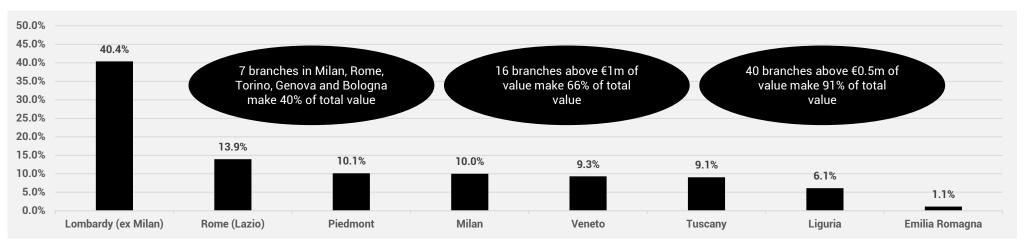


Bank branches exposure represents less than 10% of total portfolio (on a pro-quota basis)

### **BOOK VALUE DISTRIBUTION BY BRANCH (€m)**



### **BOOK VALUE DISTRIBUTION BY REGION (%)**



Note:

Data as of March 31st, 2021 Q1 2021 RESULTS 44

### **GIOIA 22 - ACQUISITION OVERVIEW**



### Commitment to acquire a 10-25% stake in a highly sustainable Core property in Porta Nuova

### **ACQUISITION OVERVIEW**

#### **Transaction rationale**

- Investment in high quality Core property in Porta Nuova
  - Increase the portion of portfolio situated in Porta Nuova to 54-58% (from 51%)

### **Transaction details**

- Acquisition of a 10-25% stake in Gioia 22 property
  - Closing in 2022, subject to pre-let of 75% of surface becoming effective
  - Remaining 25% vacancy being commercialised
  - Transaction values Gioia 22 at €442.1m (€12.3k/sqm capital value vs prime of €18.2k/sqm)

#### Other industrial features

- Size: 35,800 sqm, 26 floors above ground
- Architects: Pelli Clarke Pelli Architects
- Certifications: NZEB, LEED Platinum, WELL Silver and Cradle to Cradle
- Electricity & Water: 6,000 sqm¹ of photovoltaic panels, deployment of ground water
- Energy reduction in operation: 75% (compared to traditional buildings)
- C0<sub>2</sub> reduction in operation: 2,260 tons p.a.<sup>2</sup> (vs previous building)
- Demolition of previous tower involved the removal of 200 tons of asbestos
- Opening of public pedestrian area surrounding the property (previously gated area)













COIMARE



Key Highlights

Manfredi Catella, CEO

Financial Results Fulvio Di Gilio, CFO

Portfolio & Asset Management Matteo Ravà, Head of Asset Management

Market Outlook Gabriele Bonfiglioli, Head of Investments

Closing Remarks *Manfredi Catella, CEO* 

Appendix 1: Investment Case & Portfolio

**Appendix 2: Detailed Financials** 

Appendix 3: Governance & Sustainability





















# **INCOME STATEMENT**




€M	Q1 2021	Q1 2020	Δ Y-Y (%)	Δ Υ-Υ
Rents	10.7	11.1	(3.0%)	(0.3)
Net real estate operating expenses	(1.1)	(1.1)	(80.8%)	0.0
NOI	9.7	10.0	(3.3%)	(0.3)
NOI margin (%)	89.8%	90.1%	(0.3 p.p.)	n.m.
Transaction gains / losses	0.0	0.0	n.m.	0.0
G&A	(2.1)	(2.0)	3.5%	(0.1)
G&A / Rents (%)	19.3%	18.0%	1.3 p.p.	n.m.
Other expenses	(0.2)	(0.1)	n.m.	(0.1)
Non-recurring general expenses	(0.1)	(0.3)	n.m.	0.3
EBITDA	7.3	7.6	(3.2%)	(0.3)
EBITDA Margin (%)	68.3%	68.4%	(0.1 p.p.)	n.m.
Net depreciation	0.0	(0.2)	n.m.	0.2
Net movement in fair value	0.0	(0.9)	n.m.	0.9
EBIT	7.4	6.5	13.3%	0.9
Financial income	0.0	0.2	n.m.	(0.2)
Other Income / expenses	(0.0)	(0.0)	n.m.	(0.0)
Recurring financial expenses	(1.9)	(2.0)	(5.3%)	0.1
Non-recurring financial expenses	0.0	0.0	n.m.	0.0
Profit before taxation	5.4	4.7	n.m.	0.7
Income tax	0.0	0.0	n.m.	0.0
Profit for the period after taxation	5.4	4.7	n.m.	0.7
Minorities	(1.4)	(1.4)	n.m.	(0.0)
Profit attributable to COIMA RES	4.0	3.3	20.4%	0.7
EPRA adjustments	0.1	0.9	n.m.	(0.8)
EPRA Earnings	4.1	4.2	(2.5%)	(0.1)
EPRA Earnings per share (€)	0.11	0.12	(2.5%)	(0.01)
FFO	5.5	5.8	(5.4%)	(0.3)
FFO adjustments	0.1	0.2	n.m.	(0.1)
Recurring FFO	5.6	6.0	(7.5%)	(0.4)
Recurring FFO per share (€)	0.15	0.17	(7.5%)	(0.02)

2020	2019	2018	2017
44.4	37.3	36.3	34.2
(4.1)	(3.9)	(4.0)	(3.7)
40.3	33.4	32.3	30.5
90.8%	89.6%	89.1%	89.1%
(0.1)	0.0	5.6	0.0
(8.4)	(8.7)	(8.6)	(8.0)
18.8%	23.4%	23.7%	23.3%
(0.0)	(0.2)	(2.4)	(0.1)
(0.3)	(1.1)	(1.9)	(0.9)
31.5	23.5	25.0	21.6
71.0%	62.8%	60.6% <sup>1</sup>	63.1%
(1.8)	(0.3)	(1.2)	(0.0)
(11.0)	10.5	28.3	15.3
18.7	33.7	52.2	36.9
1.2	0.3	0.0	0.5
8.3	10.4	2.4	0.0
(7.8)	(7.0)	(6.3)	(6.8)
(0.5)	(2.7)	0.0	0.0
20.0	34.7	48.3	30.7
0.0	0.0	0.0	0.0
20.0	34.7	48.3	30.7
(4.3)	(2.7)	(2.0)	(1.8)
15.6	32.0	46.3	28.9
1.9	(18.0)	(31.2)	(13.6)
17.5	14.0	15.1	15.3
0.49	0.39	0.42	0.42
24.5	14.1	22.0	15.3
(0.3)	3.6	(4.4)	1.5
24.2	17.6	17.7	16.8
0.67	0.49	0.49	0.47

# **BALANCE SHEET**



€M	MAR-21	DEC-20	Δ	MAR-21 <sup>1</sup>
Investment properties	758.8	758.1	0.7	689.4
Other assets	1.7	1.7	0.0	1.7
Investments (equity method)	47.1	47.1	(0.0)	1.4
Total LT assets	807.6	806.9	0.7	692.4
Trade receivables	13.0	13.7	(0.7)	11.5
Other assets	0.0	1.6	(1.6)	0.0
Cash	58.5	48.7	9.9	54.3
Total current assets	71.5	64.0	7.5	65.9
Held for sale assets	0.0	4.3	(4.3)	-
Total assets	879.1	875.2	3.9	758.3
Debt	338.7	317.0	21.7	290.2
Provisions	0.5	0.5	0.0	0.5
Other liabilities	3.6	3.7	(0.1)	3.6
Trade payables	15.4	15.6	(0.2)	14.2
Current financial debt	0.2	22.0	(21.8)	0.2
Total liabilities	358.4	358.8	(0.4)	308.6
Minorities	71.0	71.0	(0.0)	-
NAV	449.7	445.5	4.2	449.7
LTV	37.0%	38.3%	(1.3 p.p.)	34.2%
			( 1.16.7	



# E-MARKET SDIR

# **CASH FLOW**



€M	Q1 2021	Q1 2020	Δ	2020	2019	2018	
Profit (loss) for the period	5.4	4.7	0.7	20.	34.7	48.3	
Non cash items adjustments	0.7	1.5	(0.8)	5.	7 (19.2)	(27.3)	
Changes in working capital	0.5	(1.7)	2.2	(1.6	) (1.1)	0.6	
Net cash flows generated (absorbed) from operating activities	6.7	4.5	2.1	24.	14.3	21.6	
Investment activities							
(Acquisition) / disposal of real estate property	3.6	12.7	(9.1)	17.	7 1.0	18.2	
(Acquisition) / disposal of other tangible and intangible assets	0.0	(0.1)	0.0	(0.1	(0.1)	(0.1)	
(Acquisition) / disposal of other non-current assets	0.0	0.0	0.0	0.	0.0	0.0	
(Acquisition) / disposal of financial assets	1.6	0.6	1.0	3.	3 0.0	1.4	
Acquisition of subsidiaries	0.0	0.0	0.0	0.	(105.1)	0.0	
Acquisition of associated companies	0.0	(0.8)	0.8	(5.2	) (3.5)	(2.2)	
Net cash flows generated (absorbed) from investment activities	5.2	12.4	(7.2)	15.	7 (107.7)	17.4	
Financing activities							
Shareholders' contributions / (Dividend payment)	0.0	0.0	0.0	(10.8	(10.8)	(10.1)	
Increase / (decrease) in bank borrowings	(0.5)	0.0	(0.5)	(18.4	) 16.6	28.1	
Other change in financing activities	(1.4)	(1.0)	(0.4)	(4.6	) 48.1	(1.8)	
Net cash flows generated (absorbed) from financing activities	(2.0)	(1.0)	(1.0)	(33.8	) 53.8	16.2	
Net (decrease) / increase in cash equivalents and short-term deposits	9.9	15.9	(6.1)	6.	(39.5)	55.2	
Cash equivalents and short-term deposits (beginning of the period)	48.7	42.7	6.0	42.	7 82.2	27.0	
Cash equivalents and short-term deposits (end of the period)	58.5	58.6	(0.1)	48.	7 42.7	82.2	





Key Highlights

Manfredi Catella, CEO

Financial Results Fulvio Di Gilio, CFO

Portfolio & Asset Management Matteo Ravà, Head of Asset Management

Market Outlook Gabriele Bonfiglioli, Head of Investments

Closing Remarks *Manfredi Catella, CEO* 

Appendix 1: Investment Case & Portfolio

Appendix 2: Detailed Financials

**Appendix 3: Governance & Sustainability** 

**COIMARES** 



















### COIMA RES - BEST IN CLASS GOVERNANCE



Chairman (non executive)

### **Massimo Capuano**

former CEO Italian Stock Exchange former deputy CEO London Stock Exchange

### Manfredi Catella

Founder and CEO COIMA

### Feras Abdulaziz Al Naama

Qatar Holding

### **Olivier Elamine**

Founder and CEO alstria office

### Luciano Gabriel

Chairman (and former CEO & CFO) **PSP Swiss Properties** 



### **Ariela Caglio**

Professor **Bocconi University** 

### Alessandra Stabilini

Lawyer NCTM

#### **Antonella Centra**

General Counsel Gucci

#### **Paola Bruno**

Entrepreneur **Augmented Finance** 

### **Independent**

(Italian and with corporate finance, regulatory and legal expertise)

### **Investment Committee**

Manfredi Catella Luciano Gabriel (Chairman) Gabriele Bonfiglioli Matteo Ravà Ariela Caglio Michael Vauclair

#### **Remuneration Committee**

Alessandra Stabilini (Chairman) Massimo Capuano Olivier Elamine

### **Risk, Control & Related Parties Committee**

Alessandra Stabilini (Chairman) Luciano Gabriel Paola Bruno

**Independent** 

with real estate

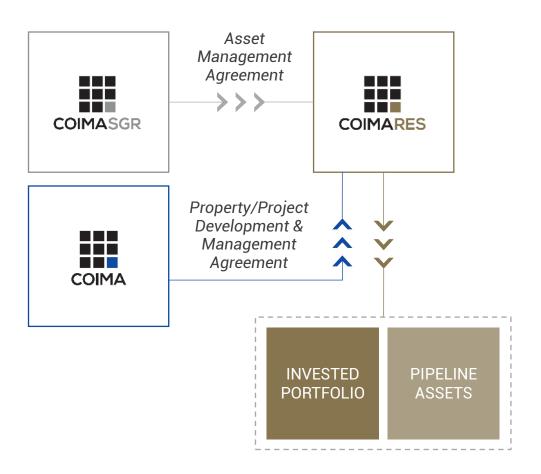
expertise)

(international and

### COIMA RES - STRUCTURE OVERVIEW







### **COIMA SGR COMPENSATION**

### **BASE FEE**

- COIMA SGR's compensation is based on NAV with a scale down mechanism:
  - 80 bps (of NAV ≤ €1.0bn)
  - 60 bps (of NAV €1.0-1.5bn)
  - 50 bps (of NAV ≥ €1.5bn)

### **PROMOTE**

- COIMA SGR's (40%) and key managers' (60%) compensation is based on Total Return<sup>1</sup>:
  - 10% above 8% Total Return<sup>1</sup>
  - 20% over 10% Total Return<sup>1</sup>
  - subject to High Watermark

### **COIMA SRL COMPENSATION**

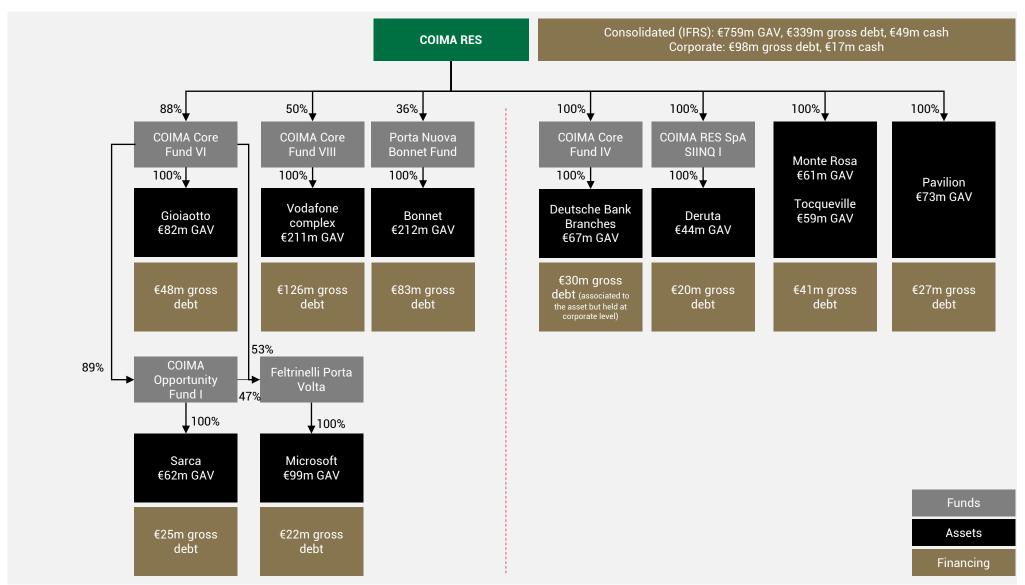
- COIMA Srl's compensation is based on international benchmark for comparable services
  - 1.0% of annual gross rents for mono-tenant buildings
  - 1.3% of annual gross rents for buildings with 2-4 tenants
  - 1.5% of annual gross rents for buildings with 5 tenants or more

# E-MARKET SDIR

### **CORPORATE STRUCTURE - OVERVIEW**



### **OVERVIEW OF CORPORATE AND FINANCING STRUCTURE**





Note:

Data as of March 31st, 2021

### COIMA RES - SUSTAINABILITY & INNOVATION



Commitment to be best in class in terms of transparency, reporting, sustainability and innovation

### **EPRA GOLD AWARDS IN REPORTING**

■ COIMA RES received the "Gold Award" from the European Public Real Estate Association (EPRA) for its 2016, 2017 and 2018 Annual Report and Sustainability Report



Sustainability Reporting









### THINK TANK ON SUSTAINABILITY AND INNOVATION

■ COIMA RES part of a European Think Tank focused on sustainability and innovation with six other REITs



### **INCLUDED IN GPR IPCM SUSTAINABILITY INDEX**

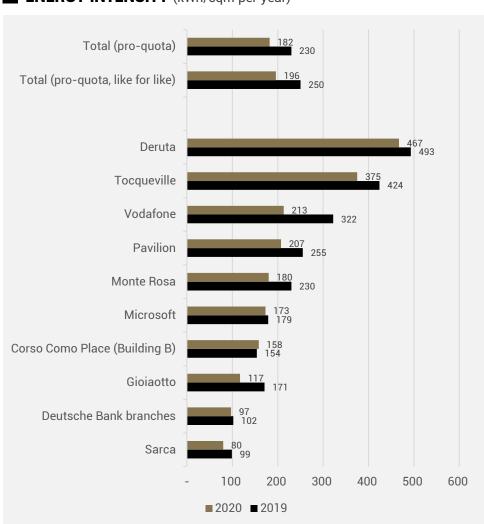
- COIMA RES was included in GPR IPCM LFSS Sustainable GRES Index since March 19th, 2018
- COIMA RES attained a particularly high score of 7.8 out of 10 in the Sustainability and ESG model which considers various factors including strategy, energy efficiency, management of climate change, water efficiency and the recognition of the strong commercial potential of proactively addressing environmental aspects
- COIMA RES is currently a top 25 company out of the 150 companies included in the GPR IPCM Sustainability Index



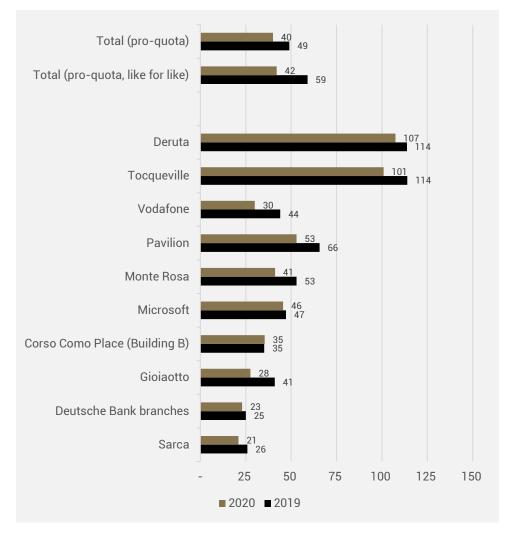


### The COVID-19 pandemic caused a c. 20% decline in Energy Intensity in 2020 (vs 2019) for COIMA RES' portfolio

### **ENERGY INTENSITY** (kWh/sqm per year)



### CARBON INTENSITY (kg CO2/sqm per year)



## PORTA NUOVA - SUSTAINABILITY MEANS RESILIENCE



World's first district redevelopment project to aim for dual LEED for Communities & WELL Community certification

Submitted application to achieve LEED for **Communities and WELL Community certifications** 

Porta Nuova set to be the world's first district redevelopment project to obtain a double certification

**Certifications analyse the** social, environmental and economic aspects of the Porta Nuova

Part of Porta Nuova is also BAM (Biblioteca degli Alberi), Italy's first public park managed through a unique agreement between the Milan City Council, **COIMA SGR and the** Riccardo Catella **Foundation** 



Other COIMA SGR awards

**COIMA SGR** 

received the

"USGBC Leadership

Award" **USGBC (2020)** 

"Best Urban Regeneration Project - Porta Nuova" **MIPIM (2018)** 

"Best Office & Business **Development** -Fondazione Feltrinelli & Microsoft House" **MIPIM (2018)** 

"Best Tall Building Worldwide - Bosco Verticale" CTBUH (2015)

OTHER ASSETS / PROJECTS MANAGED BY COIMA SGR IN PORTA NUOVA

### **DISCLAIMER**



This presentation is not, and nothing in it should be construed as, an offer, invitation or recommendation in respect of any of the COIMA RES SpA SIIQ (the "Company") securities, or an offer, invitation or recommendation to sell, or a solicitation of an offer to buy, any of the Company's securities in any jurisdiction. Neither this presentation nor anything in it shall form the basis of any contract or commitment. This presentation is not intended to be relied upon as advice to shareholders, investors or potential investors and does not take into account the investment objectives, financial situation or needs of any investor. All investors should consider such factors in consultation with a professional advisor of their choosing when deciding if an investment is appropriate. The Company has prepared this presentation based on information available to it, including information derived from public sources that have not been independently verified. No representation or warranty, express or implied, is provided in relation to the fairness, accuracy, correctness, completeness or reliability of the information, opinions or conclusions expressed herein.

The financial information included in this presentation is unaudited.

All forward-looking statements attributable to the Company or persons acting on its behalf apply only as of the date of this document, and are expressly qualified in their entirety by the cautionary statements included elsewhere in this document. The financial projections are preliminary and subject to change; the Company undertakes no obligation to update or revise these forward-looking statements to reflect events or circumstances that arise after the date made or to reflect the occurrence of unanticipated events. Inevitably, some assumptions will not materialize, and unanticipated events and circumstances may affect the ultimate financial results. Projections are inherently subject to substantial and numerous uncertainties and to a wide variety of significant business, economic and competitive risks, and the assumptions underlying the projections may be inaccurate in any material respect. Therefore, the actual results achieved may vary significantly from the forecasts, and the variations may be material.



COIMA RES SpA SIIQ

Piazza Gae Aulenti, 12 20154 - Milano

Investor Relations – contact details alberto.goretti@coimares.com | ir@coimares.com



www.coimares.com