ONLINEMEETING GUIDE



GETTING STARTED

If you choose to participate online you will be able to view a live webcast of the meeting, ask the Directors questions online and submit your votes in real time. To participate online visit https://meetnow.global/au on your smartphone, tablet or computer. You will need the latest versions of Chrome, Safari, Edge or Firefox. Please ensure your browser is compatible.

TO LOG IN, YOU MUST HAVE THE FOLLOWING INFORMATION:

Australian Residents

SRN or HIN and postcode of your registered address.

Overseas Residents

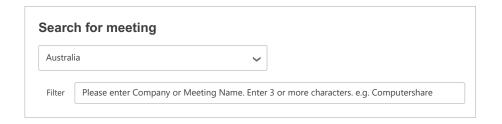
SRN or HIN and country of your registered address.

Appointed Proxies

Please contact Computershare Investor Services on +61 3 9415 4024 during the online registration period which will open 1 hour before the start of the meeting to receive an email invitation.

PARTICIPATING AT THE MEETING

To participate in the online meeting, visit https://meetnow.global/au.
Then enter Scentre Group in the 'Filter' field. Select and click on the displayed meeting.



To register as a shareholder

Select 'Shareholder', enter your SRN or HIN and select your country. If Australia, also enter your post code.

Shareholder	Invitation	Guest	
	lder or an appointed cor enter the required deta		
SRN/HIN (1)			
eg. X1234	567890		
Country			
Australia		~	
Post Code			
eg. 0123			
SIGN IN			

○ To register as a proxyholder

To access the meeting click on the link in the invitation e-mail sent to you. Or select 'Invitation' and enter your invite code provided in the e-mail.

Invitation	Guest
ın email invitation for r your invite code bel	this meeting, please low.
te code. e.g. G-ABCDEFG	G or ABCD
SIGN IN	
	in email invitation for r your invite code bel te code. e.g. G-ABCDEFG

∩r To register as a guest

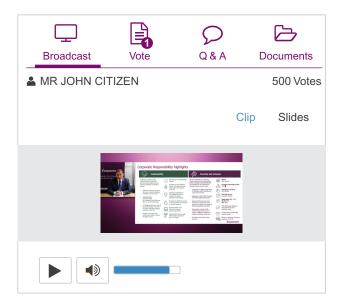
Select 'Guest' and enter your details.

Shareholder	Invitation	Guest
If you would like	to attend the meeting as a Gu your details below.	uest please provide
First Na	me *	
Last Na	me *	
Email		
Compa	ny Name	
	SIGN IN	



Broadcast

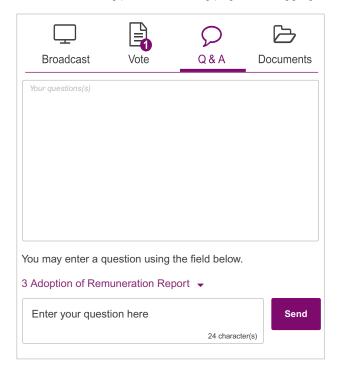
The webcast will appear automatically once the meeting has started. If the webcast does not start automatically press the play button and ensure the audio on your computer or device is turned on.





To ask a question select the 'Q & A' icon, select the topic your question relates to using the drop down box below, type your question into the chat box at the bottom of the screen and press 'Send'.

To ask a verbal question, follow the instructions that will appear on the virtual meeting platform landing page after logging in.

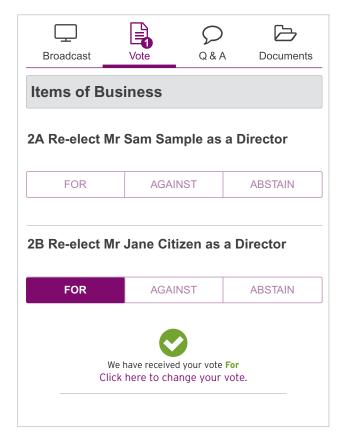




When the Chair declares the poll open, select the 'Vote' icon and the voting options will appear on your screen.

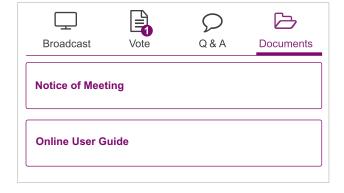
To vote, select your voting direction. A tick will appear to confirm receipt of your vote.

To change your vote, select 'Click here to change your vote' and press a different option to override.





To view meeting documents select the 'Documents' icon and choose the document you wish to view.



FOR ASSISTANCE