### Artwork Style Graphic Design


#### Okay art

### WHAT DO WE WANT?

Students who have to explain their art for you to understand it.

Students who either have artistic skills or they don't.

Good art Students who can communicate clearly through their art. Students who develop their knowledge and skills over time.





# But I want my students to feel good about themselves!

It feels great to be given a challenge and succeed! Students can learn AND gain confidence AND feel successful AND we can have it all.

### I'm in. What's my next step?

Hold students accountable for their learning in the arts. Hold yourself accountable for teaching them.

### **Graphic Design Components**





### graphics



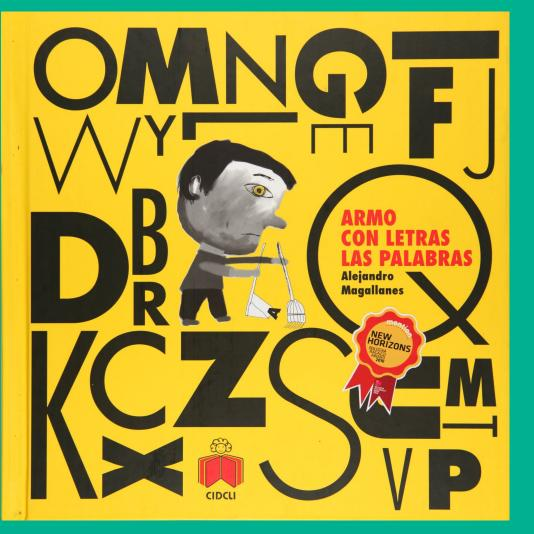
# Colors Fonts Fonts

### Lines

### Patterns

## Illustrations Shapes





## DO NOT FIT




a <mark>/ 6</mark>






Just because you like those shoes, it doesn't mean that they go with your outfit.

Maximalism is hard and takes a long time. Big images. Few words. Keep It Simple. Everything should be intentional.





Requirements Photo Text Graphic Compositional strategy Made on Spark

## Apply what you've learned Advanced Spark techniques **Compositional strategies** Consistent style choices This should be your best work of the week. Idea clarity

### What do I do?

- 1. Create strong idea using brainstorming template.
- 2. Find/create elements to use in the design.
- 3. Create 4 sketches using different compositions.
- 4. Get feedback and choose strongest composition.
- 5. Finalize design and upload to class deck.