

## TORONTO INTERNATIONAL

## INDUSTRY CENTRE AT THE HYATT REGENCY VISUAL GUIDE

# Industry Centre at the Hyatt Regency Visual Guide

#### Location

370 King Street West, Toronto, ON M5V 1J9

#### **Closest intersection**

King St. W and Peter St.



Figure 1: A map of downtown Toronto with the Hyatt Regency at King St. W. and Peter St., with Adelaide St. W. to the north

## **General information**

- Outside food and drink is permitted but discouraged.
- Water stations located on Mezzanine level for attendees.

## **Routes of arrival**

\*Please see Festival Street closures



#### Subway

The Hyatt Regency is located nearest to St. Andrew subway station on Line 1. It is a 7-minute or 550 m walk from the subway.



#### Streetcar or bus

The King streetcar (Route 504) stops at the corner of King Street & John Street, in front of TIFF Bell Lightbox. It is a 2-minute walk from this stop.



#### GO Transit or Via Rail

It is a 19-minute or 1.4 km walk via the PATH from Union Station



#### Driving

Underground paid parking available at:

 GoPark, 5 Widmer St. There is an elevator in the parking garage to street level near King St. W. and John St.

## The entrance and lobby




Figure 2: A photograph of the entrance along King St. W.

- To access the main hotel lobby there is a set of steps, but there is also an elevator to the left of the stairs for those with accessibility needs.
  - The Hyatt recommends the roundabout entrance on Widmer St. for those with mobility devices or accessibility needs.
  - Please note\* vehicles frequent the Widmer St. entrance. The ground surface is made up of uneven concrete tiling, and the incline to the entrance may be steep for those in a manual wheelchair.
- There are currently no tactile colour-contrast cane detection tiles or truncated domes at the entrance or drop-off areas.




Figure 3: A photograph of the entrance ramp along Widmer St.



Figure 4: A photograph of the sliding door on Widmer St.

### Access to ballrooms

- There are escalators up to Mezzanine Floor and Stairs to Lower Level.
  - The stairs are in between the escalators, to the left when facing the entrance moves downward, and to the right when facing the entrance moves upward.
  - There are elevators available to access both floors.



Figure 5: A photograph of stairs leading to the lower level.



Figure 6: A photograph of escalators.

- Rooms used include Regency & King Ballrooms (Mezzanine Level) and Conference Centre rooms and Family Room (Lower Level).
  - Seating areas available in both ballrooms

### Accessibility services and devices available:

On a first come, first served basis and upon request:

- FM Systems
- Pocket Talkers (personal sound amplifier)
- Raised Seating Platforms
- Walkers
- Walking Canes
- Wheelchairs

## Washrooms

• Accessible washrooms are located on Lower, Ground, and Mezzanine levels of the hotel.

#### Mezzanine accessible washroom

Gender Neutral	Yes	Single Washroom
Sensored Flushing	No	
Sensored Faucets	No	
Automatic soap dispensers	No	
Sensored hand dryer or paper towel	Yes	
Change Tables	Yes	




Figure 6: A photograph of the mezzanine accessible washroom at the Hyatt Regency.



Figure 7: A photograph of the secondary angle of the mezzanine accessible washroom at the Hyatt. There is a toilet to the left and sink to the right

#### Mezzanine washrooms

Gender Neutral	No	
Sensored Flushing	Yes	
Sensored Faucets	Yes	
Automatic soap dispensers	Yes	
Sensored hand dryer or paper towel	Yes	
Change Tables	Partial – See Notes	Change table in accessible washroom and in Family Room on Lower Level