AIR SERVICE REPORT

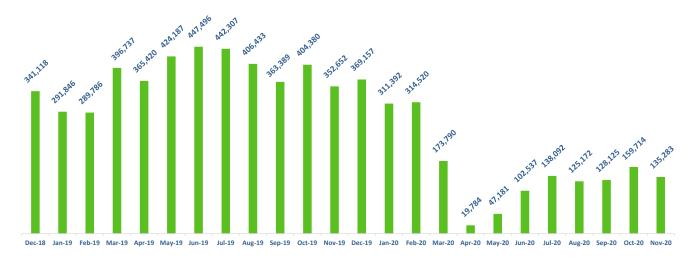
Kenton County Airport Board

DECEMBER 21, 2020



Cincinnati/Northern Kentucky International Airport Air Service Report November 2020

Passenger Enplanements



Comments:

- Total enplanements for November 2020 were 135,283, a decrease of 61.6 percent year-over-year compared to the enplanements in November 2019 of 352,652.
- Year to date total enplanements are down 60.4 percent compared to 2019.

Passenger Carrier Enplanements

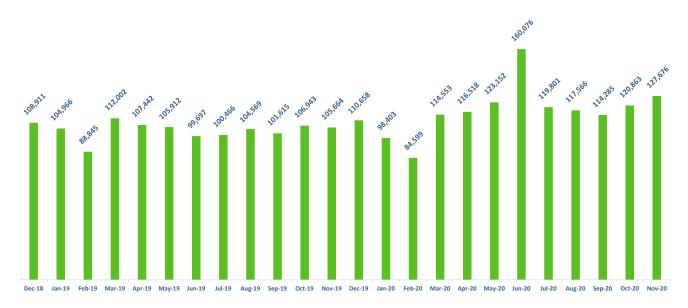
November 2020	Enplaned Passengers			
	Monthly	% '20 vs '19	YTD	% '20 vs '19
Air Canada	-	-100.0%	5,090	-83.1%
American	21,649	-59.3%	284,226	-51.6%
Delta	42,246	-73.3%	589,476	-69.0%
United	15,861	-59.8%	153,525	-66.6%
Allegiant	24,485	-32.9%	296,136	-38.9%
Frontier	20,768	-46.2%	211,091	-50.4%
Southwest	10,006	-55.2%	112,349	-59.6%
Other Scheduled Flights	0	-100.0%	1,259	-85.1%
Non-Scheduled Flights	268	-80.3%	2,438	-80.4%
Total	135,283	-61.6%	1,655,590	-60.4%

Comments:

- Scheduled daily departures ranged in number from a low of 46 on Wednesdays to a high of 96 on Sundays. On average, CVG had 74 scheduled daily departures in November.
- Nonstop Cities In November, airlines offered nonstop scheduled service to 38 domestic destinations. International destinations were suspended in November due to COVID-19.

Cincinnati/Northern Kentucky International Airport Air Service Report November 2020

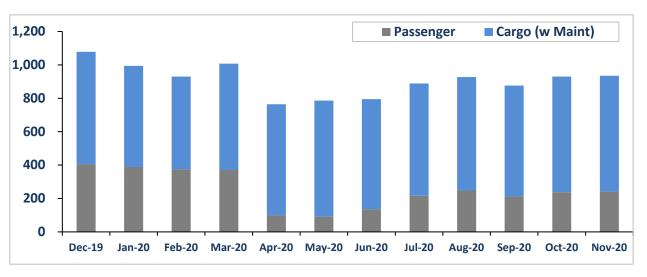
Cargo Volume



Comments:

- Total cargo in the month of November 2020 was 127,676 tons compared to November 2019 tonnage of 105,664, an increase of 20.8 percent.
- Year to date cargo tonnage is up 14.0 percent compared to November 2019.

Landed Weight



Comments:

- Landed weight from passenger operations in the month of November 2020 decreased 41.5 percent to 241.7 million pounds compared to 413.3 million pounds in November 2019.
- Landed weight from cargo operations in the month of November 2020 increased 9.0 percent to 693.3 million pounds compared to 635.9 million pounds in November 2019.