
DATA EQUITY: A Comparative Health Analysis of Weld, Boulder, and Larimer Counties



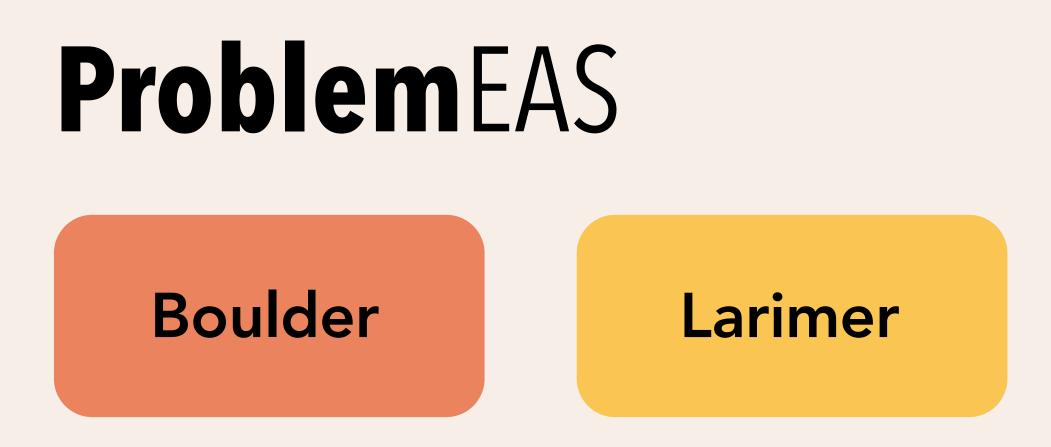


OVERVIEW


• PEAS

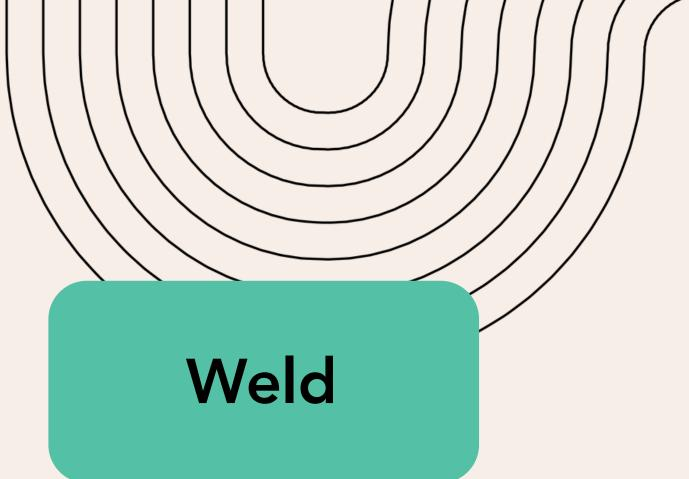
- Problem
- Evidence
- Analysis
- Solution
- LGBTQ+ Proportions Across Regions
- Gaps in Weld County Youth Data
- Barriers
- Conclusion





What are the differences in the SDoH across counties?






PevidenceAS

- Equity Data Navigator
 - Rocky Mountain Equality (RMEQ) 2024 Demographic data
 - Colorado Health Institute (CHI) Colorado Health Access Survey (CHAS)
 - RMEQ & CHI Study "Gays, Theys, & LPHAs" Gallup 0

PEAnalysisS

- Across Weld, Boulder, and Larimer counties...
 - Housing access is a consistent issue across all counties
- In Boulder and Weld counties...
 - Social context is an issue
- In Weld County...
 - Education, environment, and food are below the average





PEASolution

Tailored efforts to address the below average outcomes


across the counties we serve works towards health

equity for LGBTQ+ Coloradans broadly





LGBTQ+ DEMOGRAPHICS Across CO Regions



3.9%

Weld



r





AVAILABLE LGBTQ+ DATA Across CO Regions

Boulder

- Adult (CHAS)
- Youth (HKCS)

Larimer


- Adult (CHAS)
- Youth (HKCS)

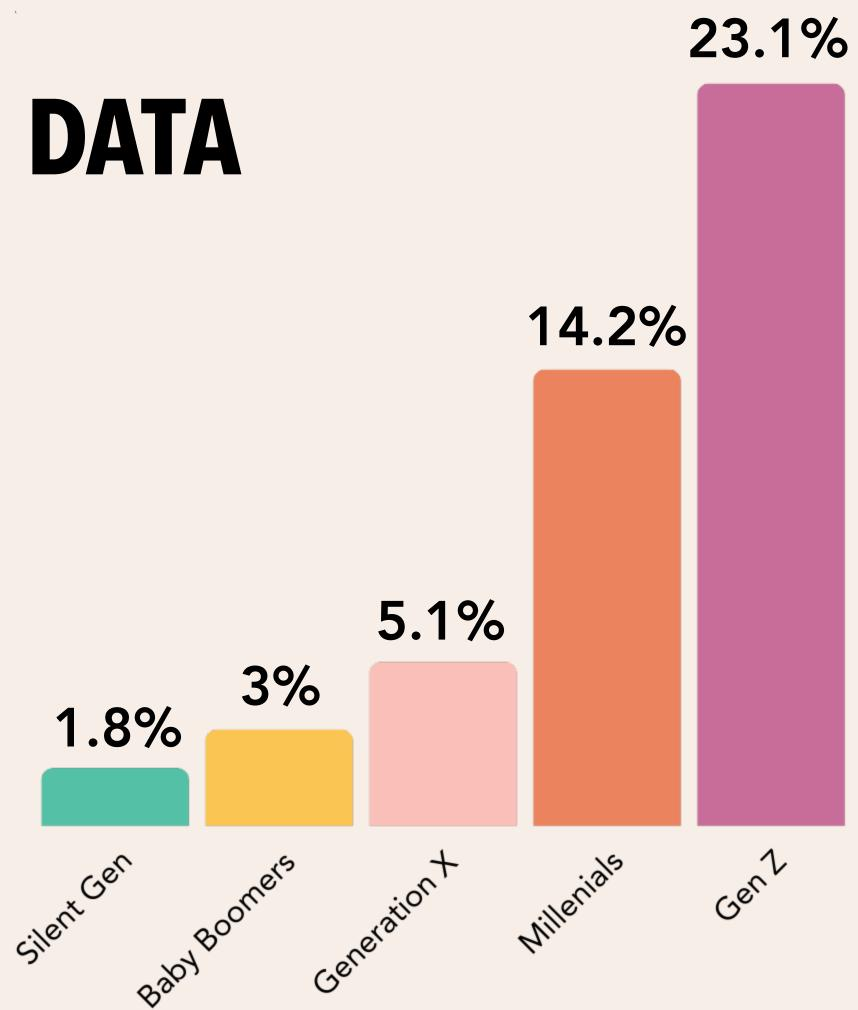
Weld

- Adult (CHAS)
- No HKCS youth data

TRENDS IN LGBTQ+ DATA


• Overall average is 9.3%






SPECULATIVE STATS On Weld Youth Data

- Identify as LGBTQ+ higher than the CHAS proportion (3.9%)
- RMEQ 2024 Demographic Data:
 - 9.8% of unique individuals served by our youth
 - programming in 2024 are from Weld County




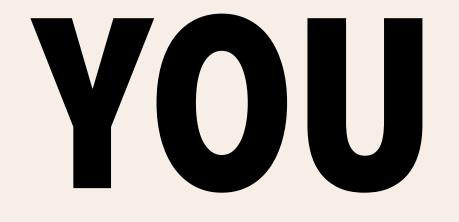
BARRIERSSTIGMA, FEAR, AND MISTRUST



CONCLUSION

- LGBTQ+ demographic distribution varies.
- Stigma, fear, and mistrustcontinue to hinder access to care.
- Data specific to LGBTQ+ populations remains limited.
- Needed: further research, advocacy efforts, and expanded resources.





ROCKY CURICULATING





