

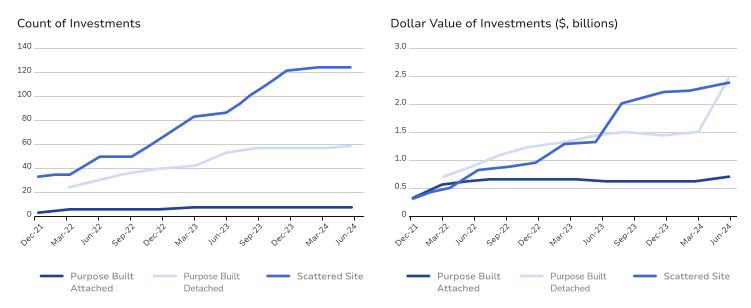
Expanded NPI Shines a Light on Single-Family Rental

The National Council of Real Estate Investment Fiduciaries' (NCREIF) recent launch of the Expanded NCREIF Property Index (Expanded NPI) gives institutional private equity real estate investors greater insight into the property sectors and subtypes that are actively being invested in. Moving beyond the headline data for Apartment, Industrial, Office, Retail, and Hotel in the legacy NPI, the Expanded NPI's main property types include Industrial, Office, Other, Residential, Retail, Self-Storage, Senior Housing, and Hotels with an array of subtypes and clusters underlying those main property sectors. Noteworthy for single-family rental (SFR) investors is that the Residential sector includes Apartment, Student Housing, Manufactured Housing, and SFR subtypes. SFR is broken out into three design clusters: Purpose Built Attached (Attached), Purpose Built Detached (Detached), and Scattered Site (Scattered).

The Attached and Detached clusters are composed of SFR communities with attached or detached single-family homes. Scattered includes homes that are not part of a single community and are aggregated to a geographic level no greater than metropolitan statistical area or division. In the second quarter of 2024, NCREIF members submitted performance data for 190 SFR investments that qualified for reporting in the Expanded NPI. These investments totaled over \$5.4 billion in market value.

The charts below detail the count and market value of SFR investments by design cluster. Scattered dominates by investment count but is modestly exceeded by Detached in market value. To date, NCREIF members are reporting more limited investment in the Attached cluster

Scattered Site & Purpose Built Detached Dominate SFR Investments Reported To NCREIF



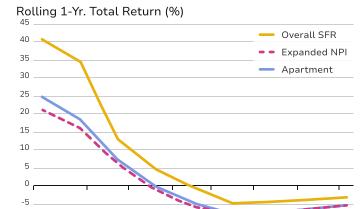
Source: National Council of Real Estate Investment Fiduciaries (NCREIF), Roofstock Research

© 2024 Roofstock Inc.

Within SFR, Scattered has been the best-performing cluster, posting a slightly positive return over the past year. Detached has not been that far behind, holding up materially better than the Apartment sector. Attached has been the notable underperformer in the segment, it is also by far the smallest component of NCREIF SFR so there is sure to be heightened volatility here. With nine investments totaling \$650 million, the Attached cluster can easily be skewed by the idiosyncratic performance of a few of the underlying communities. Poor location selection and home design can drag down performance and purpose built SFR communities are sometimes designed more like horizontal multifamily projects in terms of home size and layout. This can cause a property to be more susceptible to localized oversupply of apartments in addition to other challenges.

Over the long-term, single-family supply shortages and affordability challenges, coupled with favorable demographic trends should lead to strong relative performance for SFR. Home values in the owner-occupier market can be a bellwether here and home values have historically been resilient to economic downturns and appreciated faster than inflation. Additionally, the public markets can give us some insight into long-term historical performance by the sector. Per data from NAREIT through July 2024, single-family REITs have posted an 11.9% average annual return since December of 2015, trailing only industrial REITs. Apartment REITs averaged just a 5.4% annual return during that period.

SFR Has Outperformed the Expanded NPI & Apartment Sector



Source: National Council of Real Estate Investment Fiduciaries (NCREIF), Roofstock Research

Sep-23

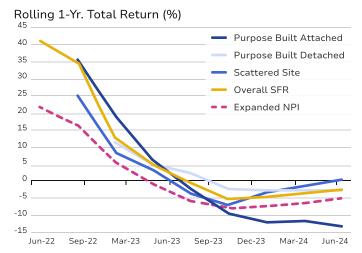
Dec-23

Jun-23

Mar-23

Jun-22

Scattered SFR Generated a Slightly Positive Return Over the Past Year



Source: National Council of Real Estate Investment Fiduciaries (NCREIF), Roofstock Research

To receive future Roofstock Research publications in your inbox, subscribe here.

This information is intended for educational purposes only and is not financial, investment, legal, or tax advice. Roofstock is not your advisor or agent. Please consult your own advisor for guidance. Although Roofstock provides information it believes to be accurate, Roofstock makes no representations or warranties about the accuracy or completeness of the information contained in this article.

© 2024 Roofstock Inc.