

Table of Contents



Introduction 3

Conclusion 26

Research Methodology 27



Pandemic Ripple Effects: Digital Shifts, but Inequities Persist



Care Teams Are Addressing Holistic Patient Needs



Providers and Pharmacists Need the Right Data to Better Help Patients



Opportunities for Patient and Care Team Communications



Considerations for Complex Medication Access

OUR SURVEYS

The CoverMyMeds 2021 suite of surveys helps tell the story of medication access in the United States from multiple perspectives of the healthcare network. From symptoms to solution, patients' best way forward to healthier lives vary by environment, social and financial security and even the resources available to their care team members.

Patients


illuminate perspectives on medication access over the past year, inclusive of obstacles, successes and lifestyle considerations.

Providers

give an idea of what patient interactions look like and how current technology allows them to address holistic patient needs — and what needed data may be missing from current workflows.

Pharmacists

weighed in on their changing task load over the last two years as well as current and needed resources to continue serving in an elevated role on the patient care team.



3 | Medication Access Report © 2022 CoverMyMeds LLC.



Pandemic Ripple Effects: Digital Shifts, But Inequities Persist



Patients faced healthcare access delays and mental health challenges in 2021

The effects of the COVID-19 pandemic took a toll on physical health and mental wellness. From medication access to urgent care, here's how patients were affected over the past 12 months.



Missed or delayed appointments included urgent, emergency and preventative care

Visits delayed or forgone over the last 12 months:



n = 1.000

Respondents could select all reasons that applied

The majority of patients reported delays for primary care and specialist appointments but nearly 1 in 3 patients avoided or delayed urgent care and 1 in 5 emergency room care.

16% of patients delayed or missed preventative care appointments, where diseases and conditions can be caught in earlier stages.

Source: CoverMyMeds Patient Survey, 2021 ©2022 CoverMyMeds LLC


Patients and care team members felt the strain of the pandemic

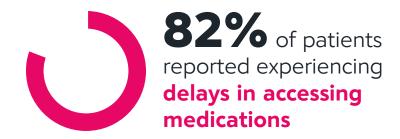
Patients experienced worsening states of mind

Over the last 12 months:

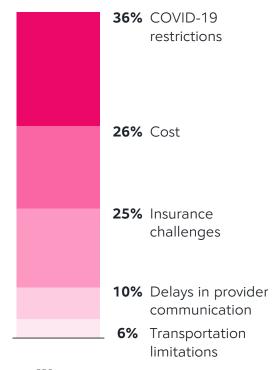
66% of patients experienced an increased level of anxiety, depression, and/or insomnia

54% of patients started taking a prescription medication for their anxiety, depression, and/or insomnia





For patients who experienced medication delays, the reasons they cited were:



n = 820 Respondents could select all reasons that applied

Source: CoverMyMeds Patient Survey, 2021

6 | Medication Access Report © 2022 CoverMyMeds LLC.

More patients are making sacrifices to afford medications

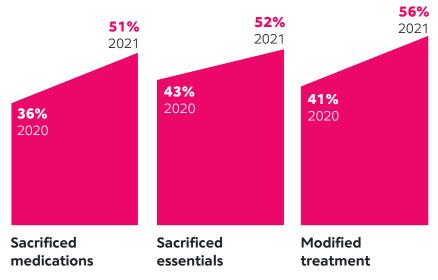
The COVID-19 pandemic threw open the curtains on unaddressed patient inequities and vulnerabilities, some of which worsened over the last 12 months.

Many patients made difficult decisions this year that may have affected their health and safety.



79% of patients have gone to pick up their prescription and found out it **cost more than they expected,** up from 67% a year ago.

Compared to 2020, more patients made sacrifices related to their medications and essential items in 2021



n = 1,000

90% of patients in the last 12 months said they took proactive steps to better afford their medications:

Patients are reaching out to care teams and biopharma for affordability answers

Talked to my provider about affordability options 49%

Talked to my pharmacist about affordability options

44%

Used a cash discount card

38%

Used a copay card/coupon from the biopharma company

38%

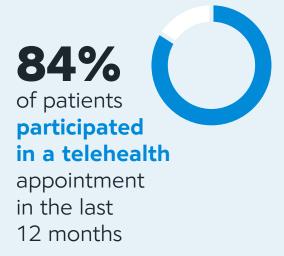
Enrolled in a patient assistance program

12%

Patients embraced digital healthcare

Patients are now accessing healthcare more digitally with a wider range of options for care and medications, though the industry has work to do to ensure patients have equitable access to digital resources.

After soaring in 2020, telehealth use settled down since office visits returned, but virtual healthcare access is here to stay. Here's how it's being used and by whom.



n = 1,000

Most patients used telehealth with established providers

Provider seen by patients who participated in telehealth:

55%	Primary care provider
48%	Specialist provider
3%	Provider they had not yet met

Patients are using telehealth by choice for speed and convenience

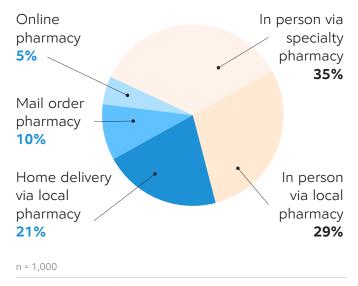
When asked why they chose to participate in a telehealth appointment patients said.

a telenealth appointment, patients said:		● 2020	• 2021
Prevent the spread of COVID-19	• •	70%	75%
Convenience	• •	56%	66%
Reduced wait time	•	34%	60%
Cost	• •	24%	45%
More control over my healthcare	• •	22%	37%
Provider not seeing patients in person	•	40%	13%

n = 841 | Respondents could select all answers that applied

Source: CoverMyMeds Provider Surveys, 2020 and 2021

Patients exercised choice in how they receive their medications, including remote resources



Source: CoverMyMeds Patient Survey, 2021

36%

of patients said they are most often using mail order, home delivery or online pharmacies to receive their medication

Patients can access and easily share medical records

With momentum toward more digital patient records and communication, most patients have electronic access to their clinical data and are able to share it.



90%

of patients said they have electronic access to medical labs, tests, data, etc.


86%

can easily share this data with providers, specialists and pharmacists

10 | Medication Access Report © 2022 CoverMyMeds LLC.



Care Teams Are Addressing *Holistic* Patient Needs

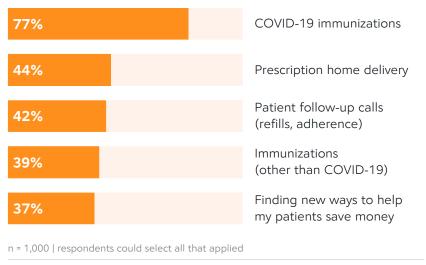


Pharmacists are a *more* prominent part of the patient care team

In addition to advising patients on unexpected prescription costs and providing vaccination and testing services, here's how pharmacists are expanding their roles as care providers.



Pharmacists have taken on new responsibilities since the COVID-19 pandemic



Source: CoverMyMeds Pharmacist Survey, 2021

©2022 CoverMvMeds LLC

Patients relied more on pharmacists in the last 12 months than before

52%

feel their relationship with their pharmacists has changed

37%

for information related to their condition and medication

36%

to explain benefit and payment options for medication

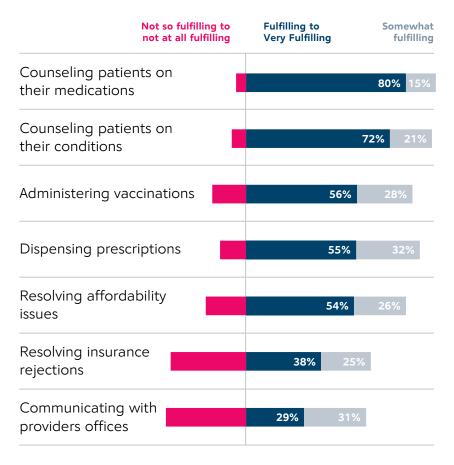
16%

for services unrelated to their medication (immunizations or testing)

n = 1,000

Pharmacists find the most fulfillment in patient counseling tasks

As a growing part of the patient care team, pharmacists find fulfillment in tasks that allow them to practice at the top of their license



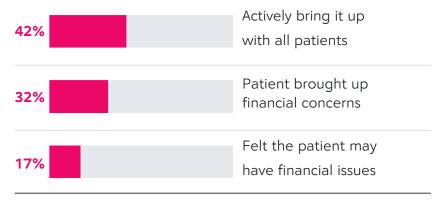
n = 1,000 | Respondents could select all answers that applied

Source: CoverMyMeds Pharmacist Survey, 2021 ©2022 CoverMyMeds LLC

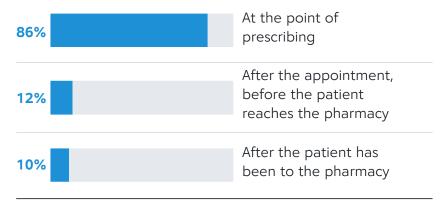
Providers are holding timely medication conversations

Having real-time access to benefit and medication information allows providers to help patients make informed decisions about their prescriptions. Most providers are willing to talk about medication affordability but not all bring it up with every patient

Why providers bring up affordability with patients



When providers discuss affordability with patients



n = 1,000 | respondents could select all that applied

Source: CoverMyMeds Provider Survey, 2021 ©2022 CoverMyMeds LLC



Providers and Pharmacists Need The Right Data To Better Help **Patients**

When medications become unaffordable, patients lean on their providers and pharmacists for answers to affordability questions. This is why it's critical for care teams to have patient-specific benefit and out-of-pocket cost information within workflow to help provide equitable medication access for all patients.



Providers need actionable data at the point of prescribing

Real-time medication information and affordability options at the point of prescribing can help improve the overall quality of care.



83% of providers have access to medication-specific information within their EHR



73% of providers have access to formulary alternative information within their EHR



23% of providers can surface medication cash price information within their EHR

Many providers don't have the most valuable prescribing features or patient data in their EHR/EMR

% providers without feature in EHR/EMR		MOST VALUABLE
74%	Plan-specific cost	1 (25%)
77%	Patient deductible information	2 (16%)
43%	Plan formulary alternatives	3 (15%)
72%	Pharmacy specific pricing	4 (15%)
88%	Biopharma coupons/cards	5 (13%)

Answers below 10% not shown

% providers without data in EHR/EMR		MOST VALUABLE
75%	Patient-specific benefit information	1 (43%)
86%	Literacy	2 (13%)
92%	Transportation access	3 (10%)
75%	Domestic environment	4 (7%)
93%	Household income	5 (6%)


Answers below 5% not shown

n = 1,000 Respondents selected all that applied Respondents selected most valuable

 16 | Medication Access Report
 Source: CoverMyMeds Provider Survey, 2021
 ©2022 CoverMyMeds LLC

Technology could help pharmacists find time

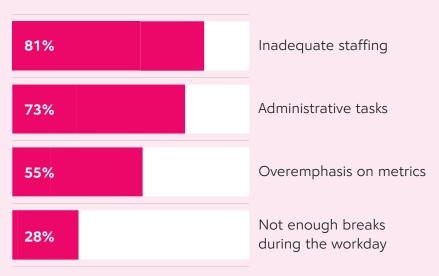
Pharmacists with limited time can benefit from technology that frees them from manually completing tasks that can be automated. Level of agreement with the statement 'Most days, I feel I have adequate time to complete my job effectively'



Neutral not shown = 16%

54% of pharmacists felt they didn't have enough time to adequately complete their job

Among the reasons why pharmacists felt they didn't have time to adequately complete their job:



n = 1,000 | respondents could select all that applied

Pharmacists need patient-specific benefit data to support patients

Patients are often leaning on pharmacists for help with affordability and benefit questions. Many pharmacists don't have this information in workflow, creating delays and inefficiencies.



64% of providers don't have patient-specific benefit information in their pharmacy system

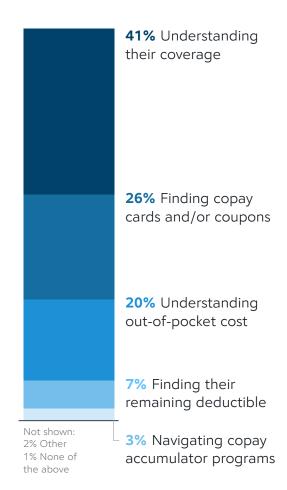


35% of providers use tools outside their pharmacy system to look up benefit information

84%

of pharmacists are helping patients with benefit information in a given week

When asked the benefit-related tasks they spend the most amount of time helping patients with pharmacists responded:



n = 1,000 | respondents could select all that applied

Source: CoverMyMeds Provider Survey, 2021 ©2022 CoverMyMeds LLC

21% of pharmacists listed checking PA status as the most valuable task they can't currently complete within their pharmacy system — the most-selected of all tasks.

Many pharmacists don't have the most valuable tasks or patient data in their pharmacy system

% pharmacists without task in pharmacy system		MOST VALUABLE
46%	Check status of PA requests	1 (21%)
57%	Surface formulary alternatives	2 (19%)
46%	Communicate with insurance companies	3 (15%)
41%	Insurance rejection support	4 (11%)
59%	Biopharma coupons/cards	5 (10%)
% pharmacists with 64%	Patient-specific benefit information	MOST VALUABLE 1 (30%)
32%	Complete medication history	(30%) 2 (19%)
70%	Lab results	3 (18%)
40%	Diagnoses	4 (17%)
38%	Immunization history	5 (6%)
Answers below 5% not shown $ n = 1,000 $	Respondents selected all that Respondents selected most	
Source: CoverMvMeds Pharma	acist Survey 2021 ©2022 Cove	erMvMeds I I C

Source: CoverMyMeds Pharmacist Survey, 2021 ©2022 CoverMyMeds LLC

Technology can help improve the PA process

In-workflow technology solutions automate and simplify the prior authorization (PA) process, which can help patients get medications faster.



21% of patients experienced a delay in receiving medication over the last 12 months due to insurance processes

Most providers complete PAs retrospectively, after the pharmacy indicates one is needed, which delays time to therapy for patients

When providers are submitting PA requests

71%	After the pharmacy notifies us
25%	After EHR notification at the point of prescribing
24%	After a patient notifies us
8%	Before notfication at the point of prescribing

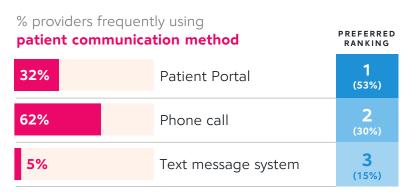
How providers are submitting PA requests

46%	Online portal or website
28%	By fax
26%	By phone
16%	Through my EHR/EMR



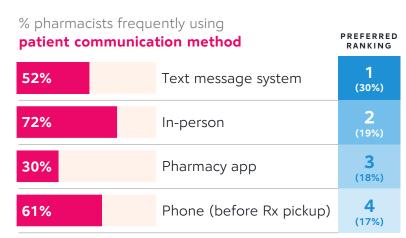
Providers and pharmacists prefer digital communication with patients

Care teams, experiencing staffing shortages and a strained healthcare system, would prefer to communicate with patients digitally, through asynchronous methods.



Other = 1% not shown

Outside of appointments, most providers are communicating with patients through phone calls, but many would prefer digital communication methods.



Other = 1% not shown

While most pharmacists are doing their communications with patients while they're in front of them at the pharmacy, given any choice, pharmacists prefer digital communication.

> Respondents selected all that applied Respondents selected preferred method



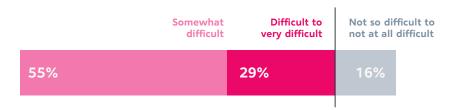
Considerations for Complex Medication Access

Starting patients on specialty medications can be challenging and time consuming for both providers and patients. Providers want complete, transparent access to patient benefit information and medication affordability options when prescribing complex therapies.

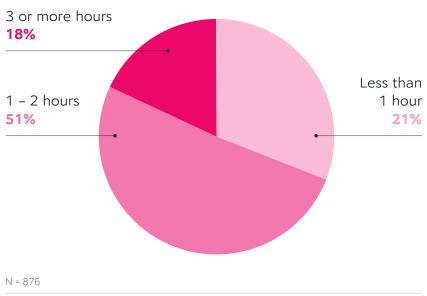


Providers experience difficulty starting patients on complex medications

84% of providers experience some level of difficulty starting patients on complex medications



Most providers are spending at least an hour per patient when starting them on complex therapies



24 | Medication Access Report Source: CoverMyMeds Provider Survey, 2021 ©2022 CoverMyMeds LLC

Technology could help support providers and speed the specialty medication process for patients

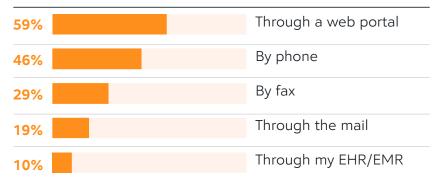


49% of providers felt they didn't have necessary benefit information they need to start patients on specialty/complex therapies

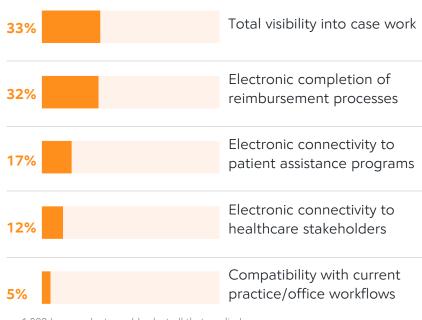


61% of providers said they interact with patient support services for complex/specialty medications

Many providers still use manual methods to enroll patients in patient support services



In a specialty support platform, providers value automation and transparency



n = 1,000 | respondents could select all that applied

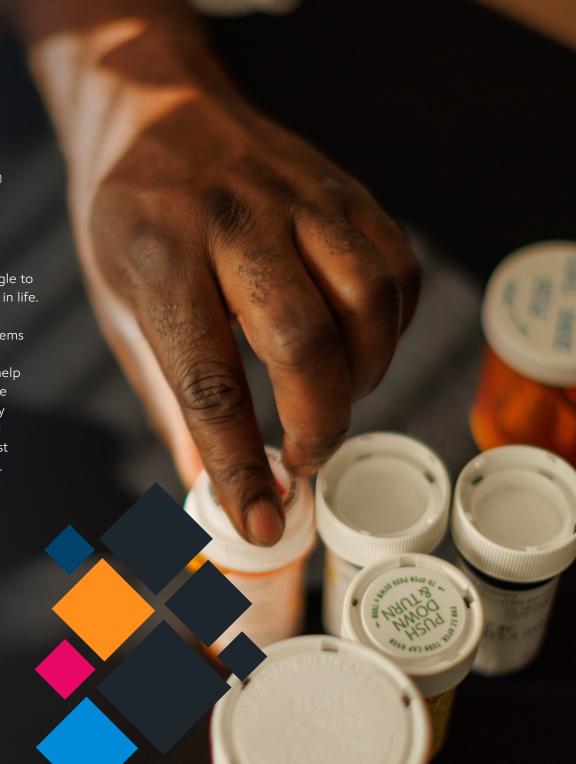
CONCLUSION

Momentum generated in 2021 has drastically shifted and diversified the ways patients receive their medication and their healthcare in general.

The COVID-19 pandemic forced an acceleration of change toward less manual, and more technology-supported interactions, yet some patients still struggle to find equity in healthcare on top of other challenges in life.

By embracing interoperable technology, health systems and healthcare leaders could help providers and pharmacists better address patients holistically, to help improve patients access, affordability and adherence challenges. Stakeholder commitment to data fluidity and improved workflows can help the industry build on patient-centered momentum gained over the last two years, instead of retreating to its previous state.

The convergence of technology can help shift from reactive sick care to proactive healthcare, create opportunities at every part of the patient journey to advance outcomes, develop an affordable medication plan and sustain adherence so patients can continue to live their healthiest lives.



RESEARCH METHODOLOGY

All surveys were conducted in September 2021 and participants were asked to voluntarily give perspectives from the previous 12 months. The survey results mentioned herein are results that were compiled from all participants who agreed to participate in the CoverMyMeds' surveys.

Patient Survey

The patient survey leveraged Snow Companies to better reach patients with diseases more likely to take specialty medications. Of participants surveyed, 40 percent were patients living with a chronic condition, 40 percent were patients with an acute condition over the last 12 months and 20 percent were caregivers. Patients represented the general population, including age, race, insurance type and area of living demographics.

Provider Survey

The provider survey was conducted through SurveyHealthcare Globus and included roles of physician, nurse practitioner, nurse, physician assistant and medical assistant. Provider areas of medicine were representative of CoverMyMeds user segmentations, including 24 different specialties.

Pharmacist Survey

The pharmacist survey was also conducted through SurveyHealthcare Globus and included roles of pharmacist-in-charge, staff pharmacist, clinical pharmacist, clinical pharmacy manager, pharmacy technician, infusion pharmacist and pharmacy intern. Work settings represented chain retail, hospital, independent retail, specialty and small representations from infusion, health system affiliated, long-term care facility, provider office and mail-order pharmacies.