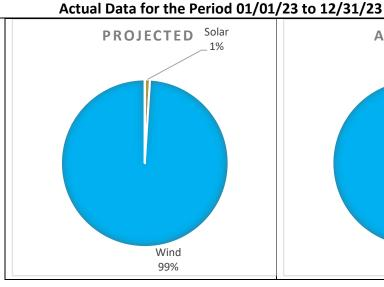
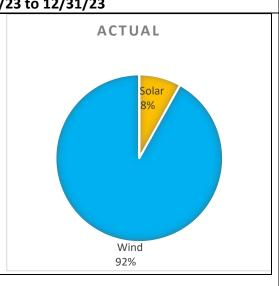
## Environmental Disclosure Information – Quarterly Comparisons CleanChoice Energy, Inc. Projected Data for the 2023 Calendar Year

Generation
Resource
Mix A comparison
between the
sources of
generation
projected to be
used to generate
this product and
the actual
resources used
during this period.





Liiviioiiiiciitai
Characteristics-
A description of
the characteristics
associated with
each possible
generation
resource.

**Environmental** 

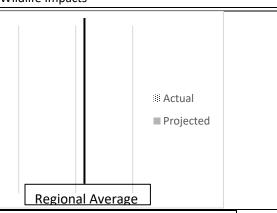
Biomass Power	Air Emissions and Solid Waste
Coal Power	Air Emissions and Solid Waste
Hydro Power	Wildlife Impacts
Natural Gas Power	Air Emissions and Solid Waste
Nuclear Power	Radioactive Waste
Oil Power	Air Emissions and Solid Waste
Other Sources	Unknown Impacts
Solar Power	No Significant Impacts
Unknown Purchased Resources	Unknown Impacts
Wind Power	Wildlife Impacts

## Air Emissions – Product-specific projected and actual air emissions for this period compared to the regional average air emissions.

Carbon Dioxide

Nitrogen Oxides

Sulphur Dioxides



Radioactive		
Waste –		
Radioactive waste		
associated with		
the product.		

Туре:	Quantity:	
High-Level Radioactive Waste	Unknown	Lbs./1,000 kWh
Low-Level Radioactive Waste	Unknown	Ft³/1,000 kWh

With in-depth analysis, the environmental characteristics of any form of electric generation will reveal benefits as well as costs. For further information, contact CleanChoice Energy, Inc. at <a href="https://cleanchoiceenergy.com">https://cleanchoiceenergy.com</a> or by phone at (888) 444-9452.