

by PRIMIENCE




Glossy Maple Orange

Radiant orange brightens the complexion. Creamy Peach adds a dash of sophisticated femininity for a versatile look.

Daydream Milk Tea

Milk-tea coloring contrasts with the sleek, sharp, face-framing cut for a sophisticated, elegant vibe.



High & Low Sunset


Full-head application of Charcoal Gray and Cacao Brown, finished with Apricot coloring around the face and bangs tips creates a wholly unique design.





Grayish Ice Blue

Subtle grayish-blue amplifies the existing color. The muted tone allows for a color design adaptable to a wide range of fashion styles.





Crystal Clear Greige

Bleaching and toning technique creates a color balance neither too ashy nor too gray that brightens the complexion and compliments any outfit.

Dramatic Dawn Pink

Pink highlights on face-framing sections soften sharps lines for a gentler appearance.





Classy Sweet Pink

Smokey pink is combined with a high layer cut for an elegant and unique look.

STYLE 1 : Glossy Maple Orange

Before













STYLE 3 : High & Low Sunset











SCAN for Detail Recipes

STYLE 5 : Crystal Crear Greige

STYLE 6 : Dramatic Dawn Pink

After

After

Before

Before



IB



STYLE 4 : Graysh Ice Blue







COLOR CHART





ULTIST Global Creator MINX / Hitomi Matsushita

[STYLE 1, 4]

Vibrant orange, and muted beige and blue combinations are perfect for Autumn/Winter trends. The designs allow you to enjoy the color contrasts and have fun with different styles.

Blunt bob

Priority when Styling Tailoring the style to the tastes and mood of each client

Priority in the Salon Helping the client relax and listening carefully to their needs to create the style they want, in a cut that can be easily styled at home.

ULTIST Global Creator ABBEY / Misaki Yamashiro

[STYLE 5]

I went with luminous shades like milk-tea beige and pink beige to complement the darker tones of Autumn/Winter fashion, lifting the overall look.



Korean-style face framing layers in medium to long cuts

Priority when Styling

Using long bangs to frame and soften the face line, while adapting the style to the client's figure and face.

Priority in the Salon Providing advice to help clients achieve their ideal look in a style that suits and making sure the client knows how to style their hair to recreate the look at home.



Grand Prix and Creators Prize (Taiwan winner) of ULTIST Global Posting Campaign

UN salon / Rita

[STYLE 2, 3, 6, 7]

I created styles that use layers and color graduation to lighten, and block coloring for contrast. I kept the looks bright and casual, yet designed each to be distinctively unique.

Signature Cut	Low-layered short hair, Japanese-style smokey tones, and coloring techniques including balayage, highlights and blocking.
Priority when Styling	Creating easy-to-manage, natural styles that meet client's needs, while ensuring an exceptional client experience down to the tiniest detail.
Priority in the Salon	Making clients feel as comfortable and as welcome as a friend, and helping them not only achieve the look they want, but also discover a new self.





2022.11.1 - 2023.2.28

ULTIST Global Posting Campaign have held as an online photo contest for all stylists using ULTIST hair color products in Asia pacific regions. All postings have been evaluated carefully by ULTIST Global Creators. We would like to express our appreciation to all participants from bottom of our hearts.

WINNERS

Prize	Stylist	() Instagram account	
Grand Prix and Creators Prize Taiwan winner	Rita	@un_rita155	
Creator Prize Korean winner	Kyoyoung Kim	@ddaogl	
Creator Prize from Hong Kong	Jeff Fung	@jefffung_wiiborn	
Special Jury Award Hong Kong winner	Jamen	@jamenx	/////

BEHIND THE SCENE





PRODUCTS



ULTIST COLOR CREAM

A hair color with a breakthrough concept. Enjoy solid color with continuous shine*.

[9 Shades 52 Colors] 80g *COLOR-in-CORE TECHNOLOGY



ULTIST ESSENCE DROP

Exclusive treatment from ULTIST. Achieve continuously beautiful hair color while restarting the loss of hair intensity.

60mL, 200mL

Shiseido Professional Inc.

Harbor one building 4F, Higashi-Shinagawa 2-5-5, Shinagawa-ku, Tokyo 104-0002 TEL +81-3-5769-6400 FAX +81-3-3471-2380 https://www.shiseido-professional.com



