

DOC064606.0 - 07.12.2022



Multimec MF 100 CN-IV

Normet reserves the right to change this specification without further notice



INTRODUCTION

DOC064606.0 - 07.12.2022

Normet Multimec system provides an innovative, multipurpose solution for logistics at mines and tunnel construction sites, allowing the operator to perform several jobs with just one machine.

MF 100 has a maximum payload of ten tonnes respectively. Multimec system consists of a series of cassette, each for a different purpose. With hydraulic operated cassette manipulator changing the cassette takes only couple of minutes.



POWER TRAIN

M-series China 4 units have powerful Deutz 6-cylinder 129 kW liquid cooled turbocharged engine.

Machine is equipped with Dana hydrodynamic transmission and planetary type axles which have hydraulically powered dual-circuit oil immersed multidisc service brakes. Moreover, axles have spring applied hydraulically released fail-safe -type parking/safety brake.

SAFETY AND USABILITY

Vehicle has an optional front axle suspension system, which improve safety, driving comfort and increases component lifetime.

Normet's FOPS and ROPS approved safety cabin provides superior visibility and comfortable compartment for the driver and the passenger. Cabin controls are easy and ergonomic to use, and the multifunctional display (MID) provides driving information (speed, RPM, temperatures, safety warnings & alarms etc.), which can be recorded for further analysis.

Enclosed cabin provides low noise level ensuring safe and comfortable driving.





NorSmart 2 electric system is designed for harsh underground environment. System consists of self-extinguishing wire harnesses with tinned wires, water tight conduits and all exposed components are minimum IP65 protection class. In addition, vehicle layout allows easy access to all service points, all daily checks can be done from the ground level.

Normet reserves the right to change this specification without further notice



TECHNICAL SPECIFICATION

DOC064606.0 - 07.12.2022

CASSETTE HANDLER

Carrying capacity 10 000 kg

ENGINE AND TRANSMISSION

Deutz TCD 6.1 L6, 129 kW/2200 rpm, CN-IV approved

Exhaust system:

Catalytic converter and DPF

Deutz TCD 6.1 CN-IV -engine and telemetry system, which fulfil the requirements of the China-IV emission regulation

Fuel tank capacity 110 I

Dana 24000 series powershift transmission

3 speeds forward and reverse 4-wheel drive

Manual gear selector

PERFORMANCE

Tramming speed (horizontal): 26 km/h

Lateral gradient for tramming (continuous) 4°

Longitudinal gradient for tramming (continuous)

Depending of machine configuration, lateral and longitudinal tramming gradient can temporarily be higher.

AXLES AND BRAKES

Load end axle:

Dana 123 series fixed

Engine end axle:

Dana 123 series

- +/- 8° oscillation
- Hydro-pneumatic suspension and +/– 8° oscillation

Service brake: hydraulically powered dual-circuit oil immersed multidisc brakes in both axles

Safety/Parking brake: spring applied hydraulically released failsafe -type brake

TYRES AND RIMS

Tyres:

- Nokian Tyres 12.00–20"
- o Bridgestone 12.00-20"

Rims:

- Standard rims
- NDT inspected rims

STEERING

Orbitrol type hydraulic frame steering

Frame articulation +/- 40°

HYDRAULIC SYSTEM

Variable displacement pump system: 190 bar, 135 l/min at 2200 rpm

Hydraulic oil tank capacity 110 I

24 VDC ELECTRICAL SYSTEM

Main switch:

- · Mechanical switch in battery box
- Electric switch with control in cabin and service switch in battery box
- Electric switch with control in cabin, start isolator and service switch in battery box

LED driving and indicator lights

LED work lights

LED side lights (left/right):

- White / White
- Green / Red
- o Red / Green

Warning LED light:

Color

9°

- Amber
- ∘ Blue
- Red
- Green (n/a with rotating light pattern)
- White (n/a with rotating light pattern)

Light pattern

- Strobe
- Rotating

Normet reserves the right to change this specification without further notice



DOC064606.0 - 07.12.2022

DRIVER'S COMPARTMENT

Cabin type:

- Open cabin FOPS/ROPS approved
- Enclosed cabin FOPS/ROPS approved with sliding rear window

Driver's seat and seat belt:

- Air suspended T-back seat with 3-point seat belt
- Air suspended heavy duty seat with 3-point seat belt

Seat belt safety interlock for driver:

- Warning indicator in display
- Safety brake application

Cabin door interlock switches with safety brake application

Passenger's seat:

- T-back seat with 3-point seat belt
- Heavy duty seat with 3-point seat belt
- o 2 person seat with fixed lap seat belts

Throttle and brake pedal layout:

- · Front and side facing pedals with seat swivel
- Front facing pedals

MACHINE CONNECTIVITY

- Machine connectivity hardware (WLAN/3G/4G/LTE)
- o Data lifetime license (Include connectivity hardware)
- Analytics lifetime license (Include connectivity hardware and data lifetime license)

TECHNICAL DOCUMENTATION

Standard documents:

Instruction manuals, hard copy 2 pcs:

English

Spare parts manuals, hard copy 2 pcs:

English

PDF manuals on USB-stick 2 pcs, includes instruction and spare parts manuals

Additional documentation:

- Extra hard copies of manuals
- Extra PDF manuals
- LinkOne WebView electronic manuals
- Other than standard language manuals

OTHER

Powder extinguisher:

- 6 kg
- ∘ 12 kg
- Ansul Sentry

Number of extinguishers:

- 1
- o 2

Painting and taping:

- · Standard painting and taping
- Painting and taping according to customer specifications

Text labels in:

- En
- Other language

Measurements:

- Noise
- Vibration
- Emissions

Normet reserves the right to change this specification without further notice



ACCESSORIES

DOC064606.0 - 07.12.2022

PROCESS PRODUCTIVITY

- o Hydraulics for mixer cassettes
- o 0.4 m³/min compressor with hose reel and tyre filling pistol
- Front support legs
- Pressure washer with 230 I tank on cabin roof (increases cabin height by 250 mm)

CARRIER PRODUCTIVITY

- Windshield with wipers for open cabin
- Accessories for enclosed cabin:
 - Audio system
 - · Air conditioning with heating
- 12 V, 18 A power supply in cabin with socket and connector
- Auto engine shutdown during idling
- Engine shutdown delay
- Inlet plug for jump start
- Block heater with interior heater and battery charger 230 V (Interior heater available with enclosed cabin)
- Fuel operated pre-heater
- Fast fuel filling system
- Hand pump for filling of hydraulic tank
- o Automatic lubrication system
- Reversing camera
 - 1 camera, 1 display
 - o 4 cameras, 4 displays
- Spare rim and tyre
- Toolbox and maintenance tools
- Interior cooling fan

SAFETY

- Cabin door puddle lights
- Extra warning LED light (From the options below it is possible to choose 1-2 combinations)

Color

- Amber
- o Blue
- ∘ Red
- Green (n/a with rotating light pattern)
- White (n/a with rotating light pattern)

Light pattern

- Strobe
- Rotating
- Fire extinguisher system Ansul A-101
 - Manual activation
 - Automatic, Checkfire 110
- Gear lockout:

Forward:

- Highest gear locked out
- 2 highest gears locked out

Reverse:

- Highest gear locked out
- 2 highest gears locked out
- Front and rear flat cable grounding straps
- Pump for brake release
 - Electric pump
 - Hand pump
- Hydraulic pressure monitoring kit
- o Protection guards for tunnel curtains
- o Tyre pressure indicators
- Additional wide angle mirrors
- Warning triangles
- Flashlight with charger
- Hearing protectors
- Wheel chocks with brackets

Normet reserves the right to change this specification without further notice



SERVICES

DOC064606.0 - 07.12.2022

NORMET SERVICES

Our services cover the whole life cycle of your equipment. They include start-up and commissioning, genuine spare parts, upgrades & modifications, and remanufacturing, as well as rental and leasing offerings, and field services. We also offer improvement services such as operator training and process audits.

SPARE PARTS

Genuine parts from Normet Services ensure that you always have the highest quality parts available to keep your equipment up and running. Depending on your needs, we can offer everything from individual parts to complete parts contracts, and our professionals around the world have the experience to ensure that you have the parts you need when you need them.

Initial spare parts package:

Available for 1000h of use*. Includes periodical service, most common wearing parts and most critical safety parts.

Spare parts packages made for customer needs:

Available based on hours of use*. Includes periodical service, most common wearing parts and most critical safety parts.

* Recommendations are based on average hours – can vary a lot depending on work site conditions.

UPGRADES AND MODIFICATIONS

Our Upgrades and Modifications services are designed to ensure the economical, efficient and purposeful performance of your equipment over its entire life cycle. A service provided by a reliable OEM like Normet ensures the safety and performance of your equipment. Normet Upgrades and Modifications save you both time and money, while delivering the high quality you expect from us.

SERVICE CONTRACTS

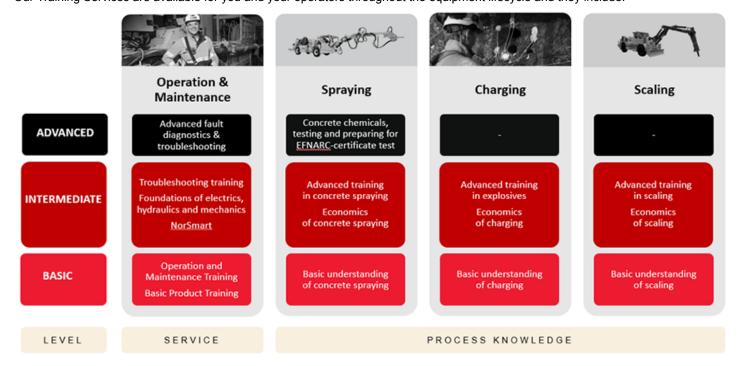
With a service agreement, Normet manages your fleet with guaranteed availability and agreed costs, giving you transparency for your life cycle costs, annual operational budget and fleet uptime. This lets you focus on your core operations. Each service agreement is built and customized to meet the individual customer's needs from our portfolio of services. Depending on the level of service agreement you need, you can choose anything from basic technical support for an individual machine all the way up to services for your entire fleet, as well as process performance. The service levels we offer are:

- Parts Availability
- Fleet Support
- Fleet Availability
- Process Performance

The content of a service level can be tailored to meet your particular requirements.

TRAINING SERVICE

Our Training Services are available for you and your operators throughout the equipment lifecycle and they include:



Normet reserves the right to change this specification without further notice



START-UP AND COMMISSIONING

DOC064606.0 - 07.12.2022

1. OPERATOR TRAINING			
	Start-up training	Commissioning	
1.1 Classroom training			
General introduction and operation of machine	Basic	No classroom training in-	
Safety instructions	Basic	cluded in commissioning	
Use of manuals	Basic		
Technical introduction of equipment	Basic		
Hands-on service and pre-operation checks	Basic		
Controls and driving (starting, driving, stopping, parking)	Basic		
1.2 Practical training			
Pre-operation checks	Basic	Introduction	
Driving, starting, stopping, parking	Basic	Introduction	
Preparing the machine for specific operation conditions	Basic	Not covered	
Operation	Basic	Introduction	
Washing the machine	Basic	Introduction	
Troubleshooting	Basic	Basic	
2. MAINTENANCE AND REPAIR TRAINING			
General operation of machines	Basic	Introduction	
Symbols of drawings and codes	Basic	Not covered	
Understanding hydraulic and electric schematics	Basic	Introduction	
Control systems	Basic	Introduction	
Function of main components (depending on equipment)	Basic	Introduction	
Locations of components in the machine	Basic	Not covered	
Periodical maintenance	Basic	Introduction	
Troubleshooting	Basic	Not covered	
Use of manuals	Basic	Introduction	
Connection of hydraulic and electrical equipment	Basic	Not covered	

Normet reserves the right to change this specification without further notice



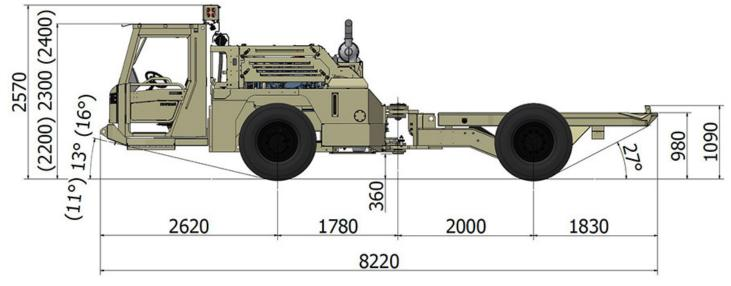
DIMENSIONS

DOC064606.0 - 07.12.2022

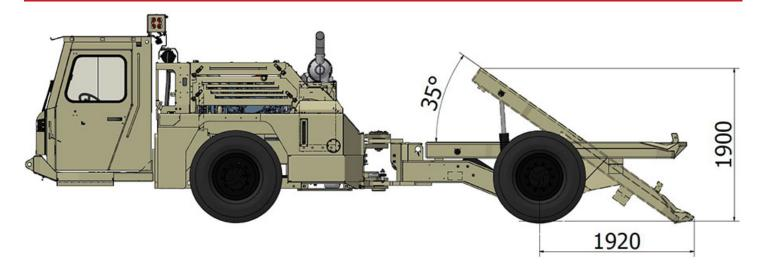
Length	8220 mm	Track	1670 mm
Width	2040 mm	Ground clearance as shown	230 mm
Height	2570 mm	Turning radius outer	6670 mm
Height of cabin	2300 mm	Turning radius inner	4130 mm
Wheel base	3780 mm		

SIDE VIEW - BASIC MACHINE

Dimensions in () apply when the cabin is installed in the upper or lower position.



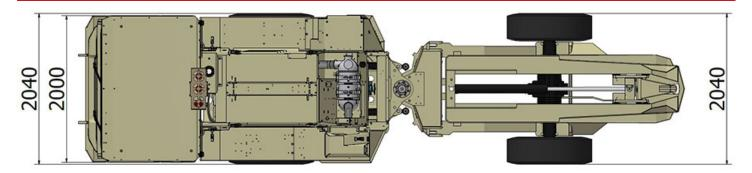
SIDE VIEW - MACHINE WITH OPTIONS



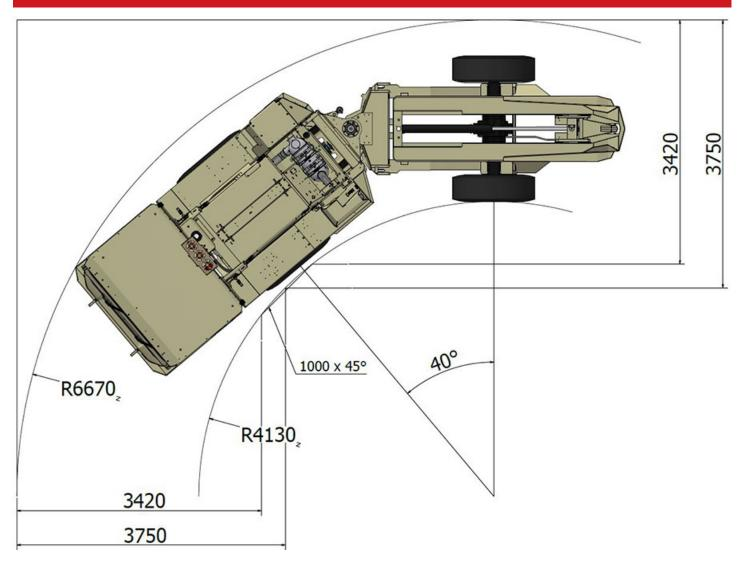
Normet reserves the right to change this specification without further notice



TOP VIEW




TURNING RADIUS



Normet reserves the right to change this specification without further notice



FRONT VIEW



Normet reserves the right to change this specification without further notice



TRACTIVE EFFORTS

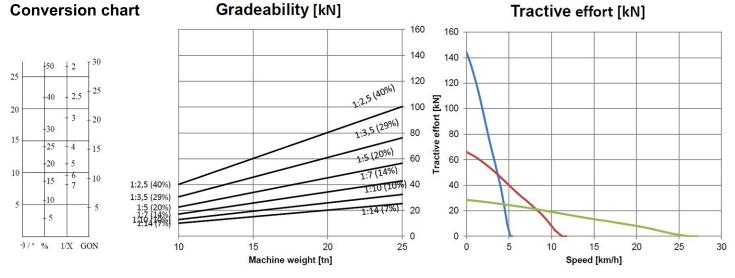
DOC064606.0 - 07.12.2022

OPERATING WEIGHT

Empty 10 500 kg
Fully loaded 20 500 kg

DEUTZ TCD 6.1 L6, 129 KW

Performance curve DOC064325



Normet reserves the right to change this specification without further notice