
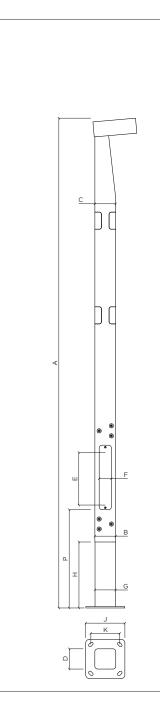
# AUBRILAM


# **SKALA**

Light building element 3.5 m / 1 905 lm - 19.6 W



A. Pole height / B. Shaft section at base / C. Shaft section on top / D. Door: Effective depth / E x F. Door: Effective height x width / P. Distance door bottom to plate / G. Base section / H. Base height / J. Base plate dimensions / K. Spacing dimensions / L. Anchor bolts / KG. Wooden pole weight.





Flat beam light distribution

#### LED light 19.6 W

Recessed luminaire with flat beam light distribution. LED power supply unit 220-240 V - 0/50-60 Hz - DC 176-224 V - DALI controllable. Luminaire made of aluminium alloy, aluminium and stainless steel. Matte safety glass. Optical silicone lens. Dust-tight and water jet protected. Safety class II 回

Protection class IP 65

## Lamp

Luminaire connected wattage: 19.6 W Luminous luminous flux: 1 905 lm Luminous luminous efficiency: 97.2 Im/W Colour temperature\*: 3 000 K (CRI > 80) Ambient temperature: t<sub>a max</sub> = 40°C 20-year LED module availability guarantee. \*Other colour temperatures on request.

## Square shaft

Accoya® acetylated solid wood horizontal braces produced with sawn planks from sustainably managed forests. Timber finished with four coats of woodstain. Rectangular flush base in galvanized steel, polyester powder coated finish. Electro-galvanised steel brackets, polyester powder coated finish. Electro-galvanised steel top, polyester powder coated finish.

#### Benefits of Accoya\* wood

Accoya® wood has a non-toxic core treatment. It is a very dimensionally stable material (equivalent to the best exotic wood). It is renewable, durable, resistant to moisture, insects, and rot.

#### Maintenance and lifespan

Accoya® wood offers a 25-year warranty against rot (if the wood is placed in the ground) and a 50-year warranty for above-ground wood (even if it is continuously exposed to fresh water). Very low maintenance.

#### Power supply

The power supply to the profile is via a connection box (supplied on request) located at the base.

### Installation

Light point delivered with the luminaire not mounted on the mast. Fixing with 4 HA20/M18 - 400 mm. The lighting fixture must be connected to the earth of the base section thanks to the green/vellow wire provided for that purpose. Anchor bolts supplied on request only.



