Wave 2 Research findings, June 2023

Digital Well-Being Index

Presentation deck

0/00/2023



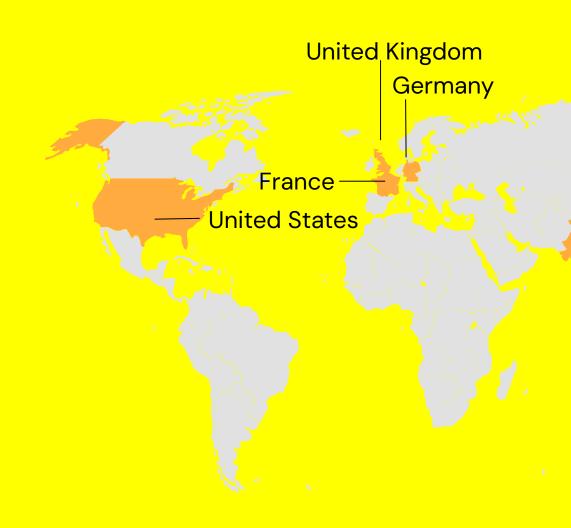
Methodology

9,010 interviews across six countries

Teens 13–17, N = 3006 Young adults 18–24, N = 3002 Parents of 13–19, N = 3002

12-minute, online survey

Interviews conducted April 28- May 23, 2023





Australia

Highlights from Year Two 2023

1. Digital Well-Being Index was 62, unchanged from 2022

2. Teens 13-17 experienced more risks in 2023

3. Intimate imagery is ubiquitous, and often spreads beyond intended recipients

4. One in four catfishing or hacking incidents involved extortion

5. Parents found it a challenge to monitor their children's online activities

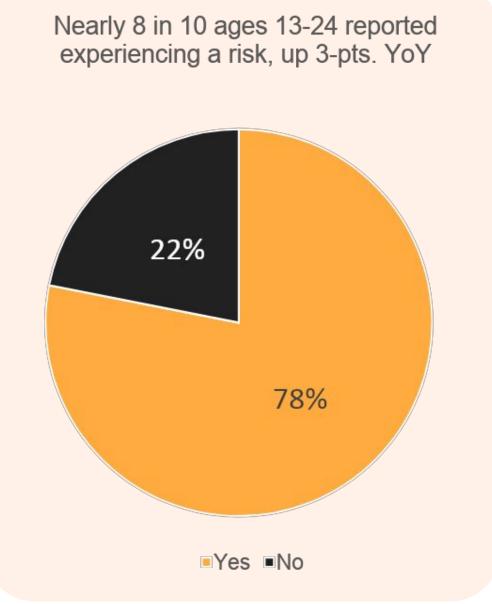
1. Digital Well-Being Index was 62, unchanged from 2022



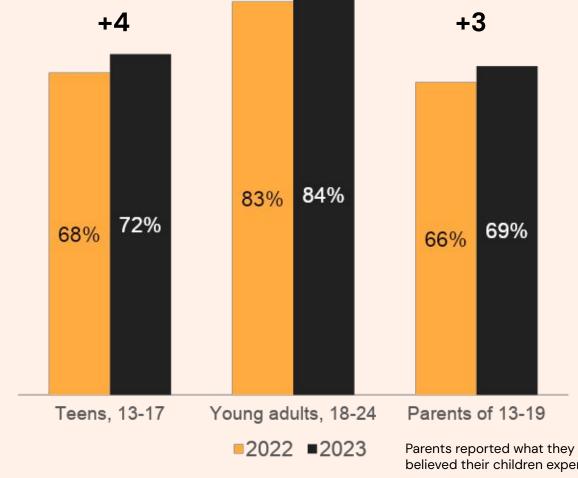
DWBI scores range from 0-100, Individual dimensions range from 0-20, sum of dimensions won't add to 62 due to rounding



2. Teens 13–17 experienced more risks in 2023

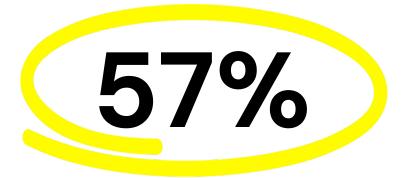


Parents were aware of the higher risk exposure among teens



Base: Ages 13-24, N=6008

believed their children experienced



were involved with intimate or suggestive imagery in the past 3 months*

- 48% **received** intimate or suggestive imagery
- 44% were **asked for** intimate or suggestive imagery
- 23% shared or distributed _ intimate or suggestive imagery

33%

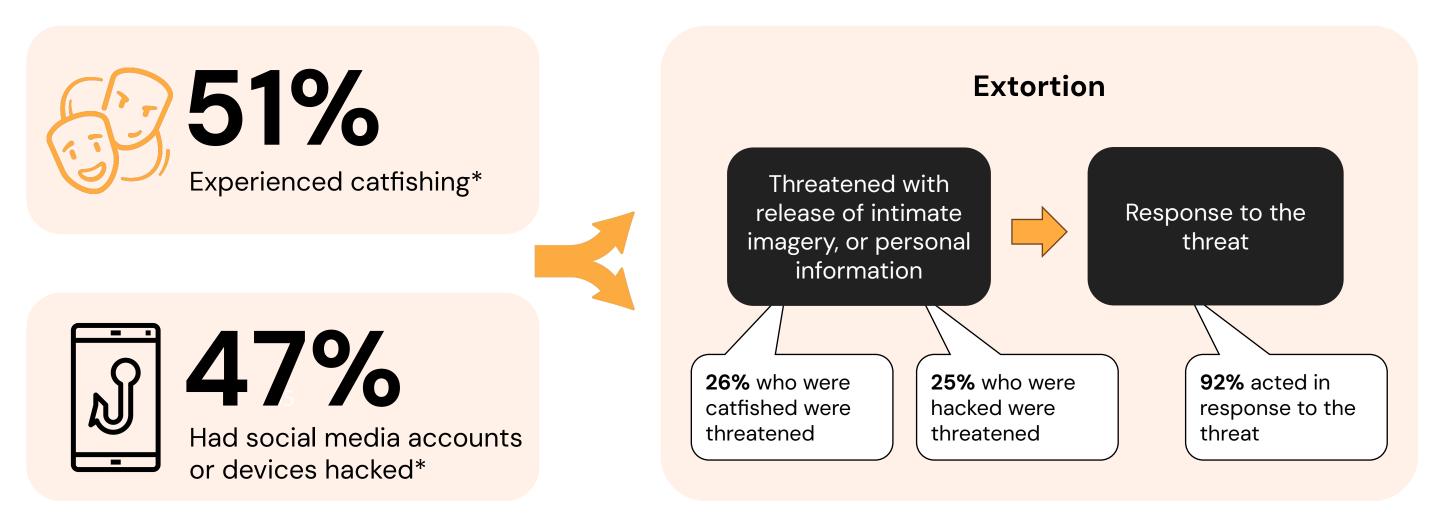
reported intimate imagery spread beyond the intended recipient







4. One in four catfishing or hacking incidents involved extortion



* Happened to me and or a friend ever

59%

Teens 13–17 were less likely to seek help after they had experienced a risk down 5-pts. from 64% 50%

Parents were unsure about the best ways to actively monitor their children's online activities (agree a little, a lot, completely)

43%

Parents were less likely to agree a lot or completely with the statement, "I trust my child to act responsibly online and don't feel the need to actively monitor them," down 6-pts. from 49%

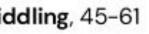
11pts

How much parents underestimated their teens exposure to intimate or suggestive imagery

Digital Well-Being Index was 62, unchanged from 2022

Slight shift of 2-pts. from Thriving to Middling since 2022

	Description						
DWB group	Description	DWBI relationship with risk					
Flourishing	Extremely positive – rate		100				
(Very high)	everything at the top end of the scale.		90 -	F	lourishing,	78-100	
			80 -	(10%)		Thri	ving, 62-77
Thriving (High)	Average top two box across the dimensions- may not be top	ore	70 -	\smile		YoY	
(box on everything but	t scc	60 -			()	Middling, 4
	experiences overall are very positive	DWB midpoint score	50 -			42% +2 YoY)
Middling	"Mid range" in their evaluations.	3 mio	40 -				Stru
(Medium)	Mix of good and bad ratings. Everything's not rosy	DWE	30 -				
Struggling	Rate all dimensions on the low		20 -				
Struggling (Low)	end of the scale (1-3 range).		10 -				
	Consistently encounter negative experiences and		0				
	outcomes		65%	70%	75%	80%	85%
				Experie	nced any risk	in the past	3 months



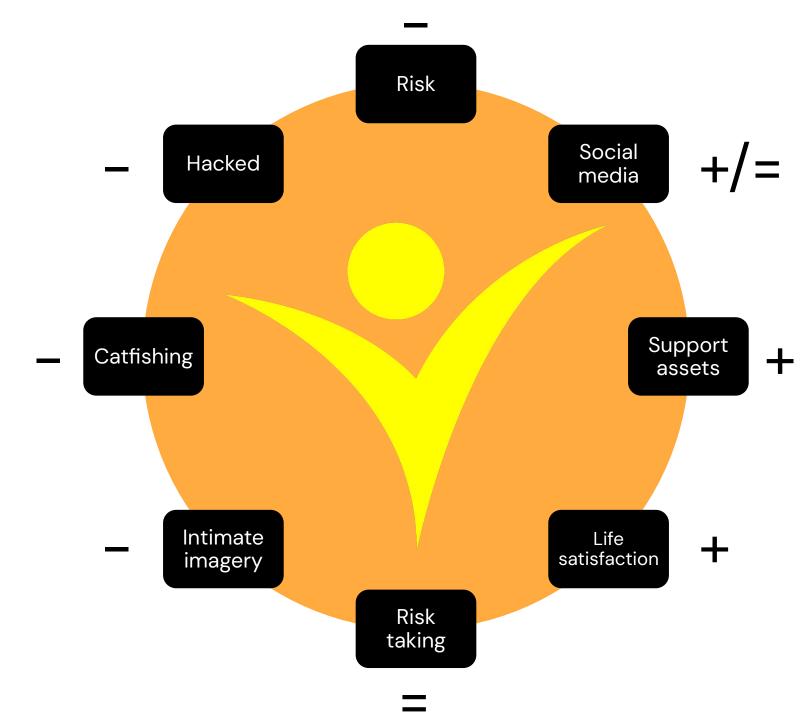
Struggling, 0-44

90%

Snap confidential | 10

£

Relationships with DWBI



Comparison between Struggling & Flourishing profiles

Base: ages 13-24

		Ê
	Struggling	Flourishir
DWBI score	37	84
Support assets (9–12)	7%	60%
Life satisfaction online (very high)	2%	70%
Experienced a risk past 3 months	83%	71%
Intimate imagery exposure (asked, received, sent)	53%	35%
Exposure to catfishing (happened to me)	43%	32%
Social media account or device hacked	35%	25%
Risk taking (high)	31%	35%





Teens 13–17 experienced more risks in 2023

8

Overall risk profile was largely unchanged since 2022

Non-personal risks (Unwanted contact, Fake news) and Threatening behavior each rose by 2-pts. YoY. All other risk categories held steady

Non-personal	Threatening behavior	
Fake news or misinformation, 52%	Hate speech, bullying & harassment, threats of violence 41% Fake identity Con	
Unwanted contact, 38%	Online impersonation, Account hijacking, 27%	extre Ext cor Illega weap



Risk exposure jumped 6-pts. for teens 16-17

More fake news/misinformation (+5), and unwanted contact (+3) propelled risk exposure higher for teens 16–17

Teens 13–15 experienced a 5–pt. increase in online bullying and harassment

Young adults 18–24 reported more net threatening behavior (+4) with all forms of that risk more common in 2023. Unwanted contact increased too, rising (+3)

73% 71% 70% 66% Ages 13-15 Ages 16-17 ■2022 ■2023

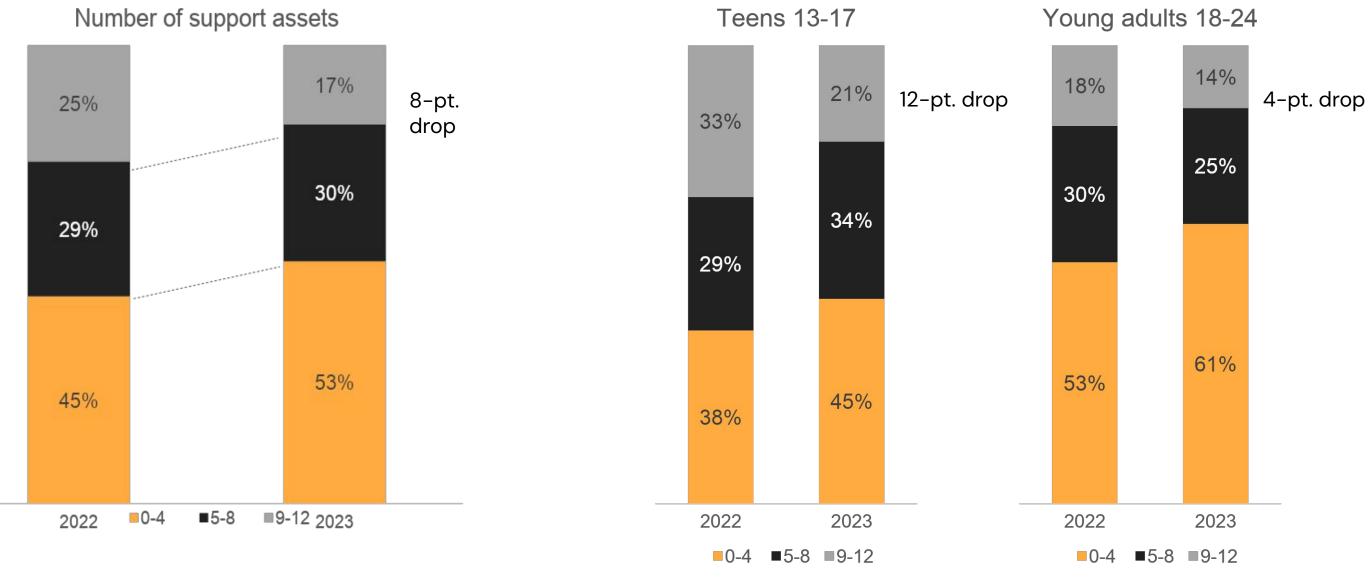
Risk exposure YoY



Ages 18-24

Support assets dropped, especially for teens 13–17

Teens who said they had 9-12 assets fell 12-pts. Conversely, those reporting 0-4 assets rose 7-pts.



Base: Ages 13-24, N=6008

Q26. How true is each statement for you personally?

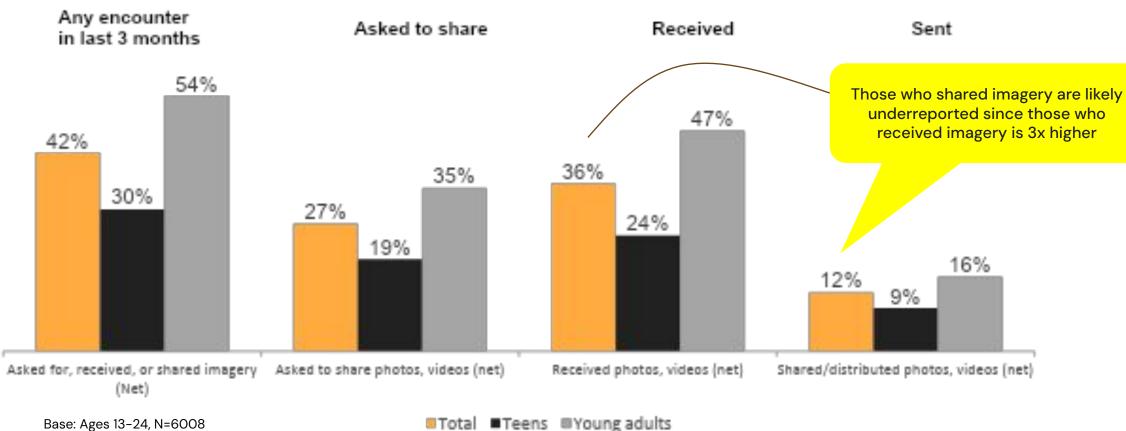
£}

3. Intimate imagery is ubiquitous, and often spreads beyond intended recipients

54% of young adults were recently involved with intimate imagery

This was close to twice the incidence among teens

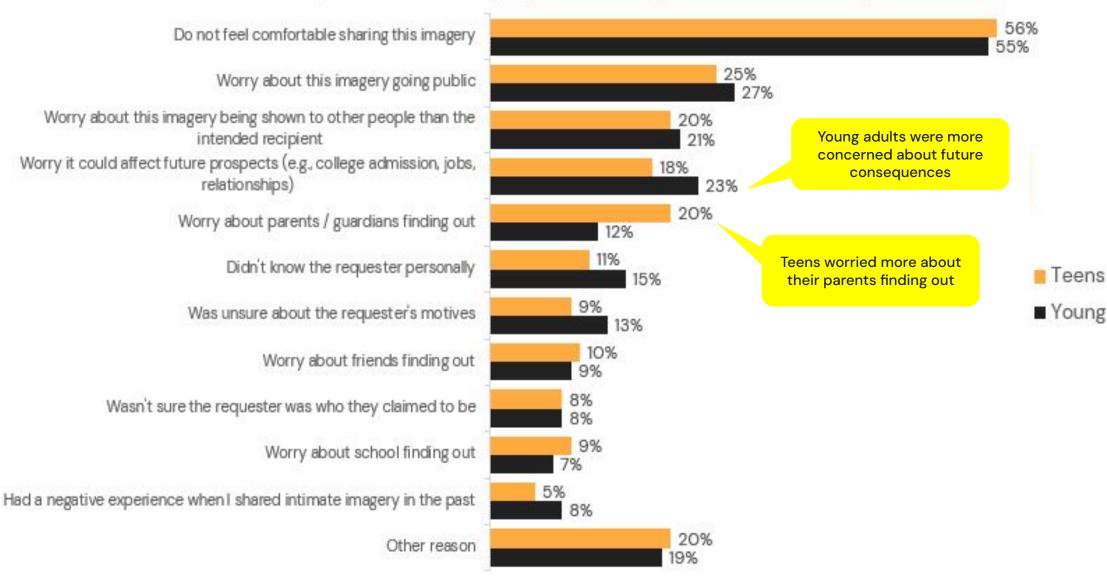
Exposure to intimate or suggestive images (happened to me, past 3 months)



QDS1_1-6: Users are often asked or encouraged to share intimate images/videos online both by people they know in real life and with people they meet online. Have any of the following happened to

<mark>ک</mark>

Feeling uncomfortable was a primary reason for not sharing images



Reasons among those who had not shared images or videos in the past 3 months

Base: Ages 13-24 who didn't share intimate imagery in last 3 months, N=5264

QDS2: Why have you not shared any intimate imagery (i.e., photos or videos) with others online during the past 3 months?

Young adults

Snap confidential | 19

£}

Intimate or suggestive images were primarily shared with real life friends, but often can be spread more widely



Sent to a person they knew in real life



Sent to a person they knew in online only 34%

Sent to someone who misrepresented who they were

33%

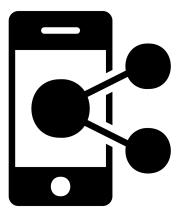
Images were shared beyond the original person

Base: Ages 13-24 who ever shared or distributed intimate images, N=1612

QDS3: Who did you share intimate or suggestive pictures/videos with?

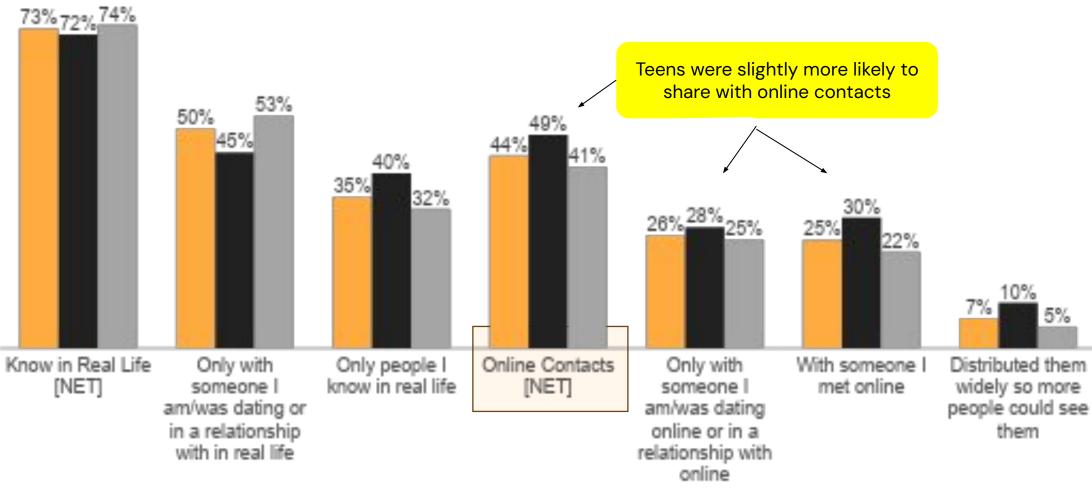
QD3a: Did you ever post intimate or suggestive pictures/videos online with the goal of making money?

QDS3b: Did you ever send intimate or suggestive pictures/videos to someone online then later find out the person was not who they claimed to be/not who you thought they were? QDS3c: Have your intimate or suggestive pictures/videos ever been posted/shared more widely (i.e., beyond who you initially intended to see them)?





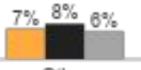
44% shared intimate images with online contacts



Intimate imagery shared with...

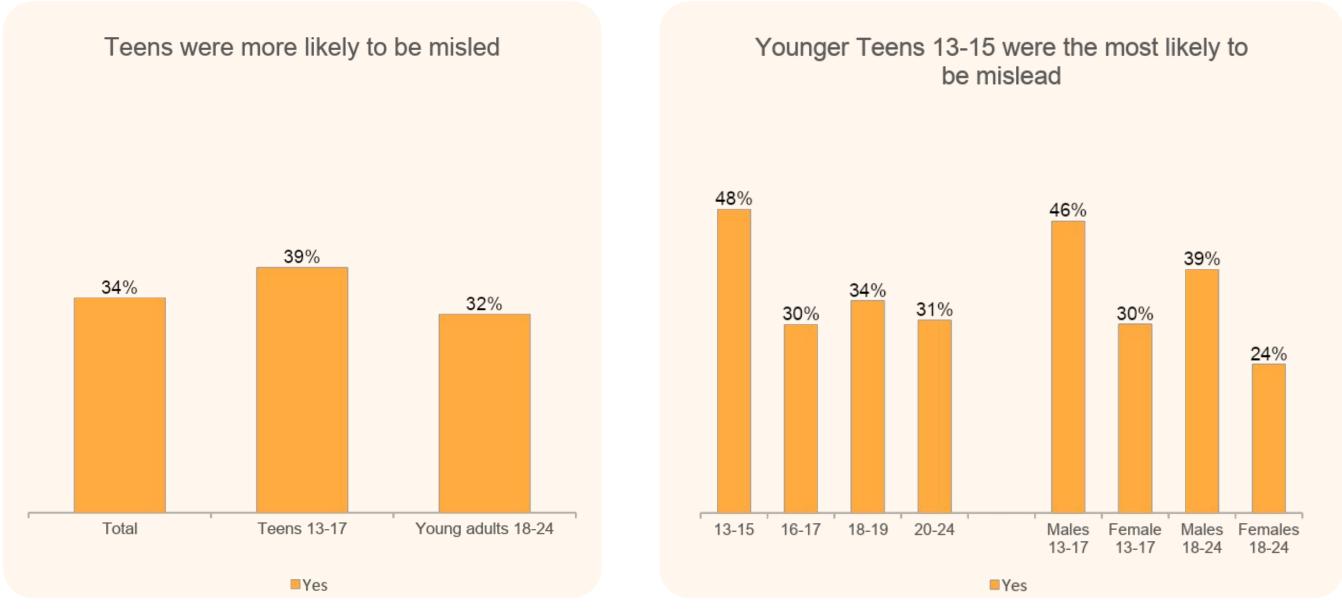
Base: Ages 13–24 who ever shared or distributed intimate images, N=1612

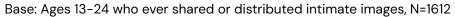
■Total ■Teens ■Young adults



Other

34% lost control of intimate images through catfishing



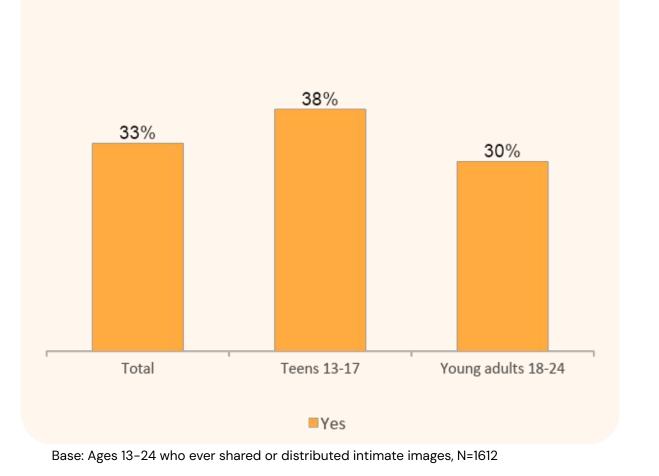


QDS3b: Did you ever send intimate or suggestive pictures/videos to someone online then later find out the person was not who they claimed to be/not who you thought they were?

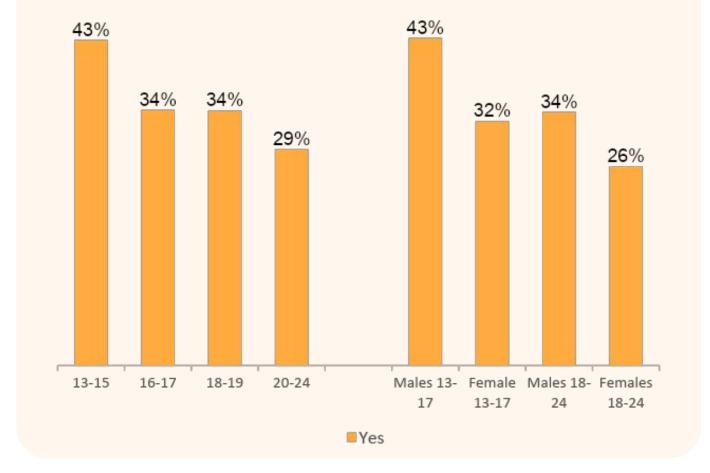
33% had intimate images passed beyond the original recipient

Teens were more likely to lose control over intimate images that were shared

Teens 13-15, especially boys, were the most likely lose control over shared images

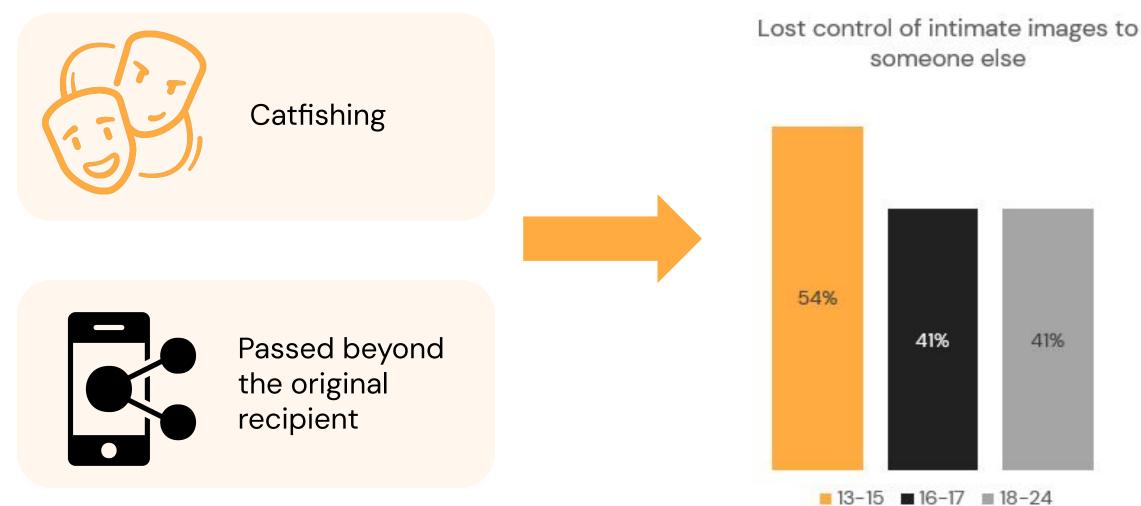






<mark>ک</mark>

Younger teens were the most likely to lose control over intimate images



Base: Ages 13–24 who ever shared or distributed intimate images, N=1612

QDS3b: Did you ever send intimate or suggestive pictures/videos to someone online then later find out the person was not who they claimed to be/not who you thought they were? QDS3c: Have your intimate or suggestive pictures/videos ever been posted/shared more widely (i.e., beyond who you initially intended to see them)?

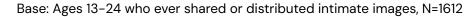
41%

Snap confidential | 24

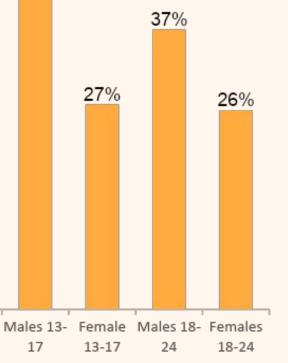
<u>१</u> रे

1 in 3 who shared intimate images said they posted to make money

Teens were more likely to use intimate Teens 13-15 were the most likely to engage imagery to make money in this behavior 45% 43% 38% 33% 30% 30% 28% 27% Total Teens 13-17 Young adults 18-24 13-15 16-17 18-19 20-24 17 Yes Yes



QD3a: Did you ever post intimate or suggestive pictures/videos online with the goal of making money?

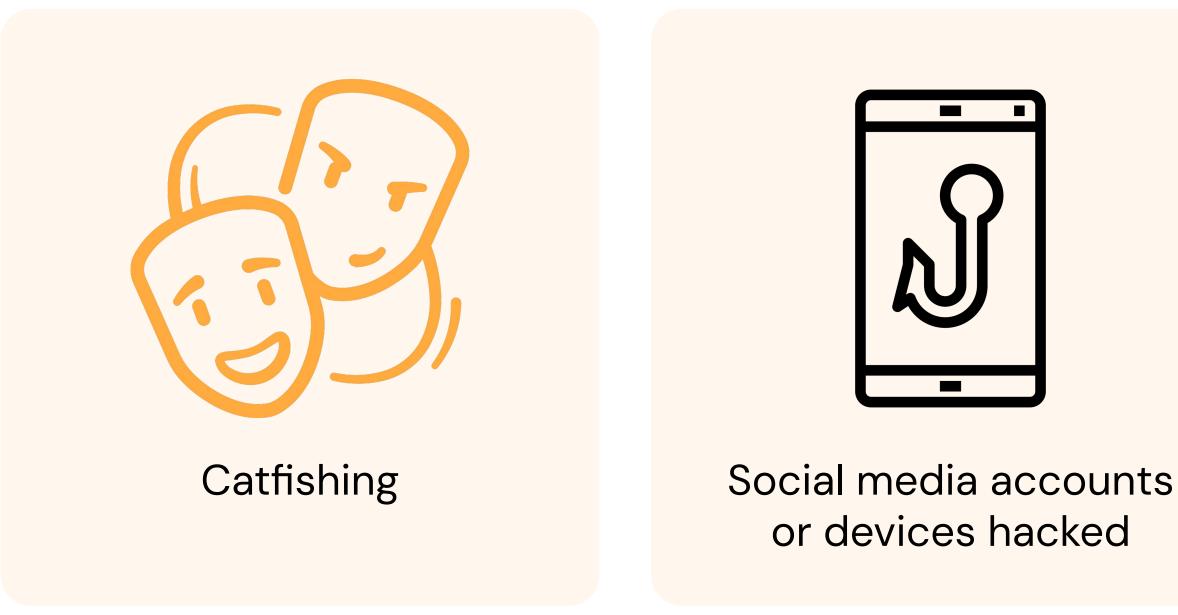


£}



One in four catfishing or hacking incidents involved extortion

65% reported they or a friend had been catfished and or hacked




£}

51% reported they or a friend had ever been catfished

Nearly half (47%) said it happened to me in the past 3 months

Ever had interactions online with someone who was pretending to be someone they were not



Q27_1-2: Have you or a friend ever had interactions online with someone who was pretending to be someone they were not?


Q27a: Did this person ever ask you or a friend to share any of the following?

Q27b: After being asked, did you or a friend ever share any of these things?

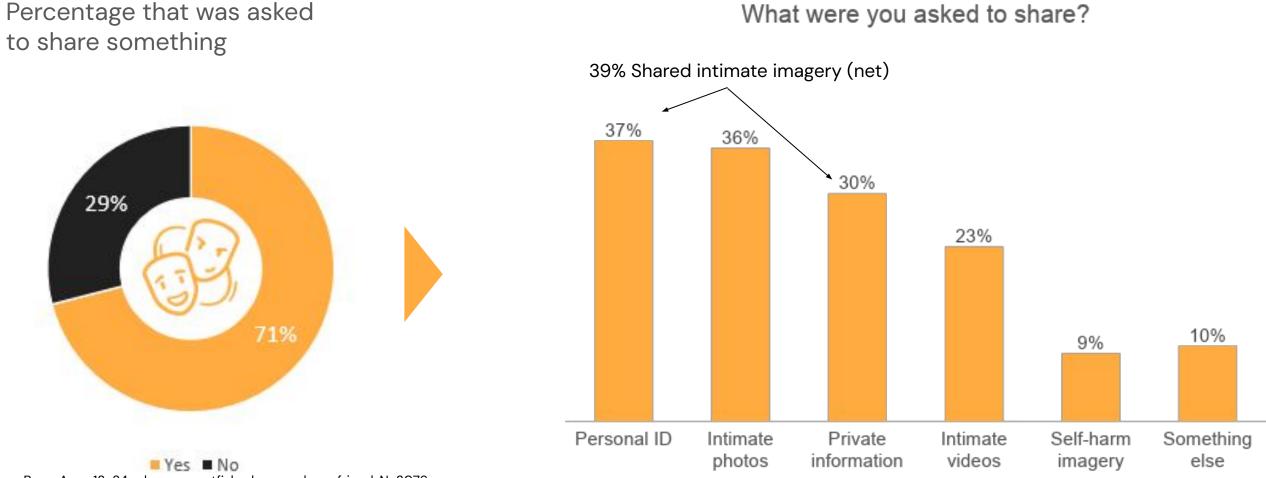
Q27c_1-2: Did this person ever threaten to release what you or a friend shared unless you did what they asked?

Q27e: What actions did you or a friend take in response to the threat?

Acted



Personal identity information & intimate photos were asked for the most



Base: Ages 13-24, who were catfished, me and or a friend, N=3076

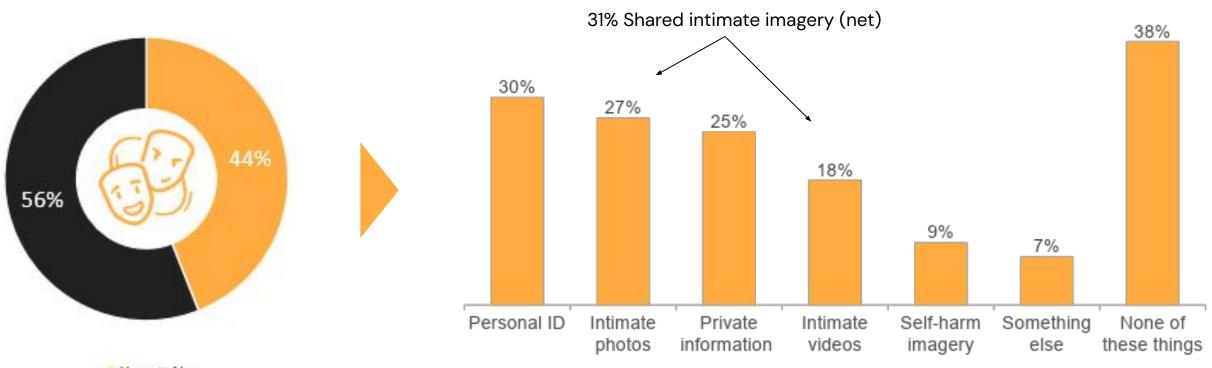
Q27a: Did this person ever ask you or a friend to share any of the following? (multiple responses allowed)



38% did not share any intimate imagery or personal information

Percentage that shared something

What did you share?



Yes No Base: Ages 13-24, who were catfished, me and or a friend, N=3076

Q27b: After being asked, did you or a friend ever share any of these things? (multiple responses allowed)

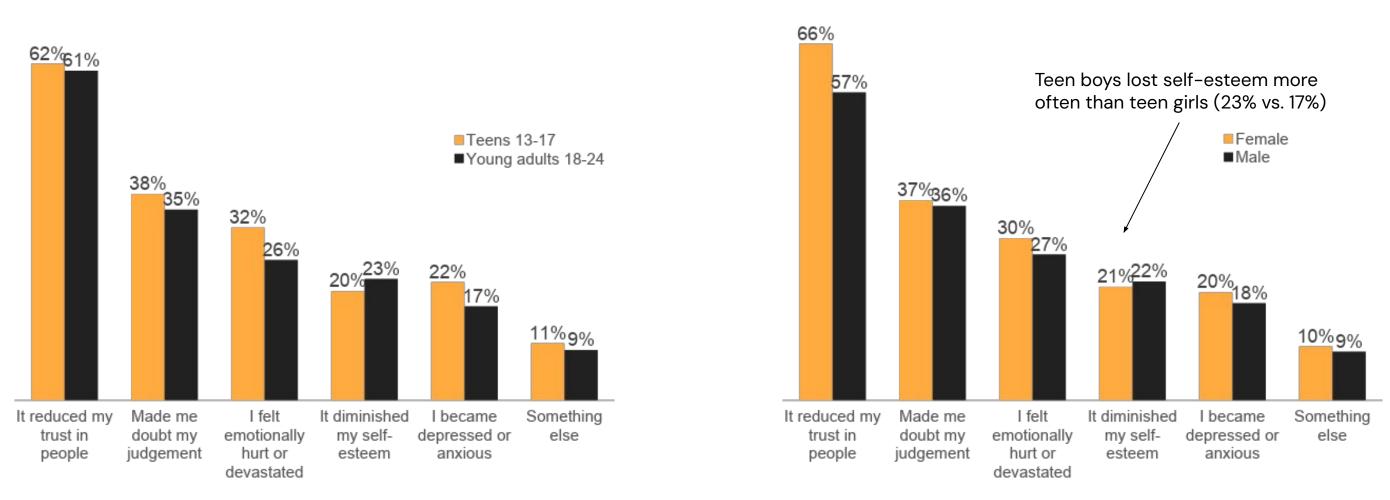


£}

Catfishing imposed a heavy emotional toll

The damage from an emotional betrayal was felt more often by teens

Females paid a higher emotional toll than males, especially with losing trust

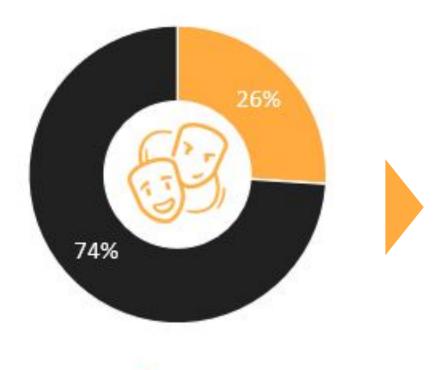


Base: Ages 13-24 who had interactions online with someone who was pretending to be someone they were not, N=2247

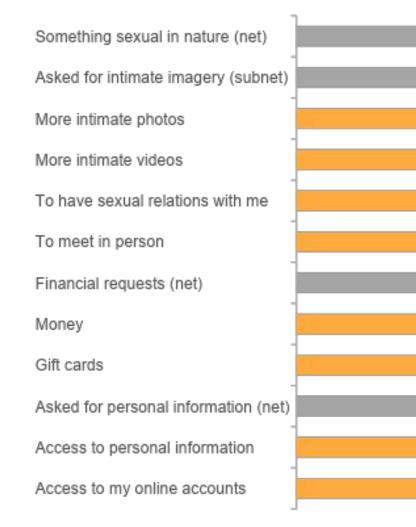
Q27: How did it make you feel when you discovered you'd been interacting online with someone pretending to be someone else?

Demands of a sexual or financial nature were the most common

Percentage who were threatened after sharing something



Yes No Base: Ages 13-24, who were catfished, me and or a friend, N=3076



What did the perpetrator demand?

Q27c_1, 2: Did this person ever threaten to release what you or a friend shared unless you did what they asked? Q27d. What did they demand or ask of you or a friend in order to keep your information private? (multiple responses allowed)





36%

32%

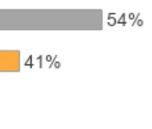
28%

27%

27%

28%

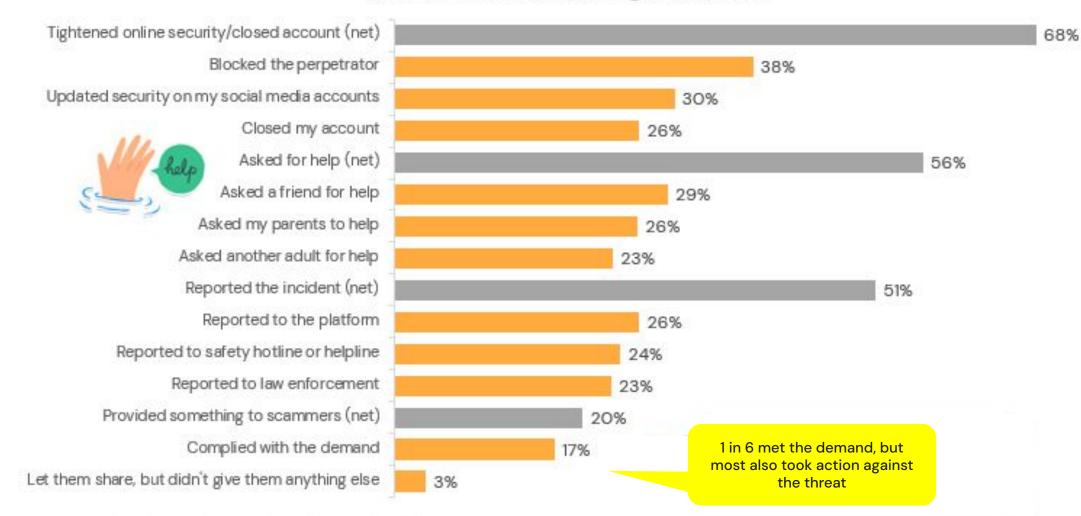
27%



43%

Over half asked for help and or reported the incident

Actions taken after being threatened



Base: Ages 13-24, who were threatened, me and or a friend, N=806

Base: Ages 13-24, who were threatened, me and or a friend, N=806

Q27e: What actions did you or a friend take in response to the threat? (multiple responses allowed)

47% reported they or a friend had been hacked

Nearly 4 in 10 (39%) said it happened to me in the past 3 months

Ever had a social media account or device hacked



Q27f_1-2: Have any of your or a friend's social media accounts been taken over or digital devices hacked?

Q27f_05: Did this happen during the past 3 months?

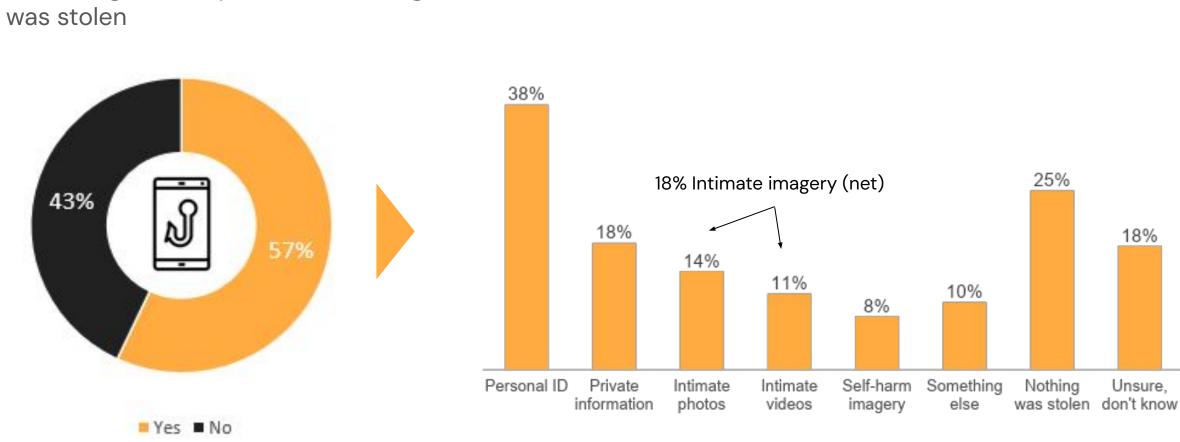
Q27g: Were any of these things stolen from your or your friend's accounts or digital devices?

Q27h_1-2: Did the perpetrator ever threaten to release what was stolen unless you did what they asked?

Q27i: What did they demand or ask you or a friend for?

Q27j: What actions did you or a friend take in response to the threat?

Personal identity information was stolen most often



What was stolen?

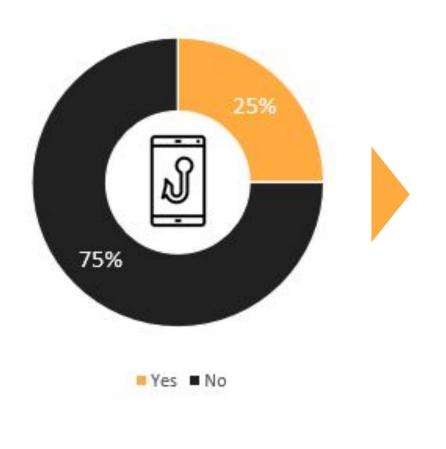
Base: Ages 13-24, who were hacked, me and or a friend, N=3076

Percentage that reported something

Q27g. Were any of these things stolen from your or your friend's accounts or digital devices? (multiple responses allowed)

Hackers wanted something financial or sexual in nature

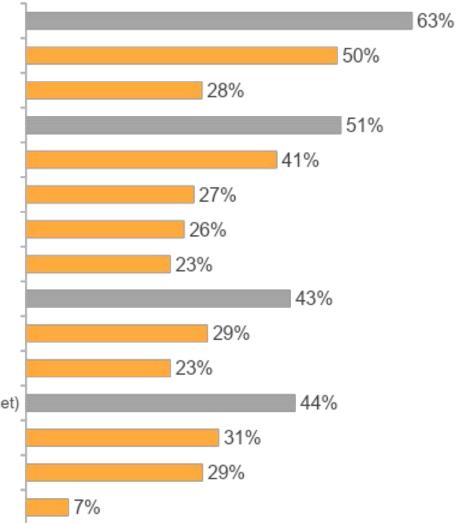
Percentage who social media accounts and or devices hacked



Base: Ages 13-24, who were hacked, me and or a friend, N=2793

Financial requests (net) Money Gift cards Something sexual in nature (net) Asked for intimate imagery (net) More intimate photos More intimate videos To have sexual relations with me Wanted personal contact (net) To meet in person To have sexual relations with me Asked for personal information (net) Access to personal information Access to my online accounts 7% Something else

What did the perpetrator demand?





70% tightened account security

Tightened online security/closed account (net) Blocked the perpetrator 37% Updated security on my social media accounts 36% Closed my account 29% Reported the incident (net) 57% Reported to the platform 32% Reported to safety hotline or helpline 25% Reported to law enforcement 23% Asked for help (net) 55% Asked a friend for help 27% Asked my parents to help 27% Asked another adult for help 26% Provided something to scammers (net) 22% 1 in 5 met the demand, but Complied with the demand 20% most also took action against Let them share, but didn't give them anything else the threat 2%

Actions taken after being threatened

Base: Ages 13-24, who were threatened, me and or a friend, N=698

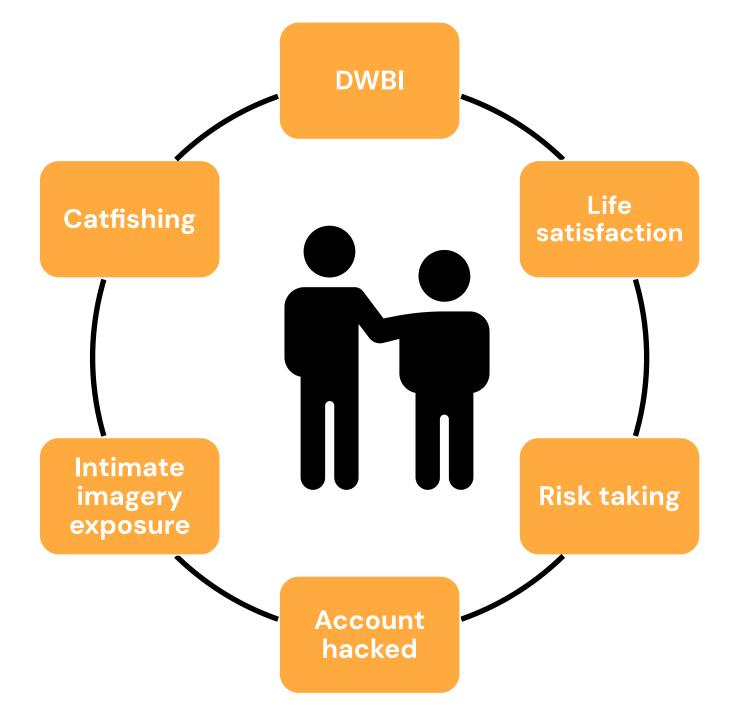
Q27j: What actions did you or a friend take in response to the threat? (multiple responses allowed)

70%

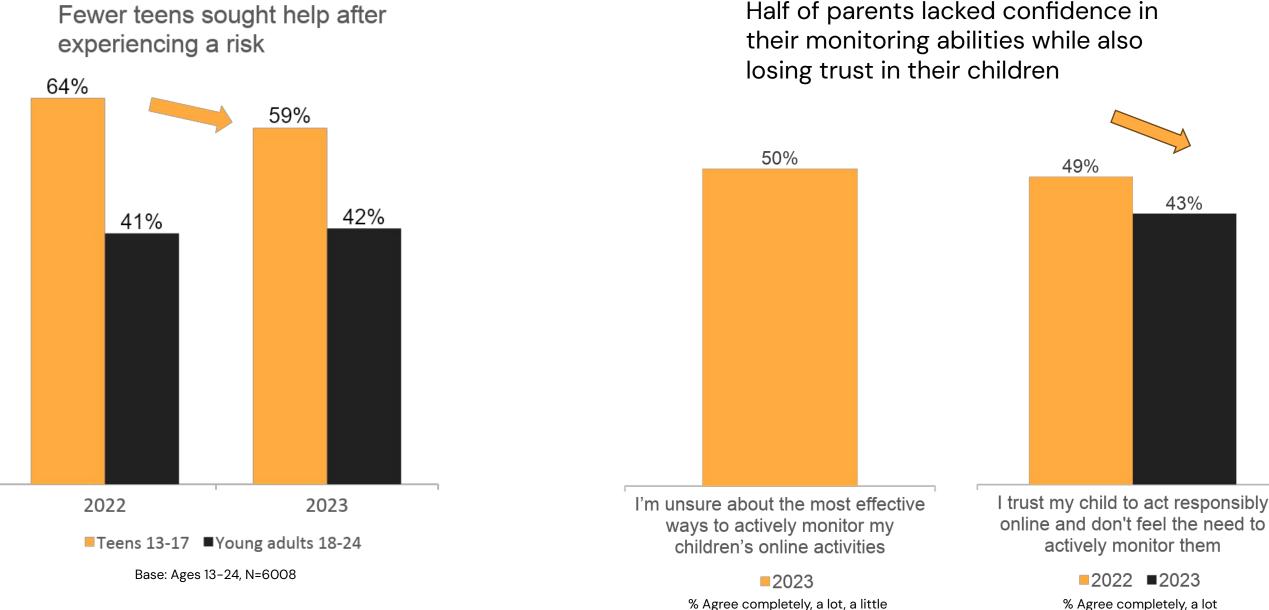
5. Parents found it challenging to monitor their children's online activities



Parent's awareness of their children's experiences online



How parents found it harder to monitor their teens' online activities



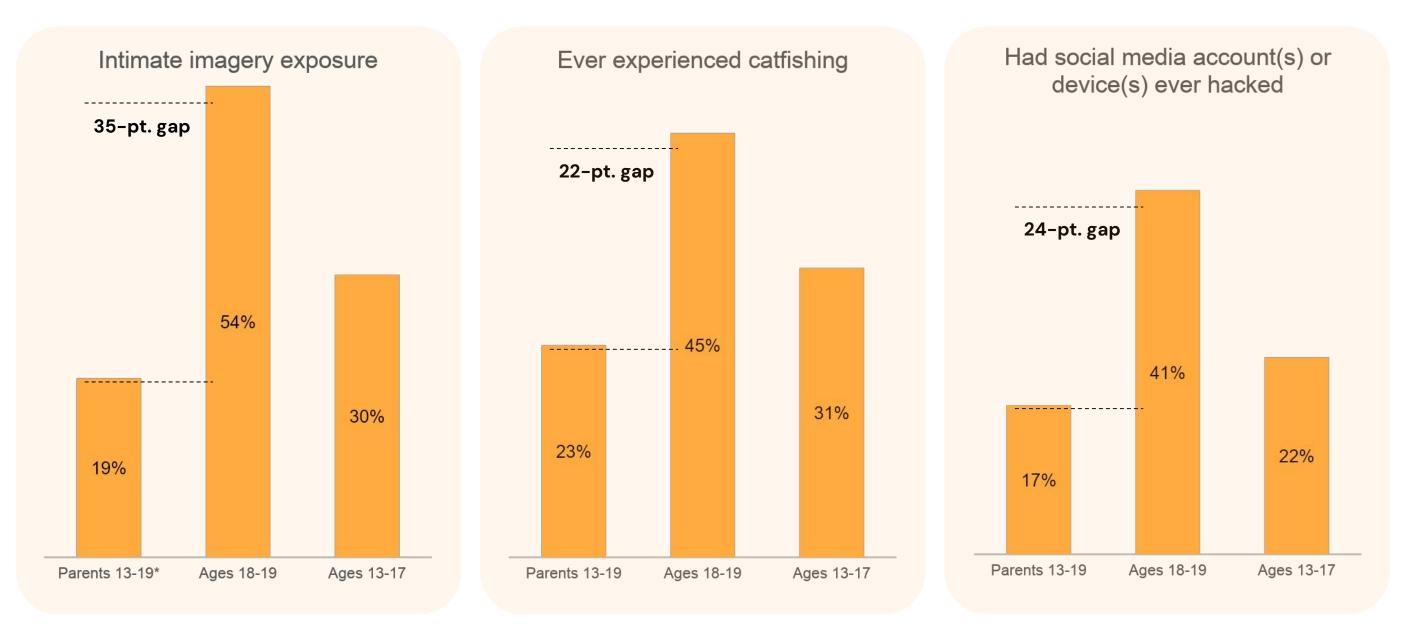
Q4_3: - I trust my child to act responsibly online and don't feel the need to actively monitor them

Q4_4: I'm unsure about the most effective ways to actively monitor my children's online activities

Q7: You mentioned that you experienced incidents online such as ... during the past three months. After what happened to you, did you talk with or seek help from anyone?

<u>१</u> रे

Parents missed a lot, especially with children 18–19...

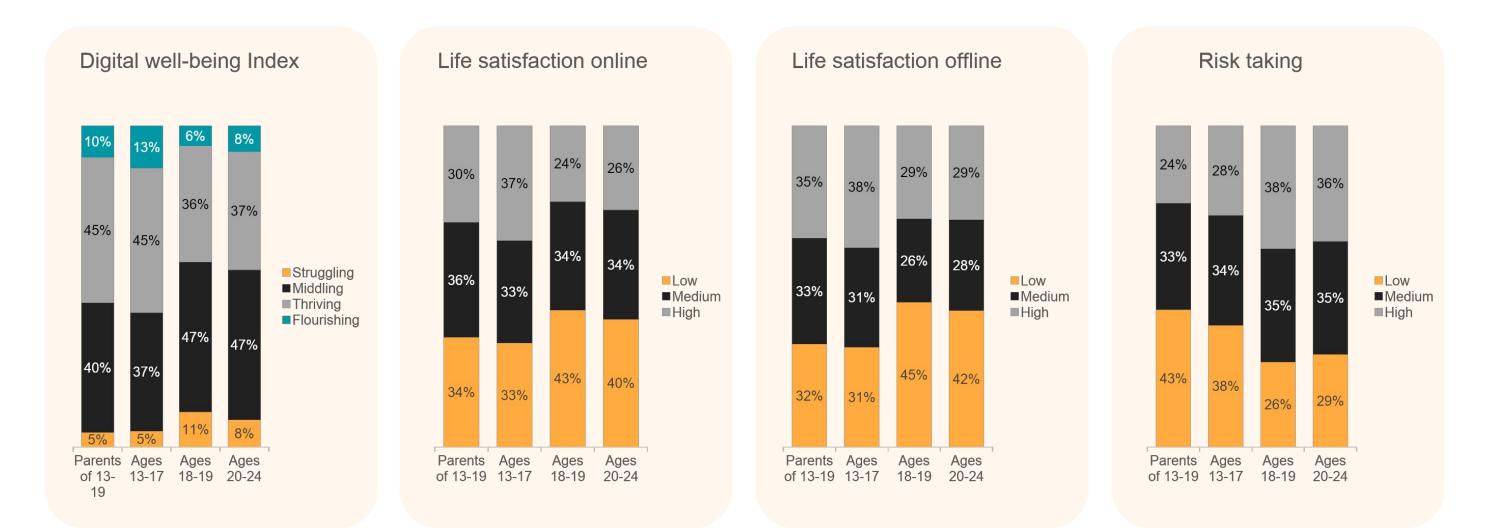


*Parents were asked if their children "ever" experienced any of these incidents. 13–24-year-olds answered in terms of the past 3 months

QDS1_1: Users are often asked or encouraged to share intimate images/videos online both by people they know in real life and with people they meet online. Have any of the following happened to Q27_1: Have you or a friend ever had interactions online with someone who was pretending to be someone they were not? Q27f_1: Have any of your or a friend's social media accounts been taken over or digital devices hacked?

...And young adults ages 18–19 struggled the most

They scored the highest on Struggling (11%) and were highest on "low" life satisfaction online & offline



Parents figures are estimates of how they think their child would respond to the question

Q11. How much do you agree or disagree with the following statements about all your online experiences in the past 3 months? Q12. How much do you agree or disagree with the following statements about your satisfaction with your life online in the past 3 months? Q28. Please rate the degree these statements apply to you (rated 6 risk taking statements) <u>१</u> रे



Appendix.

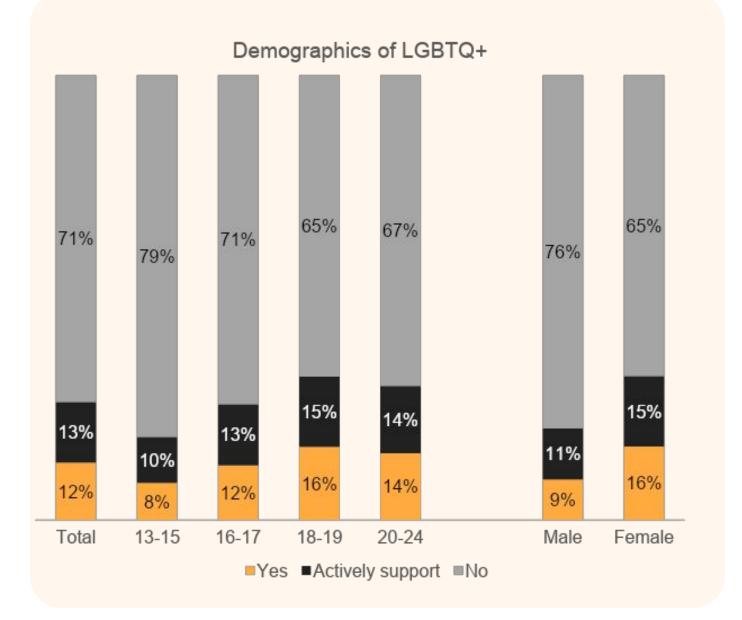
LGBTQ+, Other new questions Country detail DWBI detail Risk detail

LGBTQ+, other new questions

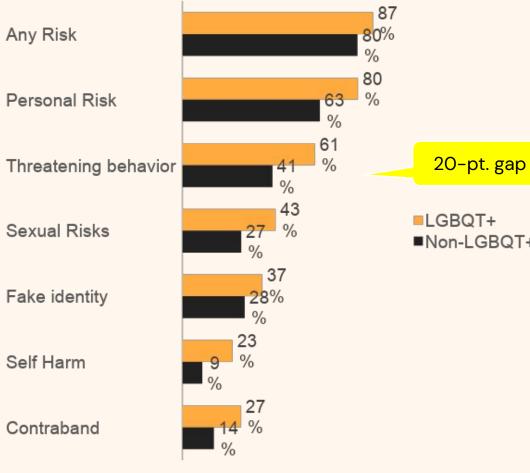
Snap confidential | 45

£

12% of Teens and Young Adults self-identified as LGBTQ+, like 2022



There were wide gaps between LGBQT+ & non-LGBTQ+ for risks outside of misinformation and unwanted contact

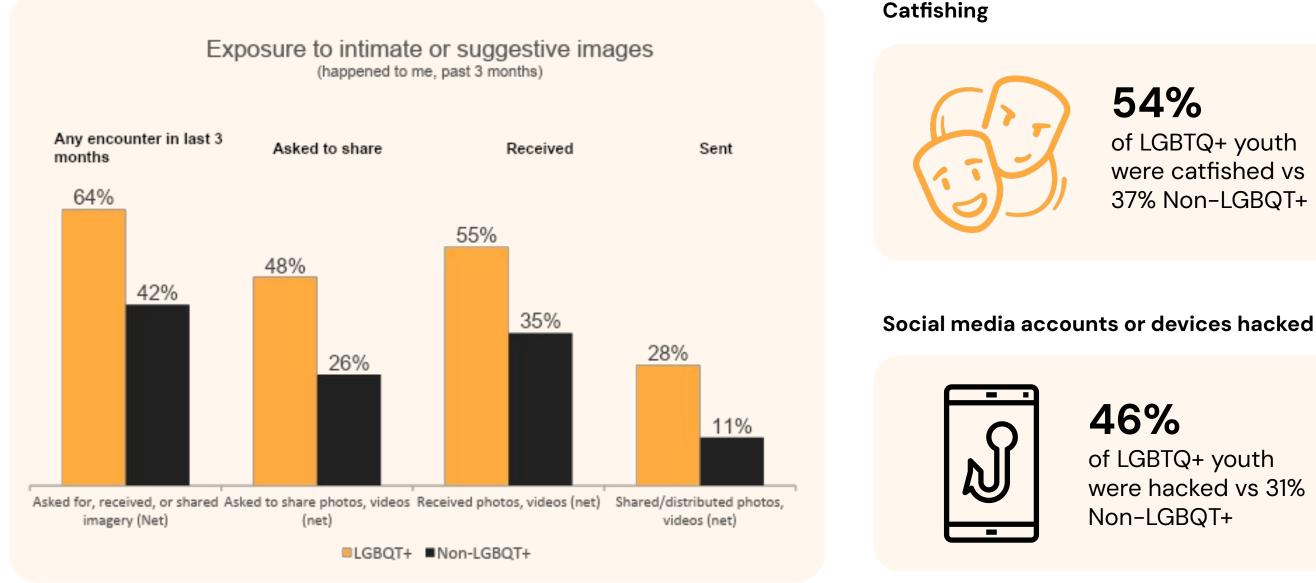


■Non-LGBQT+

Snap confidential | 46

£}

LGBTQ+ Teens and Young Adults experience more online challenges



Q25: Do you identify as a member of the LGBQT+ community?

QDS1_1-6: Users are often asked or encouraged to share intimate images/videos online both by people they know in real life and with people they meet online. Have any of the following happened to ... Q27_1-2: Have you or a friend ever had interactions online with someone who was pretending to be someone they were not?

Q27f_1-2: Have any of your or a friend's social media accounts been taken over or digital devices hacked?

54%

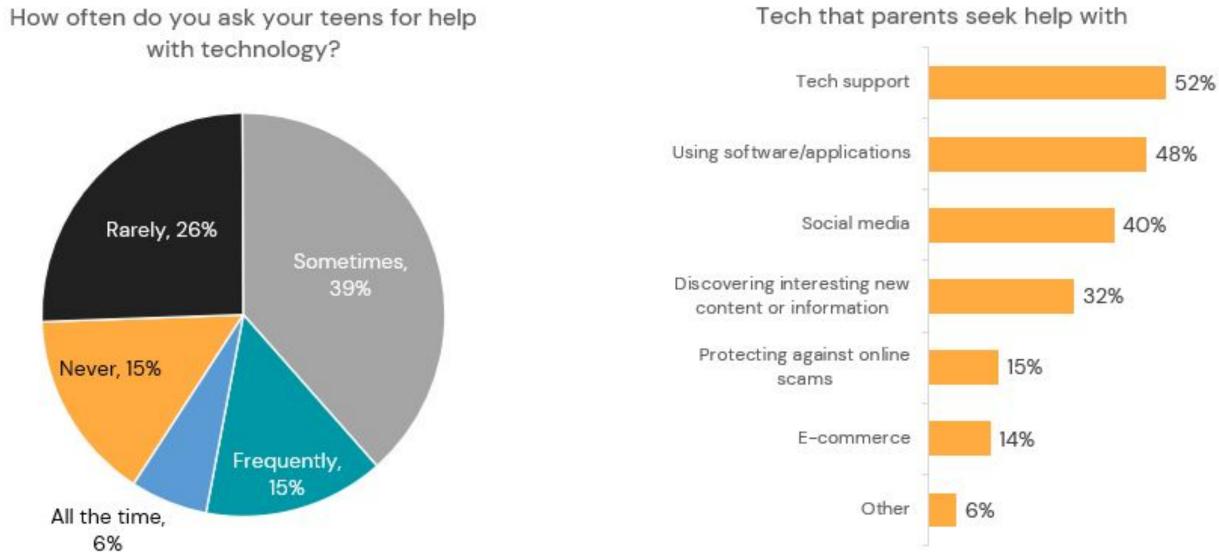
of LGBTQ+ youth were catfished vs 37% Non-LGBQT+

of LGBTQ+ youth were hacked vs 31% Non-LGBQT+

Snap confidential | 47

<u>१</u> रे

60% of parents sought help with technology from their teens

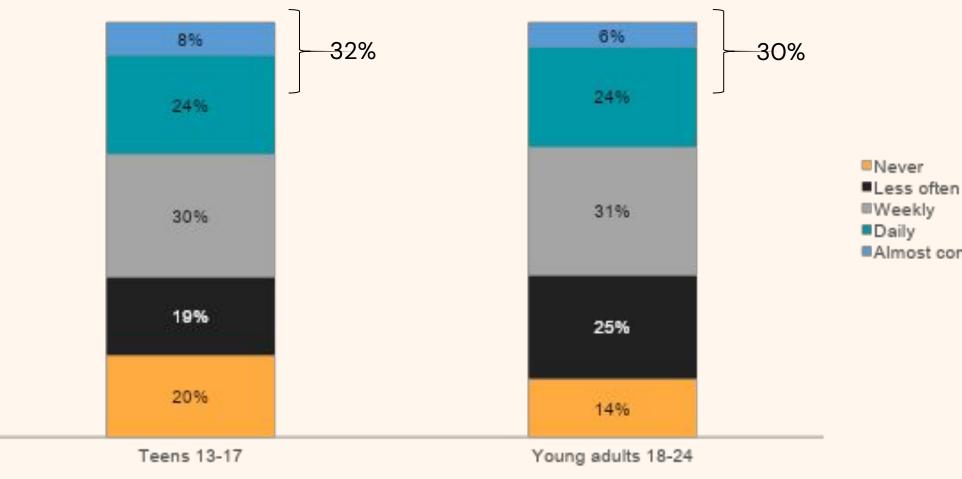


Q12d: How often do you ask your teenage child(ren) to help you with technology and/or Internet-related activities? Q12e: Which technology and/or Internet-related activities have your child(ren) helped you with?

£}

1 in 3 watched and followed celebrities, influencers daily

Frequency of watching and following celebrities and influencers



QC1: How much do you follow influencers or other celebrities online? An influencer is someone who has built a reputation for their knowledge and expertise on a specific topic

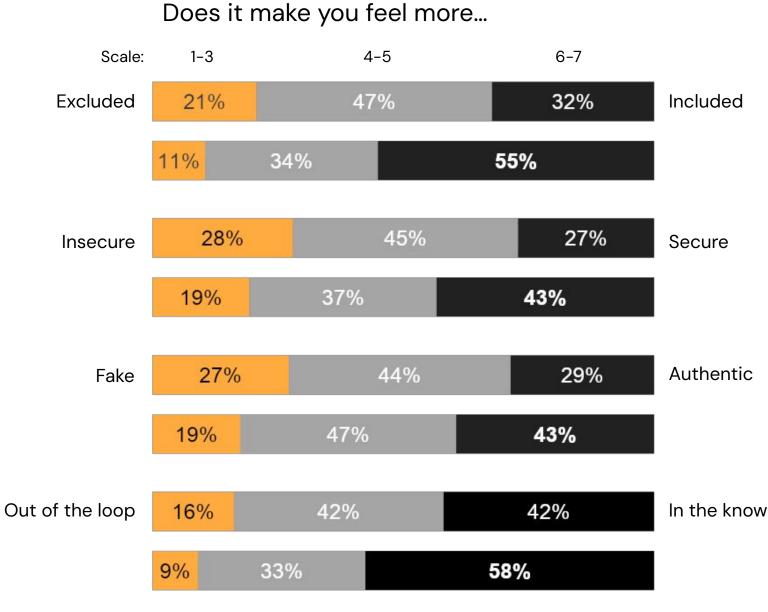


Almost constantly

Snap confidential | 49

£}

Comparing yourself to influencers and celebrities led to greater feelings of insecurity and exclusion



Base: Ages 13-24, N=6008

Follow celebrities/influencers

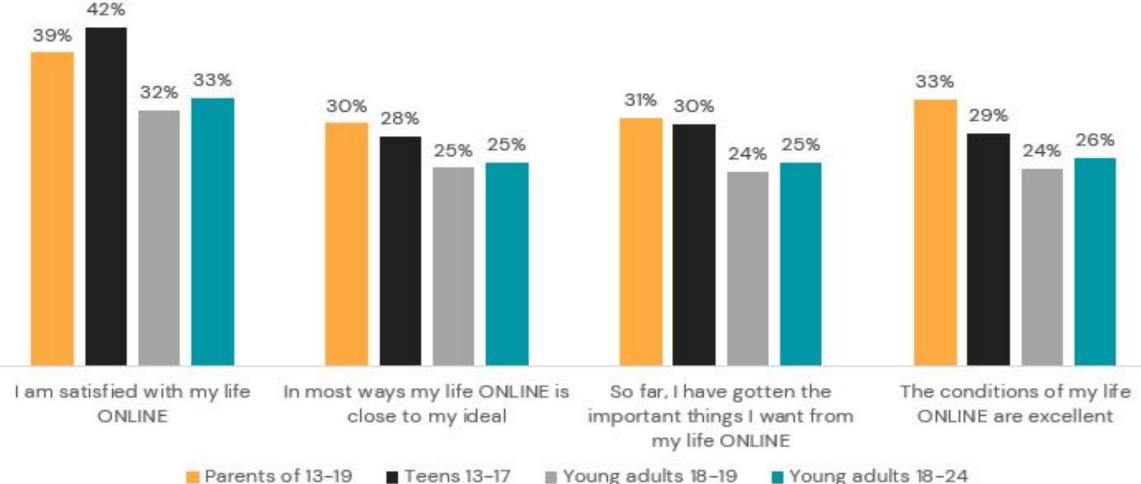
Interact with friends I know in real life

QC2_1-4: Interacting on social media with friends I know in real life makes me feel more...

QC3 1-4: Watching and following celebrities or influencers on social media makes me feel more...

Parents of 13–19s gave similar life satisfaction online ratings as teens

Life satisfaction online was lowest among 18–19 young adults



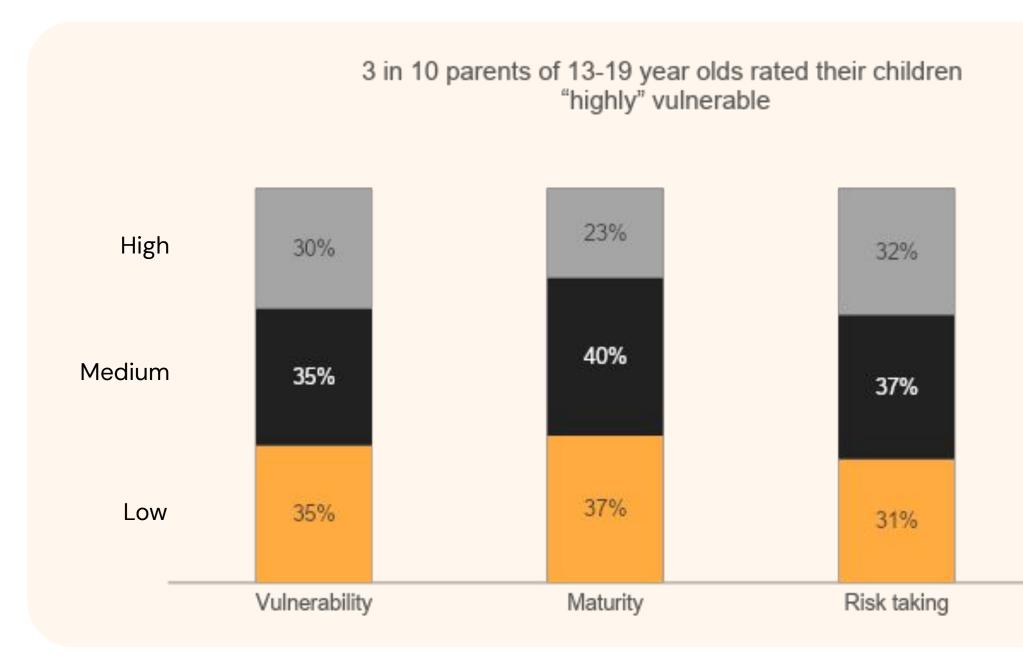
Self-reported life satisfaction online % Completely agree, agree a lot, 7-pt. scale

Q12_1: How much do you agree or disagree with the following statements...

Snap confidential | 51

£}

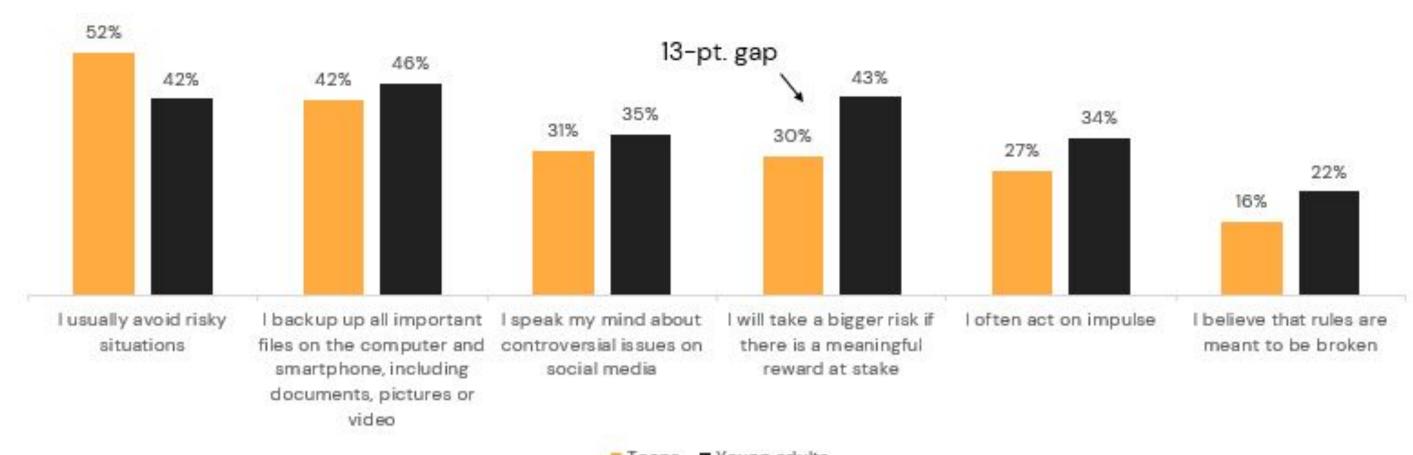
How parents saw their children on 3 dimensions



£

Young adults more often employed a risk-to-reward approach to risk-taking

Risk taking statements



Teens Young adults

Snap confidential | 53

£}

Risk-taking questions

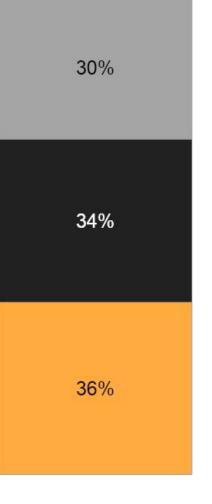
- I speak my mind about controversial issues on social media
- I often act on impulse
- I believe that rules are meant to be broken
- I usually avoid risky situations
- I will take a bigger risk if there is a meaningful reward at stake (e.g., money, recognition)
- I backup up all important files on the computer and smartphone, including documents, pictures or video (R)

High risk-taking (Score (51-100)

Medium risk-taking (Score (38-50)

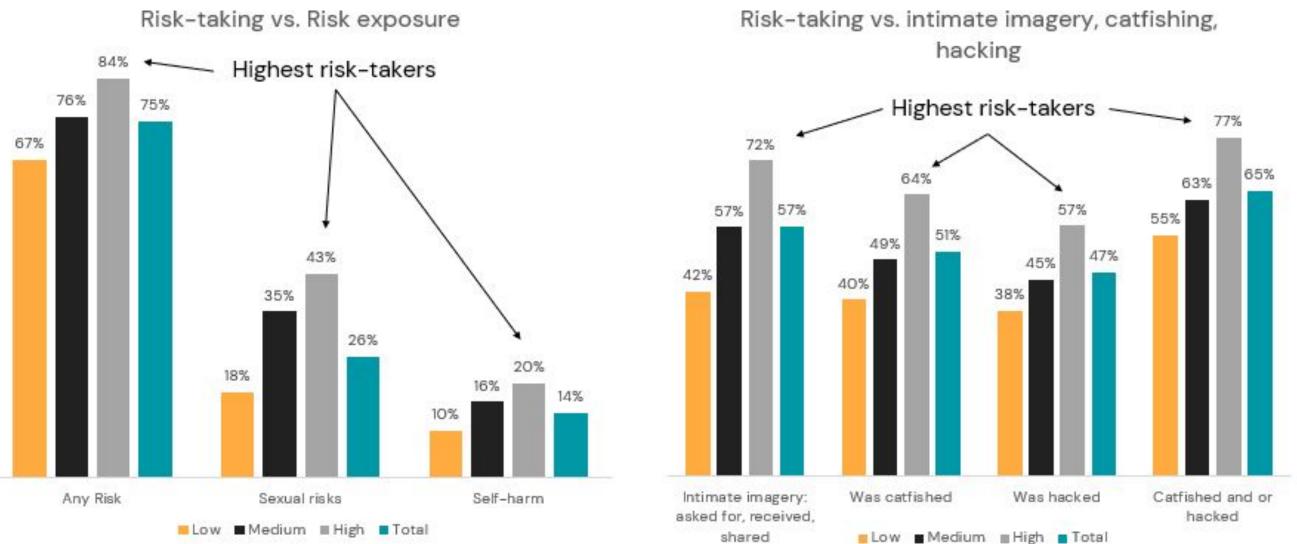
Low risk-taking Score (0-37.5)

Risk-taking segments



Median score = 43

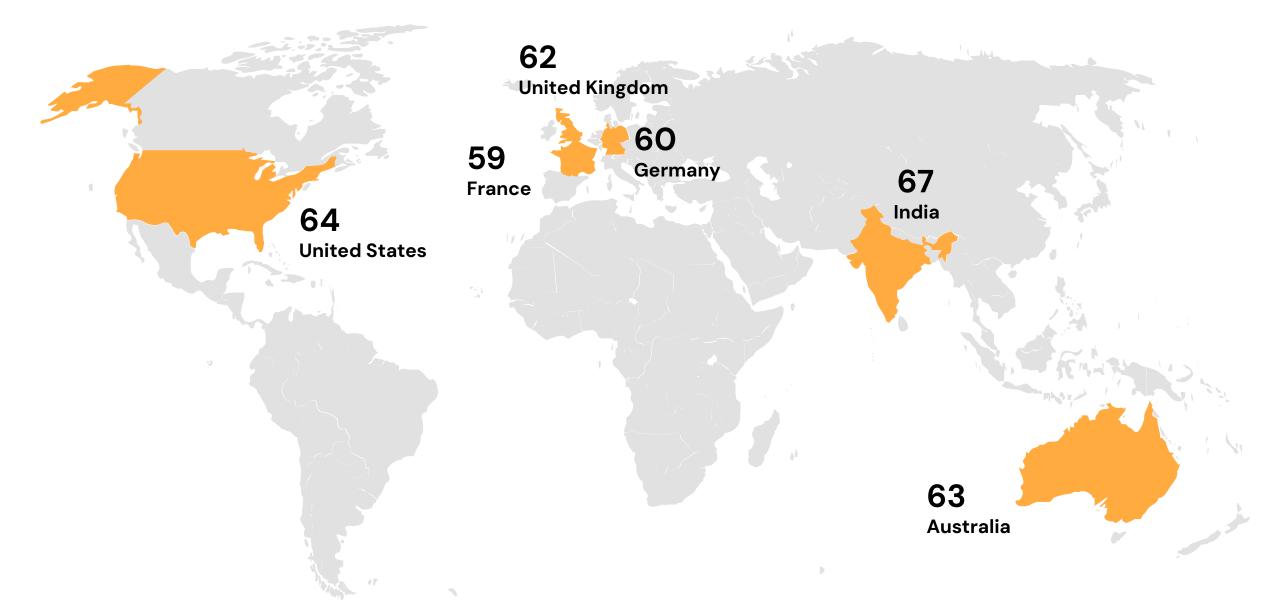
Higher risk-taking was associated with worse online outcomes



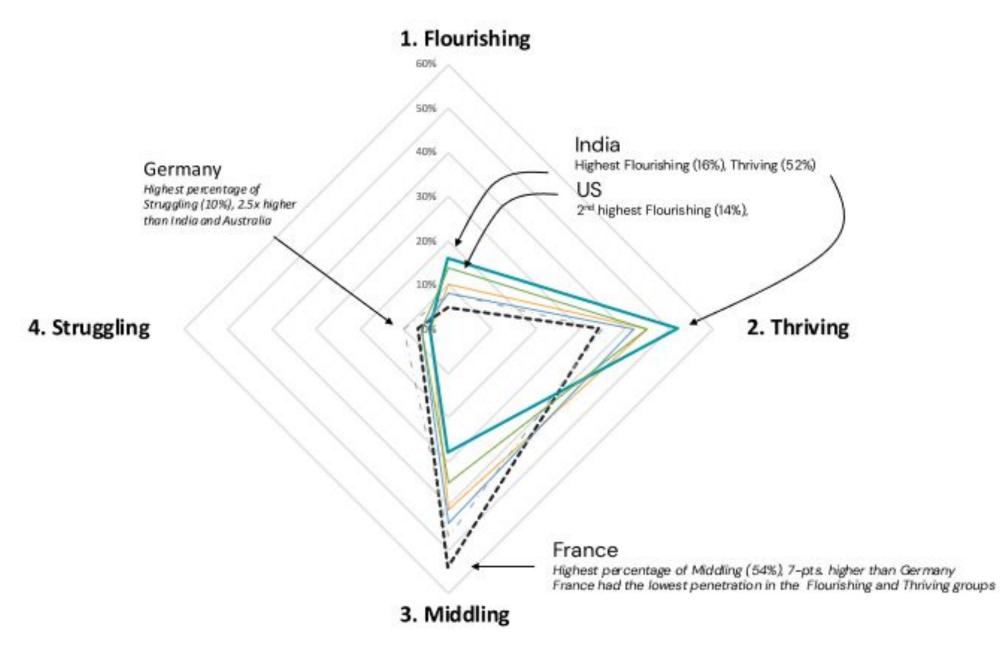
Country detail

DWBI around the world

Global average: 62



India had the highest share of flourishing & thriving respondents

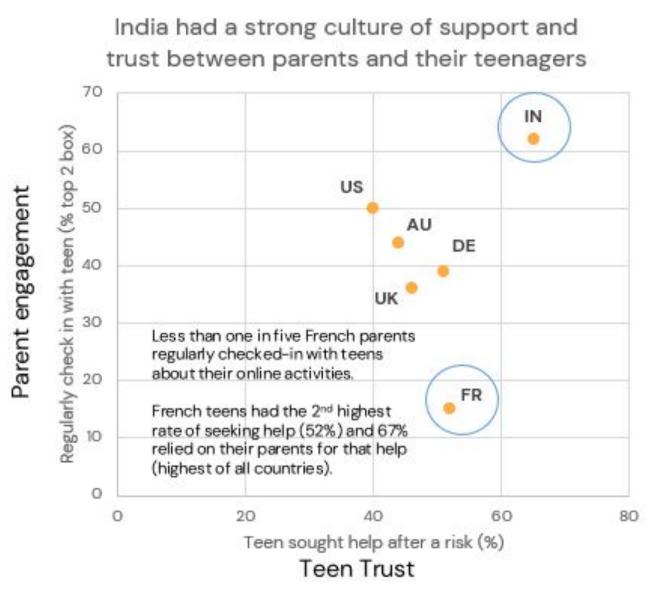




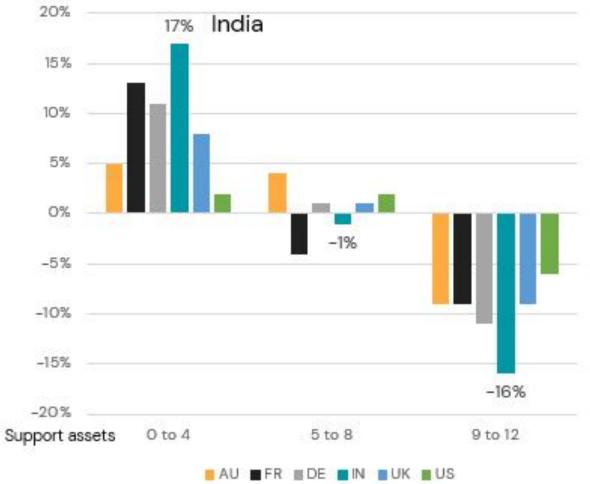
£}



India's higher DWBI driven by a strong culture of parental support



Support assets declined in all countries, especially in India



£}



Number of support ass

0 · 5 · 9 t

Parents sought help fr children with te

Tech supp Software, a Social me

Daily Snapchat us

Teens 13 Young adults 18 Parents of 13

LGBTQ+ incide

Any risk (I Personal risks (I Threatening behavior (I Sexual risks (I

	<u>2023</u>
Involved with Intimate images	59%
(me and or friend)	
Teens 13–17	49%
Young adults 18-24	68%
Intimate images passed beyond	0.00/
original recipient	28%
Teens 13-17	28%
Young adults 18-24	28%
	5000
Catfished (me and or friend)	50%
Teens 13–17	41%
Young adults 18-24	59%
Asked to share	69%
Shared	38%
Threatened with extortion	23%
Acted	92%
Hacked (me and or friend)	52%
Teens 13–17	38%
Young adults 18-24	66%
Something was stolen	51%
Threatened with extortion	20%

Acted 93%

DWBI Flourishing Thriving Middling Struggling	2022 63 10% 44% 36% 7%	2023 63 11% 42% 43% 5%
DWBI by Audience Teens 13–17 Young adults 18–24 Parents of 13–19 Males 13–24 Females 13–24	64 60 64 64 61	64 61 63 64 61
Any risk (ages 13-24) Personal risks Fake news, misinformation Threatening Behavior Unwanted contact Sexual risks Fake identity Contraband, terrorism Self Harm	74% 59% 43% 41% 34% 26% 27% 15% 14%	77% 63% 52% 54% 37% 28% 28% 16% 13%
Online life satisfaction* Offline life satisfaction* * % completely agree, agree a lot	40% 40%	38% 40%

<mark>ع</mark>

	<u>2022</u>	<u>2023</u>	
sets			
to 4	46%	46%	
to 8	28%	31%	
to 12	27%	23%	
rom tech	na	61%	
port	na	53%	
apps	na	43%	
edia	na	39%	
sers			
3–17	38%	50%	
3-24	45%	54%	
3–19	16%	24%	
ence	17%	12%	
<u>N</u>	lon-Lo	 GBTQ	<u>)+</u>
	<u>BTQ+</u>		
(net)		84%	
	65%	74%	
	46%	54%	
(net)	28%	48%	

France snapshot, DWBI = 59

Number of support ass

0 ⁻ 5 ⁻ 9 t

Parents sought help fr children with to

Tech supp Software, a Social me

Daily Snapchat us

Teens 13 Young adults 18 Parents of 13

LGBTQ+ incide

Any risk (r Personal risks (r Threatening behavior (r Sexual risks (r

	2023
Involved with Intimate images (me and or friend)	52%
Teens 13–17	38%
Young adults 18-24	67%
Intimate images passed beyond	0.00/
original recipient	23%
Teens 13-17	28%
Young adults 18-24	22%
Catfished (me and or friend)	43%
Teens 13–17	37%
Young adults 18-24	49%
Asked to share	65%
Shared	41%
Threatened with extortion	22%
Acted	86%
Hacked (me and or friend)	48%
Teens 13–17	34%
Young adults 18-24	62%
Something was stolen	47%
Threatened with extortion	22%
Acted	93%

DWBI Flourishing Thriving Middling Struggling	2022 60 4% 38% 51% 6%	2023 59 5% 34% 54% 7%
DWBI by Audience Teens 13-17 Young adults 18-24 Parents of 13-19 Males 13-24 Females 13-24	62 58 59 60 59	61 57 58 60 58
Any risk (ages 13–24) Personal risks Fake news, misinformation Threatening Behavior Unwanted contact Sexual risks Fake identity Contraband, terrorism Self Harm	76% 54% 32% 34% 25% 24% 15% 10%	75% 54% 48% 31% 37% 24% 25% 13% 10%
Online life satisfaction* Offline life satisfaction* * % completely agree, agree a lot	25% 41%	24% 41%

<mark>ع</mark>

	<u>2022</u>		2023	
sets				
to 4	51%		56%	
to 8			27%	
to 12	16%		17%	
rom tech	na		44%	
port	na		39%	
apps	na		51%	
edia	na		32%	
sers				
3–17	43%		44%	
3-24	58%		52%	
3-19	20%		17%	
ence	7%		9%	
Ν	lon-L(Gι	GBTQ	+
_	BTQ+			
(net)			78%	
	58%		68%	
(net)	33%		42%	
(net)			39%	
-				

Germany snapshot, DWBI = 60

Number of support ass

0 ⁻ 5 ⁻ 9 t

Parents sought help fr children with to

Tech supp Software, a Social me

Daily Snapchat us

Teens 13 Young adults 18 Parents of 13

LGBTQ+ incide

Any risk (r Personal risks (r Threatening behavior (r Sexual risks (r

	<u>2023</u>
Involved with Intimate images (me and or friend)	53%
Teens 13–17	39%
Young adults 18-24	67%
Intimate images passed beyond	0 5 0/
original recipient	35%
Teens 13–17	42%
Young adults 18-24	31%
Catfished (me and or friend)	46%
Teens 13–17	36%
Young adults 18-24	57%
Asked to share	69%
Shared	43%
Threatened with extortion	24%
Acted	93%
	2.201
Hacked (me and or friend)	33%
Teens 13-17	
Young adults 18-24	41%
Something was stolen	67%
Threatened with extortion	26%
Acted	93%

	2022	2023
DWBI	60	60
Flourishing	8%	8%
Thriving	38%	35%
Middling	45%	47%
Struggling	9%	10%
DWBI by Audience		
Teens 13–17	63	62
Young adults 18-24	58	57
Parents of 13–19	60	60
Males 13-24	62	61
Females 13-24	59	58
Any risk (ages 13-24)	74%	76%
Personal risks	59%	58%
Fake news, misinformation	43%	50%
Threatening Behavior	41%	40%
Unwanted contact	34%	37%
Sexual risks	26%	26%
Fake identity	27%	19%
, Contraband, terrorism	15%	16%
Self Harm	14%	13%
Online life satisfaction*	39%	35%
Offline life satisfaction*	43%	42%
* % completely agree, agree a lot	43/0	42/0

<mark>ع</mark>

	<u>2022</u>		2023	
sets				
to 4	51%		55%	
to 8	29%		27%	
to 12	20%		18%	
rom tech	na		54%	
port	na		57%	
apps	na		39%	
edia	na		27%	
sers 3-17 3-24 3-19			38% 49% 10%	
ence	11%		10%	
Ν	<u>lon-L(</u> <u>BTQ+</u>	<u>G</u> L	<u>.GBTQ</u>	<u>)+</u>
(net)	81%		88%	
(net)	64%		79%	
(net)	44%		57%	
(net)	30%		43%	

India snapshot, DWBI = 67

2022 2022

Number of support ass

0 ⁻ 5 ⁻ 9 t

Parents sought help fr children with te

Tech supp Software, a Social me

Daily Snapchat us

Teens 13 Young adults 18 Parents of 13

LGBTQ+ incide

Any risk (r Personal risks (r Threatening behavior (r Sexual risks (r

	2023
Involved with Intimate images	
(me and or friend)	68%
Teens 13–17	64%
Young adults 18-24	73%
Intimate images passed beyond	51%
original recipient	
Teens 13–17	28%
Young adults 18-24	28%
Catfished (me and or friend)	68%
Teens 13-17	62%
Young adults 18-24	75%
Asked to share	69%
Shared	56%
Threatened with extortion	38%
Acted	94%
Hacked (me and or friend)	57%
Teens 13-17	48%
Young adults 18-24	67%
_	
Something was stolen	72%

Threatened with extortion 44%

Acted 98%

	<u>2022</u>	<u>2023</u>	
DWBI	68	67	
Flourishing	16%	16%	
Thriving	56%	52%	
Middling	24%	28%	
Struggling	3%	4%	
DWBI by Audience			
Teens 13–17	70	68	
Young adults 18-24	64	63	
Parents of 13–19	69	69	
Males 13-24	67	66	
Females 13-24	67	65	
Any risk (ages 13–24)	84%	88%	
Personal risks	70%	71%	
Fake news, misinformation	62%	63%	
Threatening Behavior	49%	47%	
Unwanted contact	44%	46%	
Sexual risks	31%	31%	
Fake identity	42%	40%	
Contraband, terrorism	20%	17%	
Self Harm	20%	20%	
Online life satisfaction*	56%	52%	
Offline life satisfaction*	53%	53%	
* % completely agree, agree a lot			

۲

<mark>ک</mark>

	<u>2022</u>	2023	
sets			
to 4	29%	41%	
to 8	31%	28%	
to 12	40%	31%	
rom tech	na	82%	
port	na	64%	
apps	na	64%	
edia	na	64%	
	43% 28%	38% 41% 32%	
ence	13%	12%	
Ν	<u>lon–L(</u> <u>BTQ+</u>	 <u>.GBTQ</u>	<u>)+</u>
(net)		92%	
. ,	70%	90%	
(net)		71%	
(net)		39%	
	2070	0070	

United Kingdom snapshot, DWBI = 62

Number of support ass

0 ⁻ 5 ⁻ 9 t

Parents sought help fi children with t

Tech supp Software, a Social me

Daily Snapchat us

Teens 13 Young adults 18 Parents of 13

LGBTQ+ incide

Any risk (I Personal risks (I Threatening behavior (I Sexual risks (I

	<u>2023</u>
Involved with Intimate images (me and or friend)	52%
Teens 13–17	36%
Young adults 18–24	67%
Intimate images percent hover	
Intimate images passed beyond	26%
original recipient	100/
Teens 13–17	16%
Young adults 18-24	29%
Catfished (me and or friend)	45%
Teens 13–17	35%
Young adults 18-24	56%
Asked to share	69%
Shared	38%
Threatened with extortion	25%
Acted	94%
Hacked (me and or friend)	40%
Teens 13–17	23%
Young adults 18-24	56%
Something was stolen	53%
Threatened with extortion	21%
Acted	94%

	2022	2023
DWBI	62	62
Flourishing	9%	8%
Thriving	43%	42%
Middling	43%	44%
Struggling	5%	6%
DWBI by Audience		
Teens 13–17	65	64
Young adults 18-24	58	60
Parents of 13-19	63	62
Males 13–24	63	63
Females 13-24	60	61
Any risk (ages 13-24)	69%	74%
Personal risks	54%	57%
Fake news, misinformation	43%	47%
Threatening Behavior	29%	39%
Unwanted contact	36%	25%
Sexual risks	23%	25%
Fake identity	21%	24%
Contraband, terrorism	13%	12%
Self Harm	12%	11%
Online life satisfaction*	38%	38%
Offline life satisfaction* * % completely agree, agree a lot	40%	40%

<mark>ک</mark>

	<u>2022</u>		<u>2023</u>	
sets				
to 4	51%		54%	
to 8	28%		28%	
to 12	21%		18%	
rom tech	na		58%	
port	na		53%	
apps	na		42%	
edia	na		35%	
sers				
3–17	39%		52%	
3-24	54%		59%	
3–19	20%		19%	
	100/		110/	
ence	10%		11%	
Ν	lon-L(Gι	GBTQ)+
_	BTQ+			
(net)	76%		88%	
(net)	59%		82%	
(net)	38%		65%	
(net)			42%	
-				

United States snapshot, DWBI = 64



Involved with Intimate images
Teens 13-17
Young adults 18-2458%
58%
53%
62%NumIntimate images passed beyond
original recipient
Teens 13-17
Young adults 18-2424%
41%
16%ParCatfished (me and or friend)
Teens 13-17
Young adults 18-2454%
51%
51%
57%54%
51%

Asked to share 69% Shared 39% Threatened with extortion 20% Acted 93%

Hacked (me and or friend)49%Teens 13-1742%

Young adults 18-24 56%

Something was stolen 52% Threatened with extortion 19% Acted 95%

	2022	2023
DWBI	64	64
Flourishing	13%	14%
Thriving	45%	45%
Middling	38%	35%
Struggling	7%	6%
DWBI by Audience		
Teens 13–17	66	66
Young adults 18-24	61	61
Parents of 13-19	65	66
Males 13-24	65	64
Females 13-24	62	63
	740/	770/
Any risk (ages 13–24)	71%	77%
Personal risks	56%	63%
Fake news, misinformation	45%	52%
Threatening Behavior	37%	45%
Unwanted contact	29%	35%
Sexual risks	25%	30%
Fake identity	25%	27%
Contraband, terrorism	16%	19%
Self Harm	14%	15%
Online life satisfaction*	44%	42%
Offline life satisfaction*	45%	44%
* % completely agree agree a lot		

* % completely agree, agree a lot

Number of support as

Parents sought help fi children with t

Tech supp Software, a Social me

Daily Snapchat u

Teens 13 Young adults 18 Parents of 13

LGBTQ+ incide

Any risk (Personal risks (Threatening behavior (Sexual risks (<mark>ک</mark>

	<u>2022</u>		2023	ı
sets				
to 4	44%		42%	
to 8	28%		30%	
to 12	29%		28%	
rom tech	na		56%	
port	na		53%	
apps	na		44%	
edia	na		41%	
sers				
3–17	37%		39%	
3-24	42%		38%	
3–19	17%		22%	
	0.000		100/	
ence	20%		18%	
Ν	lon-L(Gι	GBTQ	+
	BTQ+			
(net)	78%		90%	
(net)	62%		83%	
(net)	42%		65%	
(net)			44%	

DWBI detail

 $\mathbf{\hat{s}}$

The Digital Well Being Inventory – 20 items

Positive emotion	 Often felt proud Often felt delighted I generally felt that what I did online was valuable and worthwhile Felt the things I did online gave me a sense of accomplishment and pride
Engagement	 Have had more good times than bad times online Got completely absorbed in what I was doing online Often felt really interested in what I am doing online Felt excited and interested in things online
Relationships	 Was very satisfied with my personal relationships online Have friends who really listen to me when I have something to say online Received help and support from others online when I needed Have people in my life online who really care about
Negative emotion	 Worried a lot that other people might not like me Worried about what other people might be saying about me online Often felt lonely Often felt left out and not close to anyone
Achievement	 Stayed informed so I felt in touch with what's happening in my community and Learned how to do things that are important to Was able to grow in my skills and abilities Learned things that gave me more self-confidence

and the world

Risk definitions

Risk	Definition
Account hijacking	Someone used my social media account or email to post or send things that did not come from me. [Includes so account to post messages pretending to be me.]
Fake news or misinformation	I saw or read a news story or learned something online that appeared to be true but turned out to be false and m images and videos.
Hate speech	l received or was exposed to speech that attacked a person or group based on factors such as age, gender, natic disability, pregnancy, veteran status, or sexual orientation.
lllegal drug sales	I was sent/exposed to content promoting the sale, distribution, or delivery of illegal or counterfeit drugs through platforms.
Weapons sales	l was sent/exposed to content promoting the sale, distribution or delivery of guns and ammunition or other dang Internet or online platforms.
Online bullying & harassment	I have been bullied, harassed, teased, or called hurtful names online
Online impersonation	I have had experiences where someone had approached me using a fake identity online
Non-consensual intimate imagery	Sexually explicit content produced or distributed without the consent of the people depicted.
Thoughts of self-harm	I have had thoughts about harming myself as a result of interacting online
Thoughts of suicide	I have had thoughts about suicide as a result of interacting online.
Threats of violence	Someone online threatened to harm me, another person, or place.
Unwanted contact	Being personally contacted by someone who obtained my information online that I don't want to interact with or [could include people 'following' me online to see my location, what I am doing, who I am with, spam accounts tha back, etc.]
Unwanted sexual attention	I received unwelcomed sexually-oriented teasing, joking or flirting
Violent extremism or terrorism content/messages	I was sent/exposed to extremist online communications or content that encouraged and condoned acts of violer religious, political, or racist beliefs.

someone using my phone or

misleading. This includes altered

tional origin, religion, race,

h the Internet or online

ngerous weapons through the

or didn't expect to hear from. hat tried to lure me to follow

lence based on things like

Risk definitions (sub-category)

Online bullying & harassment

Disrespecting: Someone dissed or disrespected me online.

Cyberstalking: A person tracked or followed me making me feel very uncomfortable and fearful.

Damaging my relationships: Someone tried or succeeded in harming my relationships by spreading rumors or lies

Doxing: A person collected and distributed private personal information about me (e.g., name, age, email, address, phone number, images, etc.) without my permission.

Excluding: Someone deliberately left me out of an online group or text/message thread.

Flaming: A person sent me angry, hurtful, or abusive message(s) or email(s).

Teasing, name calling, purposeful embarrassment: Someone teased, called me offensive names, or embarrassed me online on purpose.

Trolling: Someone deliberately made unsolicited and/or controversial comments to try and provoke an emotional reaction and engage me in a fight or argument

Dislike and contempt for females/Misogyny: I received or came across hurtful, hateful or sexist images or content based on my gender

Non-consensual intimate imagery

Unsolicited sexual content: I received or came across unwanted sexual images, messages, or videos.

"Revenge porn": Someone posted or shared sexually explicit images or videos of me online without my permission.

Sexual solicitation: A person asked me to engage in sexual activities or sexual talk, or to provide personal sexual information, including asking for or demanding nude images.

Online impersonation

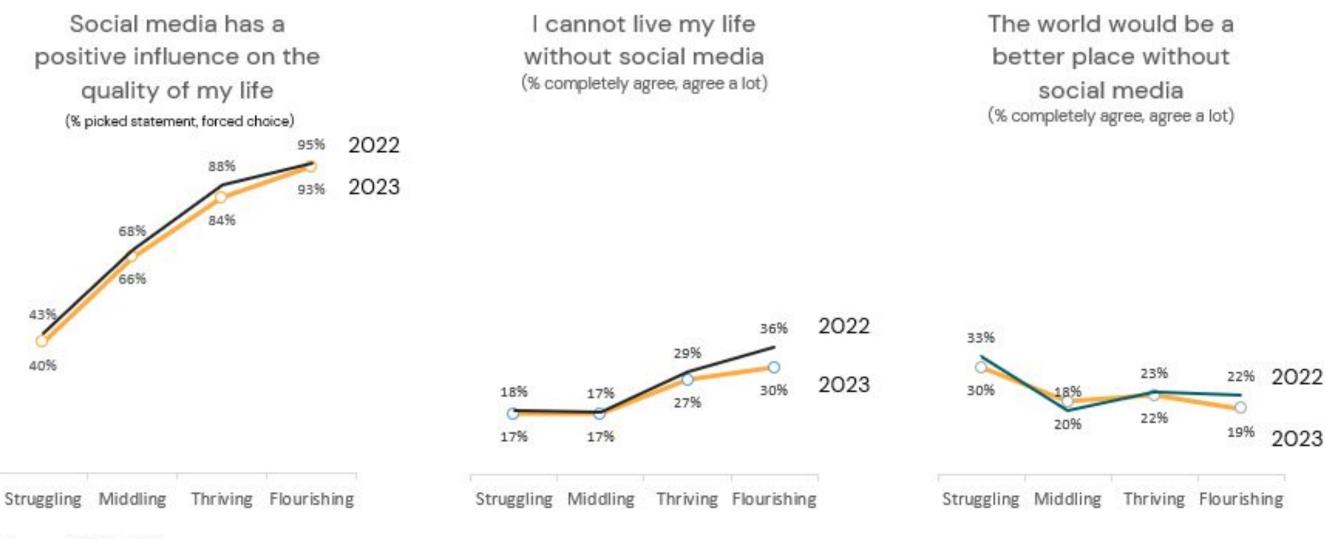
Someone impersonated me online and made false or malicious statements while pretending to be me

A user pretended to be someone else to try and sell me something or for financial gain

A user pretended to be someone some else to try and establish a relationship with me

Someone pretended to be a celebrity or represent a brand to entice me to interact with them

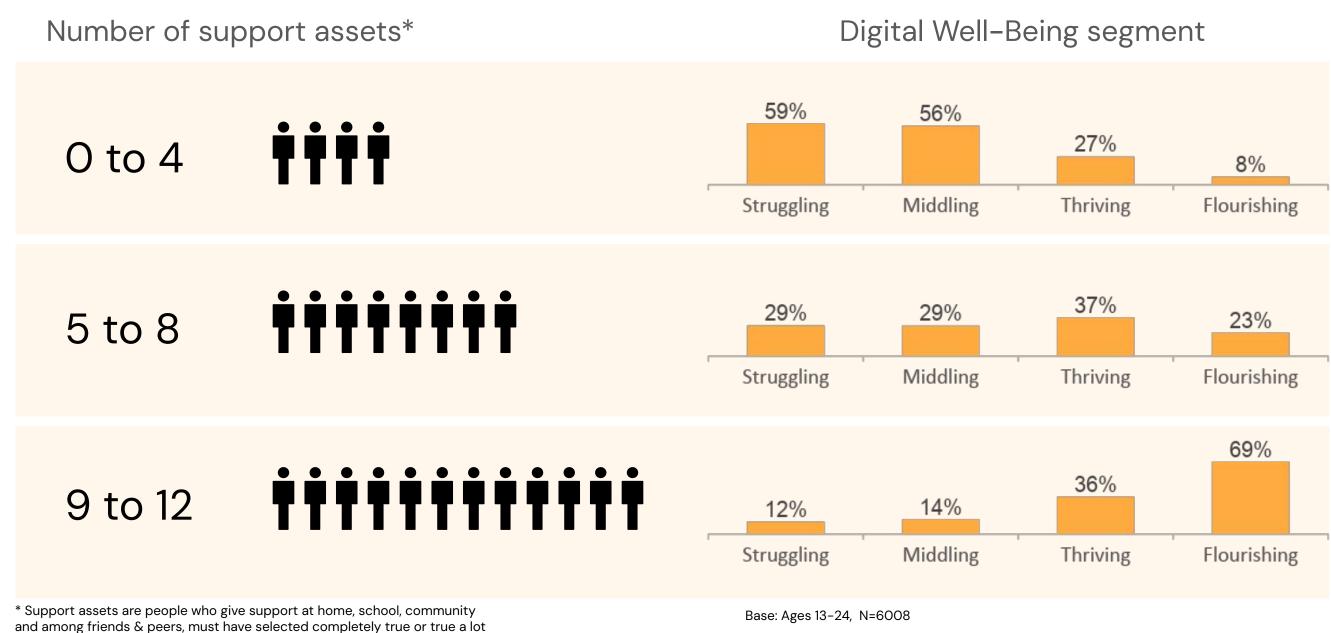
DWBI relationship with social media



Base: ages 13-24, N=6008

Q12b. Which of the following is closer to your view about social media? Q26. How true is each statement for you personally?

Stronger support networks were associated with higher DWBI





£}

Flourishing profile

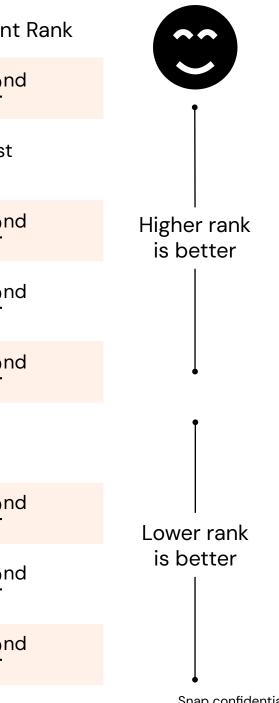
		0000
DWBI	84	1 st
Use Snapchat daily	46%	2 nd
Support assets (9–12)	60%	1 st
Life satisfaction online (very high)	70%	1 st
Experienced a risk past 3 months	71%	1 st
Intimate imagery exposure (asked, received, sent)	35%	1 st
Exposure to catfishing (happened to me)	32%	2 nd
Social media account or device hacked	25%	4 th
Risk taking (high)	35%	1 st



Thriving profile

Segmen

DWBI	69	2 ^{nc}
Use Snapchat daily	47%	1 st
Support assets (9–12)	28%	2 nd
Life satisfaction online (very high)	30%	2 nd
Experienced a risk past 3 months	78%	2 ^{nc}
Intimate imagery exposure (asked, received, sent)	41%	2 nd
Exposure to catfishing (happened to me)	40%	2 nd
Social media account or device hacked	31%	2 nd
Risk taking (high)	34%	2 ^{nc}

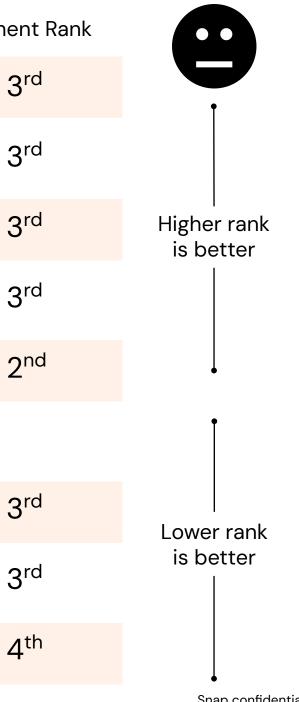


Middling profile

		Segment R
DWBI score	55	3 rd
Use Snapchat daily	45%	3 rd
Support assets (9–12)	10%	3 rd
Life satisfaction online (very high)	7%	3 rd
Experienced a risk past 3 months	80%	2 nd
Intimate imagery exposure (asked, received, sent)	44%	2 nd
Exposure to catfishing (happened to me)	36%	3 rd

Social media account or device hacked	31%
---------------------------------------	-----

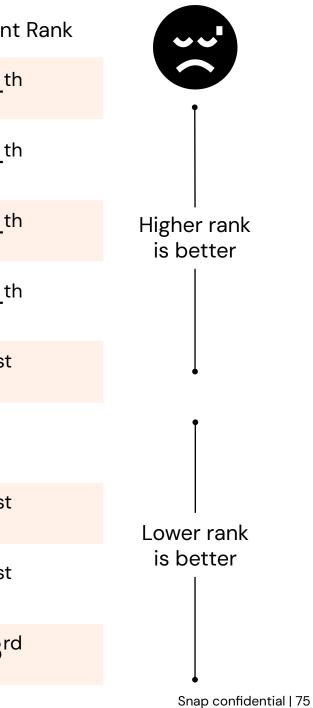
Risk taking (high)



30%

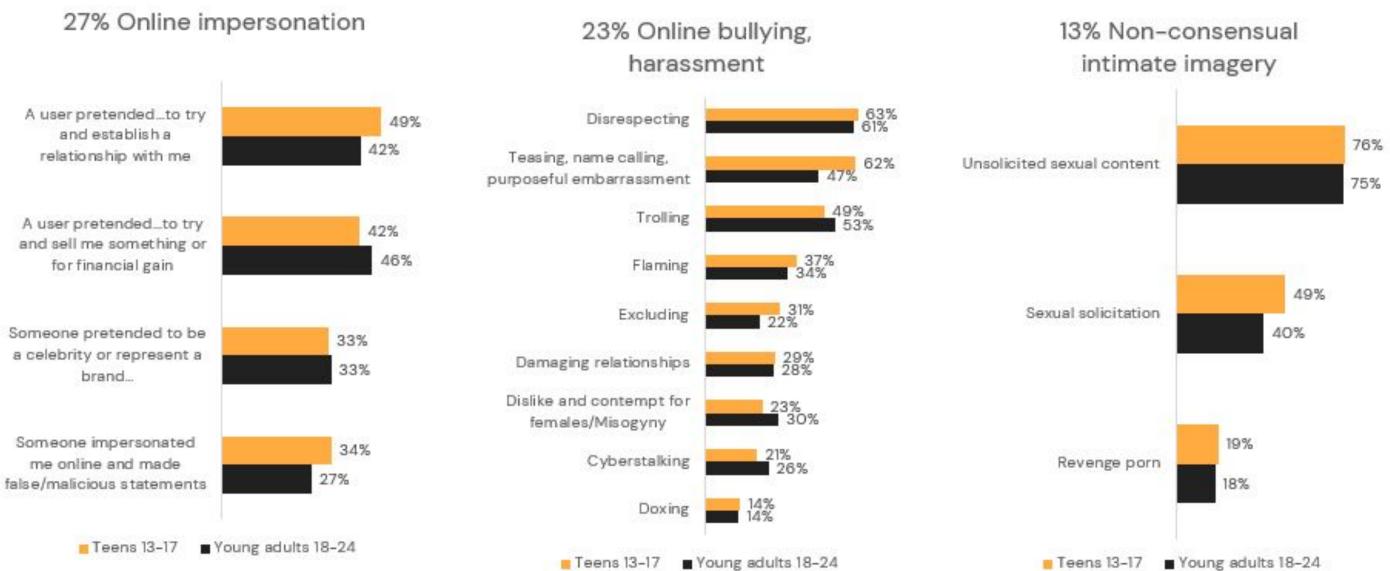
Struggling profile

			0
	DWBI score	37	4 th
	Use Snapchat daily	45%	4 th
	Support assets (9–12)	7%	4 th
	Life satisfaction online (very high)	2%	4 th
	Experienced a risk past 3 months	83%	1 st
	Intimate imagery exposure (asked, received, sent)	53%	1 st
	Exposure to catfishing (happened to me)	43%	1 st
	Social media account or device hacked	35%	1 st
	Risk taking (high)	31%	3 ^{rc}



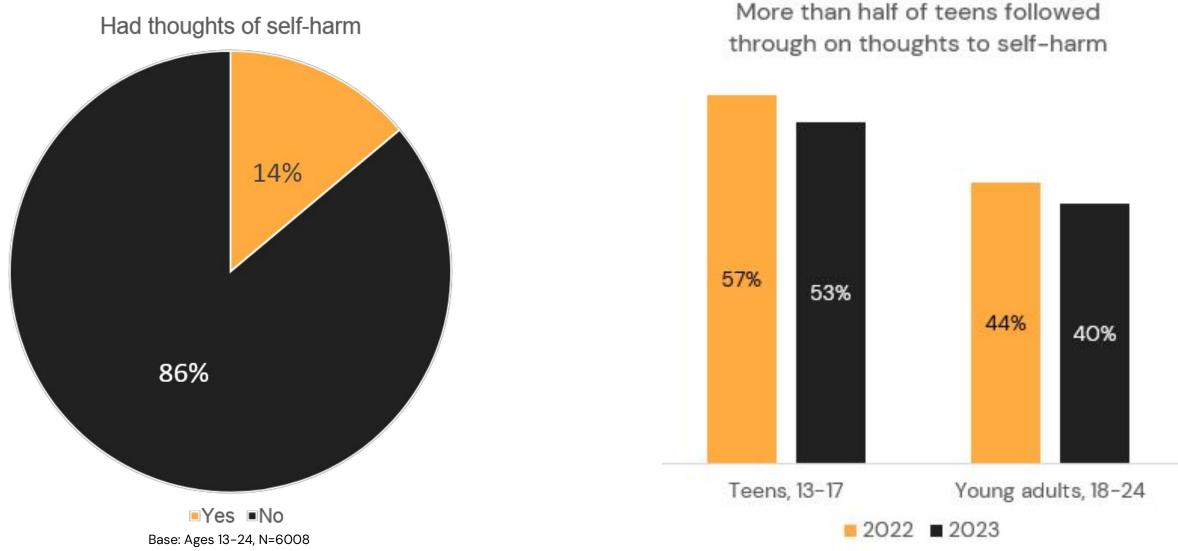
Risk detail

Risk sub-categories



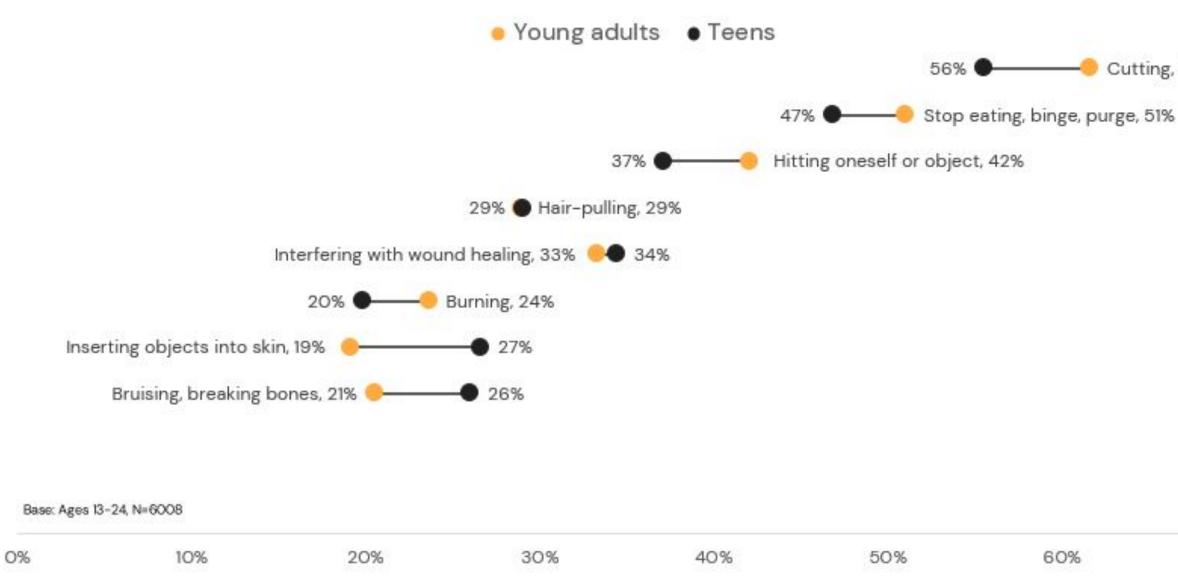
1 in 7 had thoughts of self-harm

Unchanged from 2022



Q5. Which, if any, of the following have happened to you personally ONLINE, on any electronic device during the past three months? Q6D: You mentioned that had thoughts of self-harm. Did you follow through on thoughts to harm yourself?

Young adults reported higher levels on most types of self-harm



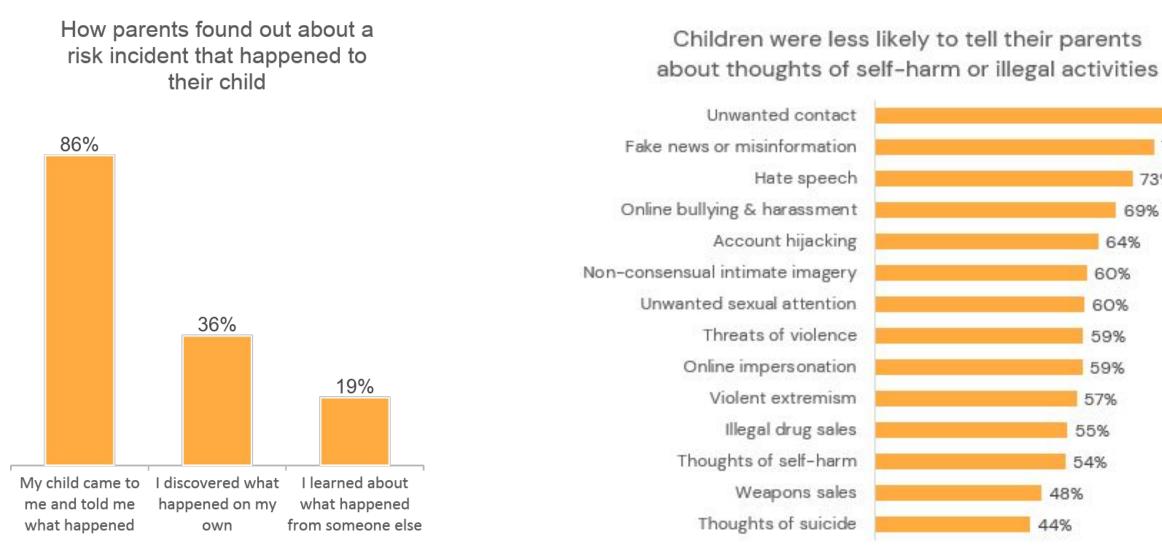
Cutting, 62%



£

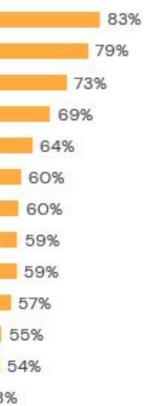
Most children told their parents about a risk incident

But were less likely to share information about more serious risks

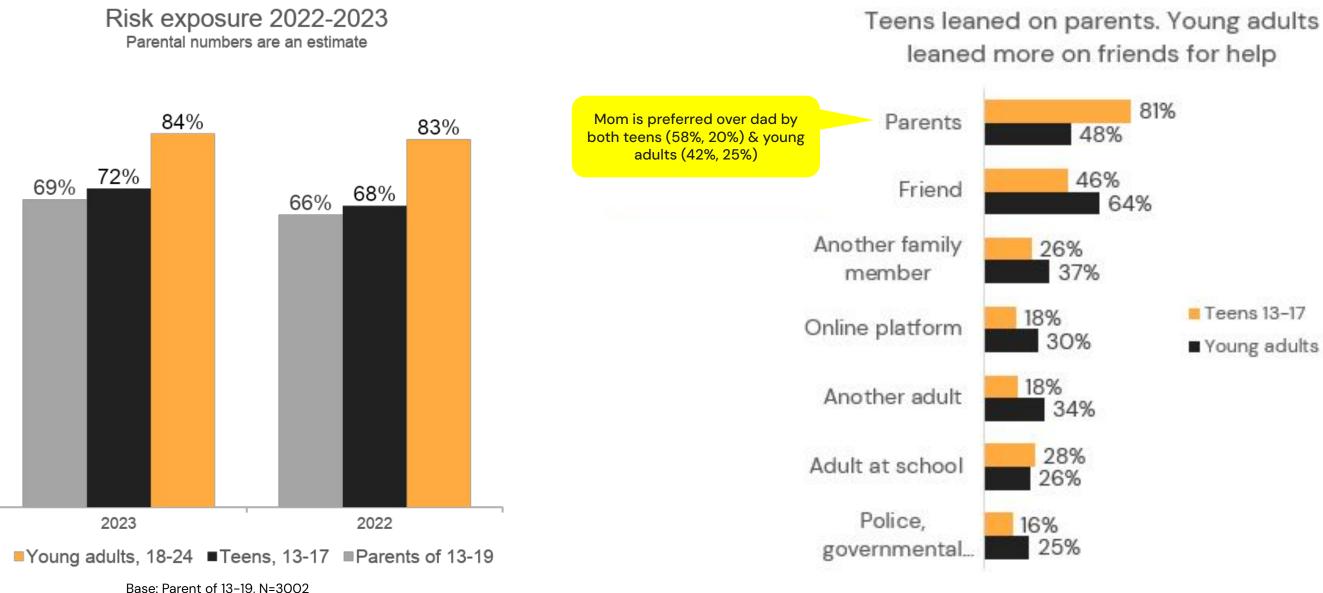


Base: Parent of 13-19, N=3002

Q10: You mentioned that your child experienced incidents online during the past three months. How did you learn about what happened to your child?



Parents were good at estimating risk exposure for teens



Q7: You mentioned that you experienced incidents online such as ... during the past three months. After what happened to you, did you talk with or seek help from anyone? Q8. Who did you talk with or seek help from?

81%

Teens 13-17 ■ Young adults 18-24 <mark>ر ک</mark>