# Lesson 114 • the sound oa

### Learning objectives

Children will:

- identify the sound oa.
- read and write oa words.
- make compound words.

### **Common Core State Standards**

#### Reading

#### Phonics and Word Recognition:

**RF.2.3** Know and apply grade-level phonics and word analysis skills in decoding words.

**RF.2.3.A** Distinguish long and short vowels when reading regularly spelled one-syllable words.

**RF.2.3.B** Know spelling-sound correspondences for additional common vowel teams.

**RF.2.3.C** Decode regularly spelled two-syllable words with long vowels.

**RF.2.3.F** Recognize and read grade-appropriate irregularly spelled words.

#### Fluency:

**RF.2.4** Read with sufficient accuracy and fluency to support comprehension.

**RF.2.4.A** Read grade-level text with purpose and understanding.

#### Language

#### **Conventions of Standard English:**

**L.2.2** Demonstrate command of the conventions of standard English capitalization, punctuation, and spelling when writing.

**L.2.2.D** Generalize learned spelling patterns when writing words.

## Word families

soap, moan, loaf, oats, road, toad, roast, coast, toast, coat, boat, float, goat, soak, oak, foam, goal

### Vocabulary words

picture, flowers, house, find, waterfall, thunderstorm, sailboat, raincoat, tophat, houseboat, overcoat

### Extra assistance

The digraph *oa* makes the same long *o* sound as the split digraph *o-e*, for example, *boat* and *bone*. There is no rule for when to use one or the other, the individual spellings must be learned. It may help to make a divided list of long *o* sound words with *o-e* on one side and *oa* on the other, (you may want a third section for other spellings eg *toe*, *bow*, *go*) that students can refer to when writing in class.

### **Classroom activities**

#### For Starters

Put the rime *oast* on the board in magnetic letters. Put all the letters of the alphabet around it. Students take turns to make *oast* words by simply changing the initial phoneme. Can anyone use a blend at the start?

Change the rime to oat, then oad, and repeat the activity.

#### Memory Game

Write the word *overcoat* on the board. Sound it out with the class and discuss the two words within it. Have students trace the word on someone's back or in the air with their finger. Rub out the word and write these words on the board: offcoat, overcoat, offercoat, overcote, over cot. Ask them to identify which is correct, then discuss what is wrong with the other versions.

Reading Eggs Lesson sequence	TEACH Content and skills	PRACTICE Children will:	APPLY
Hear: Animated Lesson	Introduce the digraph <i>oa</i> making the <i>long o</i> sound through the song <i>Oats wants to go to Ireland</i> .		Worksheet 1 Phonics
Write: Syllable Crunch, Broken Sentence, Bird Words	Identify syllables in a word and make the word. Recognize correct word order for a sentence.	select the correct syllables to make the word. Choose the correct words to make a sentence.	Worksheet 2 Reading
Find: Word Family, 1, 2, 3, 4, Hairy Heads	Identify the correct onset letter to complete a word. Identify the order of a sequence of events. Recognize a given word.	choose the correct letter to make the word. Put pictures in order to show a sequence. Find the given word in a group.	Worksheet 3 Vocabulary
Vocabulary: Today's Topic Words, Scrapbook, Groups	Build vocabulary skills: Recognize key vocabulary. Identify parts of a compound word. Recognize categories of words.	match pictures to words. Choose two words to make a compound word. Match pictures to categories.	Worksheet 4 Check
Read: Book	Read aloud book.	listen, follow the reading and read along.	<b>Reading Eggs Story book</b> Goat on a Boat

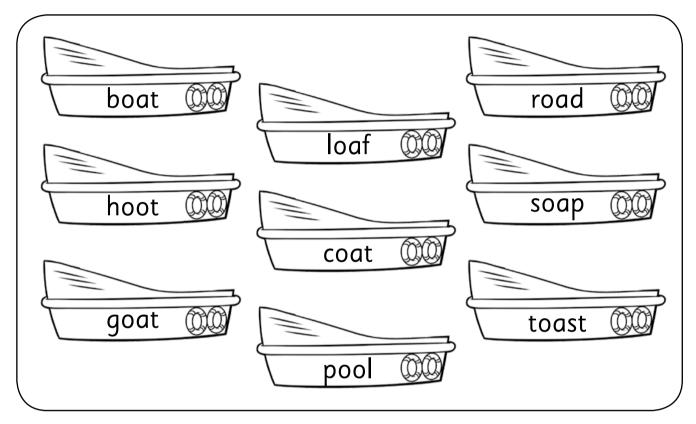
Name



## **Phonics**

Lesson 114 · Worksheet 1

**1** Color the boats that have an **oa** sound.



**2** Use Floaty Boat's **oa** to make words. Write each word. Read each word.



- **1** Read the text.

The goat has a soak in some foamy soap. "My goal today is to get on a boat," said the goat. "I cannot miss that boat!"

Underline the correct answer.

- 2 Who has a soak?
  - the boat
  - the soap
  - the goat
  - the foam
- **3** What is the goat's goal?
  - to have a soak
  - to get on a boat
  - to miss the boat
  - to make some foam
- **4** What can the goat not miss?
  - the bus
  - the party
  - the soap
  - the boat



Reading

Lesson 114 · Worksheet 2


Name



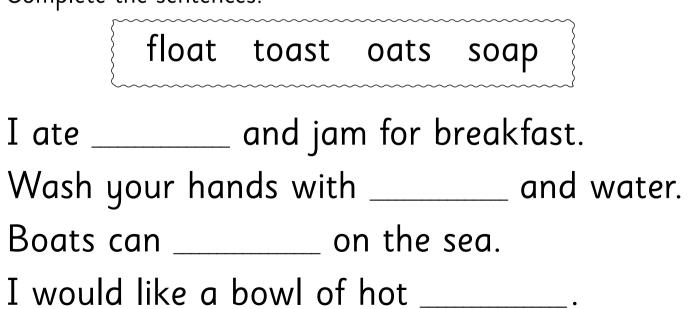
## Vocabulary

Lesson 114 · Worksheet 3

**1** Match each word to a picture.



2 Complete the sentences.



## Check

00

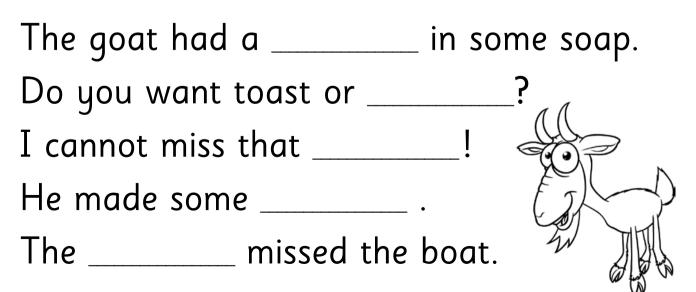
Lesson 114 · Worksheet 4

**1** Circle the rhyming word in each row.

goat	heat	foot	boat	part
soak	seek	sink	park	oak
goal	foal	hill	girl	fall
toast	feast	nest	roast	taste

2 Complete the sentences.

goat oats boat soak toast



LESSON	114 ·	the	sound	oa
--------	-------	-----	-------	----

<b>Goat on a Boat ·</b> Word count: 171 • Excerpt: 66 words											Color each a	soap for Da word										
The	go	at	h	as	a		SO	ak in			some		ome foamy		foamy soap.							
•	•			•	•		•		•		•		• •		• •							
"My	g	bal	t	oda	IJ	i	S	to	to ge		t	on	to	a	Ł	oat,"						
•		•		• •	•		•	•		•	•		•	•		•						
said	th	e	god	at.		"	I	car	nnot		miss		that		boat!"							
•	•		•			•		•	•		•		•			•						
"Do	Ι	w	ant	t	oas	t	or	0	oats?"		the goa		oat	moans.								
•	•		•		•		•		•			•		•		•						
"I	wa	nt	bo	oth.	"		ŀ	le	e cuts		cuts			the	l	oaf.		He				
•	•			•		_		•		•		•		•		•						
make	s s	om	ne	toa	st.			The g		goa		goa		eat	s	his	5	toast				
•		•		•				•		•		•		•		•						
and	his	s	oat	s.		"]		car	าทด	not		ot		ot		iss	tł	nat	ł	oat!"		
•	•		•			•		•	•			•		•		•	.»					
The		gc	at	r	nee	ds		to			get		get		his		coat.					
•			•		٠			•				•			•			•	. 6.30			

## Activity 1

Draw and color a piece of toast each time you read the book.

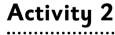


I read Goat on a Boat \_\_\_\_\_ times!

## Activity 3

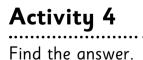
Draw and label the *oa* words.

I can draw and label oa words.



Color the dialogue. Question = blue Exclamation = green

I can read dialoque.







What is goat's goal? What does he eat? What does he wear?

I can understand the book, Goat on a Boat.





cut

## Goat on a Boat


Level	Word count	Lexile
5	171	320L

Words to know						
<b>oa</b> words						
goat boat	toast					
boat	coat					
soak	road					
soap	coast					
oats						

Reading Eggs Goat on a Boat Copyright © 2020 Blake eLearning

www.readingeggs.com

Written by Katy Pike Editor: Amy Russo Design and layout: The Modern Art Production Group



Written by Katy Pike

The goat has a soak in some foamy soap.

"My goal today is to get onto a boat," said the goat. "I cannot miss that boat!"

4

3



"Do I want toast or oats?" the goat moans. "I want both."

He cuts the loaf. He makes some toast. The goat eats his toast and his oats. "I cannot miss that boat!"

Goat on a Boat • Level 5 • 978-1-76020-737-3
cut

6

5

fold

Goat on a Boat • Level 5 • 978-1-76020-737-3



The goat needs to get his coat.

"Do I need a raincoat or an overcoat? A raincoat will stop me getting soaked. I cannot miss that boat," said the goat.

8

7



The goat needs to get on the right road.

"Do I take the oak road or the coast road?" said the goat. "The coast road will take me to the boats."

Goat on a Boat • Level 5 • 978-1-76020-737-3
cut

9

10

fold

Goat on a Boat • Level 5 • 978-1-76020-737-3



The goat needs to find the right boat. "Is it a sailboat or a row boat?" asked the goat.

"It's a ferry boat," said the goat. "Whoa! Don't go little boat."

The goat missed the boat.

12

11





The goat will catch the next boat. "I cannot miss that boat," said the goat.

Goat on a Boat · Level 5 · 978-1-76020-737-3 <b>13</b>	14	Goat on a Boat • Level 5 • 978-1-76020-737-3
Focus Questions		Reading
What is the goat's goal? What did the goat do before getting on the boat?		The goat needs to find the right boat. I'd like a boat with
Circle the <b>oa</b> words in the story.		For lessons, games and hundreds more books head to www.readingeggs.com