Daily Market Brief

Jun 18, 2025 (UTC -02:00)

Peter Chung | Head of Research Min Jung | Research Analyst

BTC	\$104,559.81	S&P500	5,982.72	US 10Y	4.3940%	WTI	\$73.63
	-2.0%		-0.8%		-0.0542PPT		+4.8%
ETH	\$2,509.59	Nasdaq	19,521.09	DXY	98.84	Gold	\$3,405.62
	-1.2%		-0.9%		+0.9%		-0.3%

- The market continues to slide with no significant headlines from the Middle East. As of now, \$BTC is trading at \$104,559 and \$ETH at \$2,509. Bitcoin dominance stands at 64.79%.
- The U.S. Senate passed the GENIUS Act—the first major crypto bill to clear the chamber—with a 51-23 vote. The bill now moves to the House, which will decide whether to adopt the Senate's version or advance its own (see below).
- Other notable headlines include: VanEck's Solana ETF, ticker symbol VSOL, has been listed on the DTCC website; JPMorgan is set to launch its 'deposit token' JPMD on Base in a pilot involving Coinbase; and Coinbase is seeking SEC approval to offer tokenized equities trading.
- Over the past 24 hours, the top three gainers were \$SAROS, \$BSV, and \$KET, while the top three losers were \$SPX, \$ZBCN, and \$TKX.

GENIUS Act Nears Retail Giants' Stablecoin Future

If the Senate-passed GENIUS Act gains House approval and is enacted, it would open the door for banks, fintechs, and retailers to adopt USD stablecoins, potentially expanding the market to \$2 trillion, per Treasury Secretary Scott Bessent. This is significant given distributors' critical role in stablecoin adoption, as revealed by Circle's recent IPO disclosure, which attributed 60% of its revenue to distribution. Already, rumors have been swirling that retailers like Walmart and Amazon are exploring stablecoin offerings to reduce payment fees. A WSJ story last week on this development rattled traditional payment networks, with Visa and Mastercard losing \$60B in market value. In an industry prone to hype, you know it's a true innovation when the disrupted parties – here, traditional payment networks – are clearly impacted.

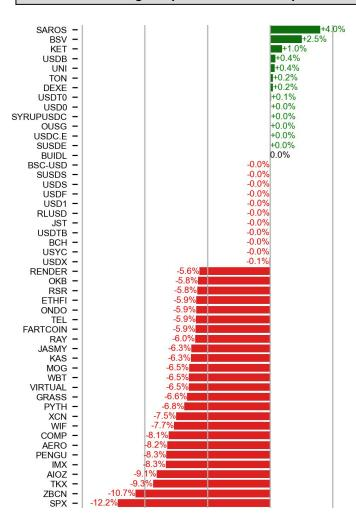


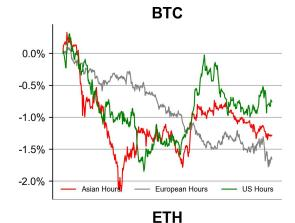
Source: Bloomberg



24H Price Change (Top/Bottom 25 from Top 200)

Time Zone Analysis

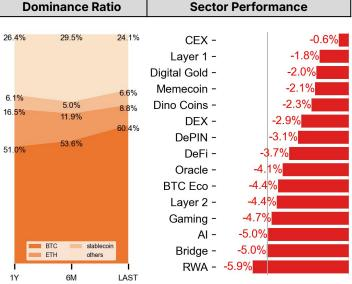


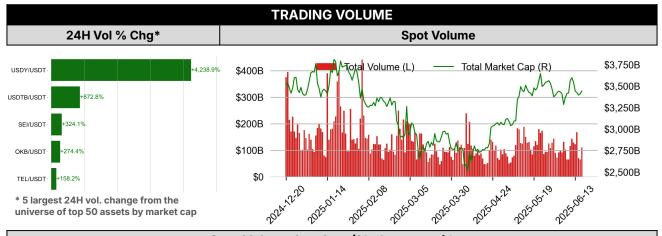


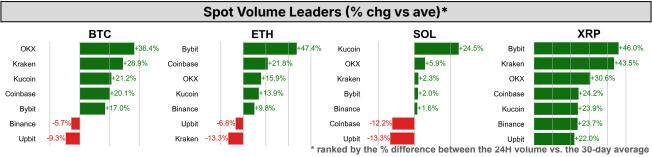




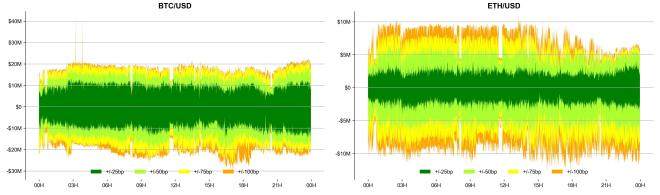


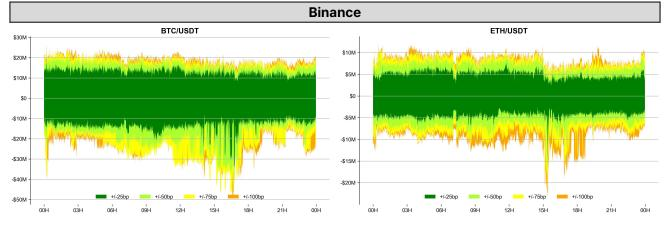






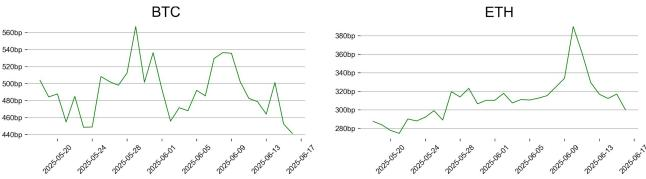
ORDER BOOK DEPTH (within 1% best bid/ask) Coinbase BTC/USD S10M

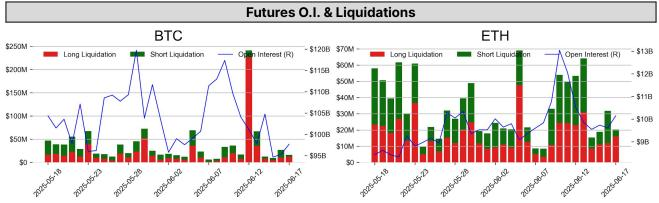


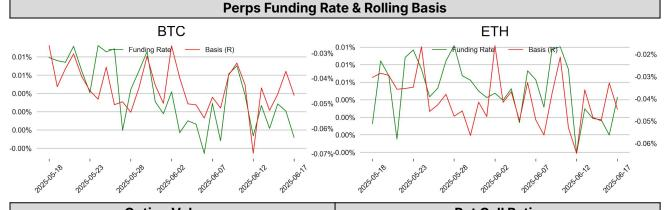


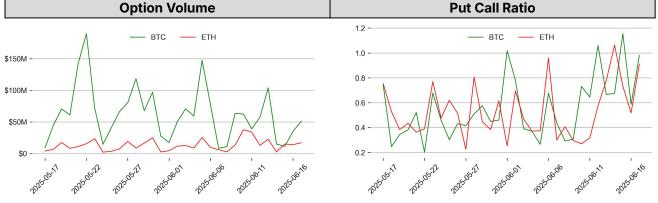


DERIVATIVES Open Interest / Market Cap BTC ETH





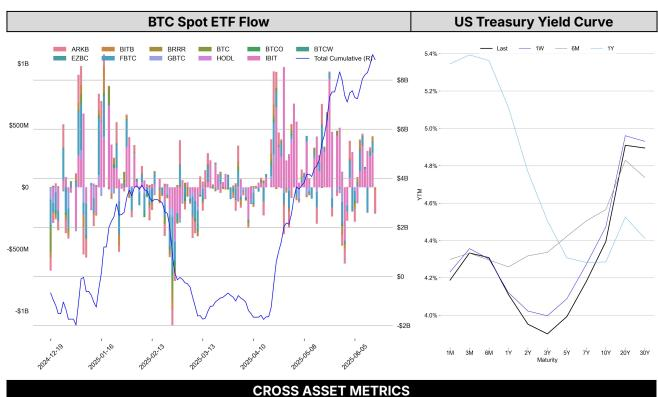


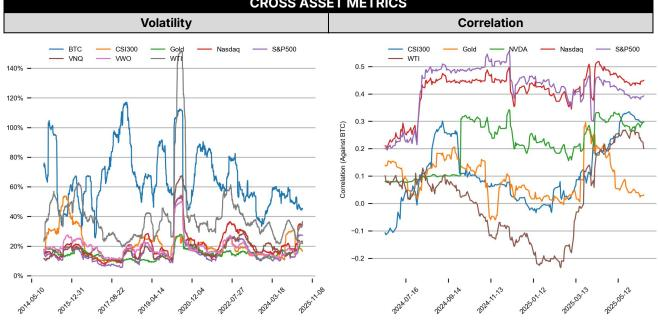




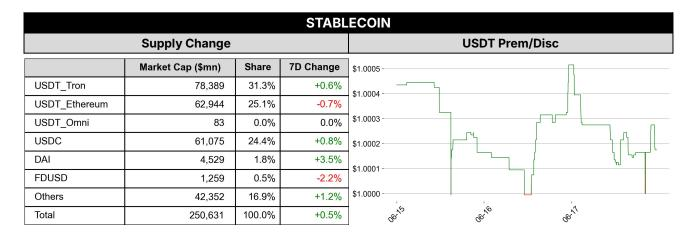
TRADFI

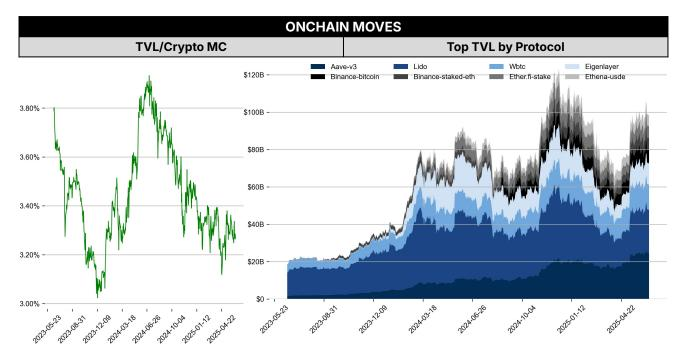
	Stocks				FX			Commodity		Crypto Equity					
	S&P500	Nasdaq	EuroStoxx50	HSI	CSI300	USD/EUR	USD/JPY	USD/CNY	DXY	WTI	Gold	COIN	MSTR	MARA	RIOT
Last	5982.72	19521.09	5287.35	23980.30	3870.38	0.8709	145.39	7.1852	98.84	73.63	3405.62	253.86	375.16	14.67	9.65
1D	-0.8%	-0.9%	-1.0%	-0.3%	-0.1%	0.7%	0.4%	0.1%	0.9%	4.8%	-0.3%	-2.9%	-1.9%	-4.2%	-5.1%
1M	0.4%	1.6%	-2.6%	2.7%	-0.5%	-2.8%	-0.2%	-0.3%	-2.2%	18.8%	6.9%	-4.7%	-6.2%	-9.5%	5.5%
1Y	9.3%	9.3%	8.3%	33.7%	9.5%	-6.5%	-7.8%	-1.0%	-6.2%	-8.3%	47.0%	3.6%	-75.1%	-26.7%	-11.5%











Top TVL Gainers* 7D Change Name 1 Marinade Select +416.1% 2 Yala +257.9% 3 Coinbase BTC +220.7% 4 Sanctum Infinity +52.1% 5 Yearn Curating +45.7%



^{* 5} largest 7 day TVL change in % terms from the universe of minimum \$100m TVL protocols, according to DefiLlama.

EVENTS CALENDAR						
Date	Title	Coins / Hosts				
Jun 3, 2025	US JOLTS Job Openings					
Jun 3, 2025	Korea Presidential Election					
Jun 3, 2025	Binance Perp/Alpha Listing	\$BDXN				
Jun 4, 2025	US Beige Book					
Jun 5, 2025	US Initial Jobless Claims					
Jun 5, 2025	Coinbase International Listing	\$HYPE				
Jun 5, 2025	\$49M Unlock	\$TAIKO				
Jun 6, 2025	US Unemployment Rate					
Jun 9, 2025	SEC Round Table on DeFi					
Jun 9, 2025	\$SKATE TGE					
Jun 9, 2025	\$6.9M Unlock	\$MOVE				
Jun 11, 2025	US CPI					
Jun 12, 2025	US PPI					
Jun 12, 2025	TGE/Airdrop	\$SNS				
Jun 12, 2025	\$52M Unlock	\$APT				
Jun 16, 2025	BOJ Interest Rate Decision					
Jun 17, 2025	\$41M Unlock	\$ZK				
Jun 18, 2025	US FOMC					
Jun 19,2025	\$31M Unlock	\$ZKJ				
Jun 20,2025	\$57.8M Unlock	\$ZRO				
Jun 20,2025	\$7.2M Unlock	\$ZLISTA				
Jun 20,2025	Token Burn	\$RSR				
Jun 26,2025	\$29M Unlock	\$BLAST				



DATA EXPLAINER							
Headers	Source	Note					
PRICE ACTIONS TRADING VOLUME ORDER BOOK DEPTH DERIVATIVES	Presto Labs	Time Zone Analysis separates out the asset's price action according to the business hours in Asia, Europe and US region. This is to identify which geography is responsible for price actions of the last 24hrs. The cut-offs are, - Asia: UTC 22:00 -1 to UTC 6:00 - Europe: UTC 6:00 to 14:00 - US: UTC 14:00 to 22:00 Sector constituents are, AI(FET, AGIX, OCEAN), BTC Eco(BCH, BSV, ICP, STX, ORDI), CEX(BNB, CRO, OKB, KCS, BGB), Data(LINK, GRT), DePIN(ICP, FIL, AR, HNT, SIA), DEX(UNI, INJ, RUNE, SNX, DYDX, OSMO, CRV, CAKE, GMX), Digital Gold(BTC), Gaming/Metaverse(IMX, BEAM, SAND, GALA, AXS, WEMIX, RON), LO(AVAX, DOT, TIA), L2(MATIC, OP, MNT, ARB, STRK), Lending(MKR, AAVE, COMP), Liquid Staking(LDO, RPL, JTO), Meme(DOGE, SHIB, FLOKI), NFT(APE, BLUR), Payments(XRP, LTC, XLM, XMR, ZEC), RWA(ONDO, CFG), Smart Contract(ETH, BNB, SOL, ADA, TRX, TON, APT, NEAR, HBAR, VET, ALGO, FTM, SUI, FLOW, MINA). The sector return is market-cap weighted average of the constituents' returns. Exchanges: 24H spot price & volume % changes and dominance ratios are from CoinGecko. Time Zone Analysis is based on data from Binance. Spot volume leaders are based on data from Binance Bybit, Coinbase, Kraken, OKX, KuCoin, HTX, Upbit, Gate.io. Futures data are from Binance OKX, Bybit, KuCoin. Options data are from Deribit.					
TRADFI	Investing.com Farside Investors	BTC Spot ETF Flows are based on data shown on farside.co.uk at UTC 03:00. Due to varying data reporting schedules among ETF sponsors, the figures may not encompass data from all 10 ETFs.					
STABLECOIN ONCHAIN MOVES	DefiLlama	Stablecoin Supply is a proxy for fiat on/off ramp from TradFi into crypto. USDT Prem/Disc reflects the USDT supply/demand imbalance, approximating the market's risk aversion towards USDT specifically, and/or the crypto market more broadly. The data is from Coinbase. TVL/ Crypto MC Ratio = Total Value Locked / Crypto Market Cap. The ratio neutralizes the TVL changes caused by asset price fluctuations.					
EVENTS CALENDAR	CoinMarketCap Layer GG	Events Calendar provides a summary of major events happening throughout the month.					

^{*} The Daily Market Brief is published every business day, following the Singapore calendar, excluding public holidays



About Presto

Presto is an algorithmic trading firm where researchers and engineers solve challenging problems in global financial markets. Our core strength lies in combining engineering, mathematics, and science to navigate both digital asset and traditional finance markets with precision. Presto Research, our research unit, provides expert-driven insights to help navigate these markets effectively.

Find out more at https://www.prestolabs.io. Follow Presto for more content: X, LinkedIn

Follow Presto Research for latest research: X, Telegram

Authors

Peter Chung, Head of Research X, <u>Telegram</u>, <u>LinkedIn</u> **Min Jung**, Research Analyst X, <u>Telegram</u>, <u>LinkedIn</u>

Required Disclosures

Any expression of opinion (which may be subject to change without notice) is personal to the author and the author makes no guarantee of any sort regarding accuracy or completeness of any information or analysis supplied. The views and opinions expressed herein are those of the author(s) and do not necessarily reflect the views of Presto or its affiliates. This material by itself, is not and should not be construed as an offer or a solicitation to deal in any investment product or to enter into any legal relations. This material is for informational purposes only and is only intended for sophisticated investors, and is not intended to provide accounting, legal, or tax advice, or investment recommendations, or an official statement of Presto or its affiliates. Presto, its affiliates and its employees make no representation and assume no liability to the accuracy or completeness of the information provided. Presto, its affiliates and its employees also do not warrant that such information and publications are accurate, up to date or applicable to the circumstances of any particular case. Certain statements in this document provide predictions and there is no guarantee that such predictions are currently accurate or will ultimately be realized. Prior results that are presented here are not guaranteed and prior results do not guarantee future performance. Recipients should consult their advisors before making any investment decision. Presto or its affiliates may have financial interests in, or relationships with, some of the assets, entities and/or publications discussed or otherwise referenced in the materials. Certain links that may be provided in the materials are provided for convenience and do not imply Presto's endorsement, or approval of any third-party websites or their content. Any use, review, retransmission, distribution, or reproduction of these materials, in whole or in part, is strictly prohibited in any form without the express written approval of Presto. Presto Research and related logos are trademarks of Presto, or its affiliates.