Presto Research Daily Market Brief

Jul 25, 2024 (UTC -02:00)

Lummis To Announce Strategic Bitcoin Reserve in Nashville

BTC	\$65,370.49	S&P500	5,427.13	US 10Y	4.2759%	WTI	\$77.49
	-0.9%		-2.3%		+0.0195PPT		+0.7%
ETH	\$3,335.33	Nasdaq	17,345.84	DXY	104.37	Gold	\$2,398.10
	-4.2%		-3.6%		-0.1%		-0.4%

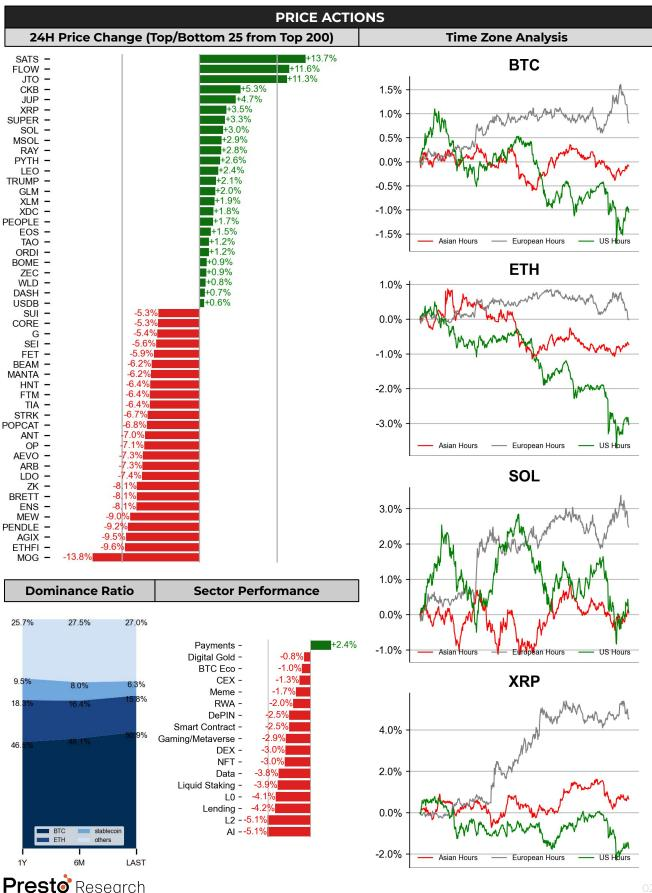
- The day after the successful launch of the spot Ethereum ETFs, crypto markets were mixed with most coins down on the day. \$BTC and \$ETH are trading at \$65.5k and \$3,340 respectively.
- AUM flow data for the Ethereum ETFs is in, and the nine ETFs recorded \$107mm in net inflows with BlackRock's \$ETHA leading the pack with +\$267mm, while Grayscale's \$ETHE saw -\$484mm in outflows.
- Equities had a tough day with Nasdaq down 3.65%, the worst daily return since 07Oct22.
- During the last 24 hours, the top three gainers were \$SATS, \$FLOW, and \$JITO, while the top three losers were \$MOG, \$ETHFI, and \$AGIX.

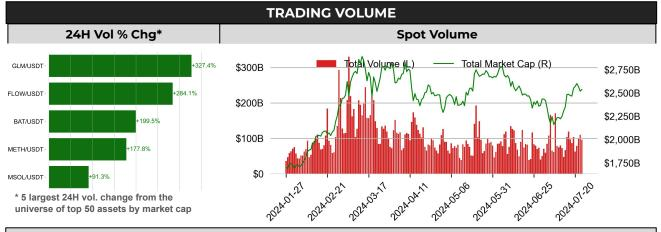
Lummis To Announce Strategic Bitcoin Reserve in Nashville

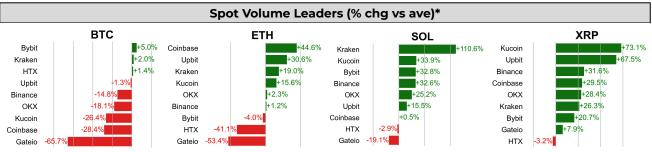
Fox Business <u>reports</u> that Wyoming Sen. Lummis plans to announce legislation for Strategic Bitcoin Reserve at Bitcoin 2024. The bill proposes that the Fed hold Bitcoin as a reserve asset, similar to gold and foreign currencies, to stabilize the value of the U.S. dollar. Although the prospect of the bill's passage is unclear, the introduction of the bill classifying Bitcoin as a reserve asset is significant. It would represent 1) an acknowledgment from the world's most influential government that Bitcoin is a legitimate financial asset, and 2) the starting gun for a

race among governments worldwide to acquire BTC. The episode of gold standard adoption in modern history shows that sovereign states can rise or fall in their fortunes depending on how quickly they embrace new monetary standards, as discussed in Saifedean Ammous's "The Bitcoin Standard." The U.S. government is already a top holder, possessing 213,000 BTC (\$14 billion).

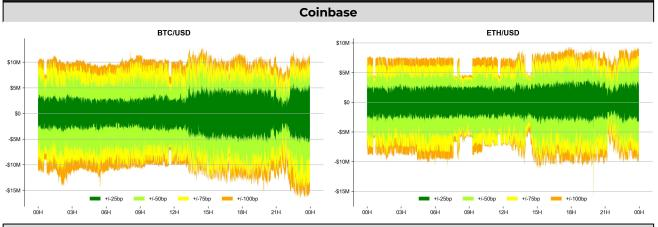


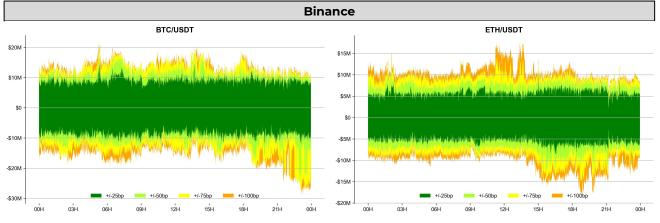






ORDER BOOK DEPTH (within 1% best bid/ask)





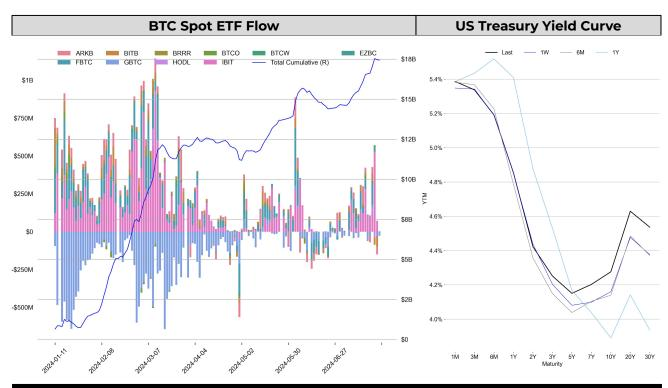


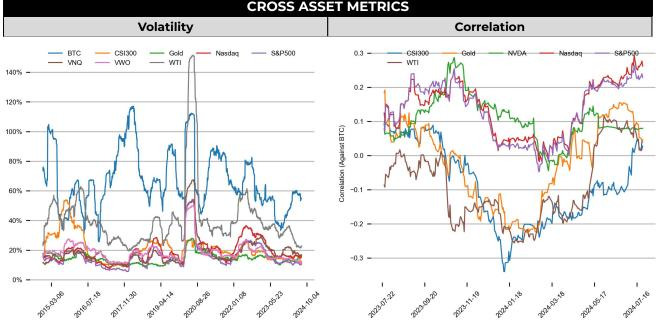
DERIVATIVES OI/ MC & Leverage Ratios **BTC** ETH 550bp 320bp 525bp 300bp 500bp 475bp 280bp 450bp 260bp 425bp 400bp 240bp 2024-01-12 2024.01.20 2024.06.26 2024.01.08 2024.07.16 202401-16 2024.01.24 2024-06-26 **Futures O.I. & Liquidations BTC ETH** \$140M Long Liquidation t Liquidation \$70M Open Interest (R) - \$13B - \$70B \$120M - \$12B \$65B \$100M \$80M \$60B \$40M \$11B \$60M \$30M \$55B - \$10B \$40M \$20M - \$50B \$20M \$9B \$45B \$0 -2024.07.09 2024.06:29 **Perps Funding Rate & Rolling Basis ETH** BTC 0.00% 0.01% 0.01% unding Rate Basis (R) unding Rate Basis (R) 0.00% 0.01% -0.01% 0.01% 0.01% -0.01% -0.02% 0.01% 0.01% -0.02% 0.00% -0.03% -0.03% 0.00% 0.00% -0.04% 0.00% 0.00% -0.04% -0.00% 2024.01.24 2024.07.09 **Option Volume Put Call Ratio** 1.2 - втс — ETH ETH \$80M 1.0 \$60M 0.8 0.6 \$40M \$20M 02 \$0 2024.06223



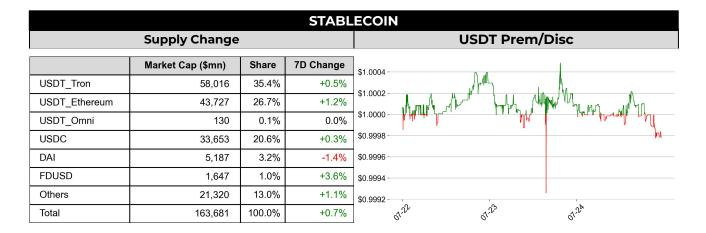
TRADFI

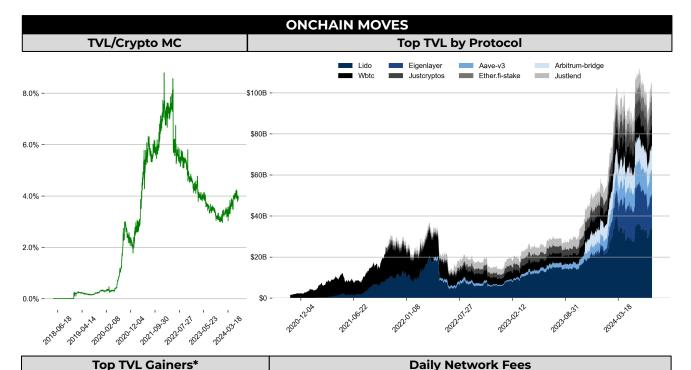
	Stocks					FX			Commodity		Crypto Equity				
	S&P500	Nasdaq	EuroStoxx50	HSI	CSI300	USD/EUR	USD/JPY	USD/CNY	DXY	WTI	Gold	COIN	MSTR	MARA	RIOT
Last	5427.13	17345.84	4862.60	17311.05	3418.17	0.9226	153.93	7.2628	104.37	77.49	2398.10	245.06	1672.69	20.67	11.32
1D	-2.3%	-3.6%	-1.1%	-0.9%	-0.6%	0.1%	-1.2%	-0.2%	-0.1%	0.7%	-0.4%	-4.9%	-2.9%	-4.5%	-2.3%
1M	-0.4%	-0.9%	-1.8%	-4.0%	-1.7%	-1.0%	-3.5%	0.1%	-1.0%	-5.1%	2.8%	15.4%	21.9%	10.6%	22.9%
1Y	18.8%	22.6%	10.7%	-10.9%	-12.7%	2.0%	9.2%	1.8%	3.0%	-2.7%	20.9%	150.9%	282.9%	27.8%	-36.9%





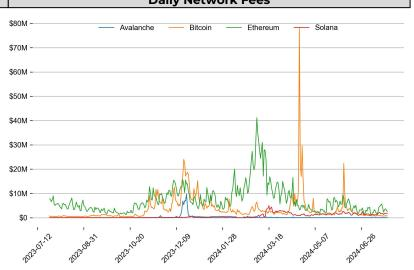








^{* 5} largest 7 day TVL change in % terms from the universe of minimum \$100m TVL protocols, according to DefiLlama.





EVENTS CALENDAR Upcoming Token Unlocks (next 7 days)

Asset	Туре	Entity	Unlock Date (UTC)	Unlock Units	Unlock Value	% of Avg Trading Vol	Supply Locked
RON	Allocation	Community	7/26/24	1.6M	\$3.3M	25.7%	66.3%
PRIME	Allocation	Parallel Studios	7/26/24	204.4K	\$1.5M	47.8%	67.8%
PRIME	Allocation	Team	7/26/24	669.5K	\$4.9M	156.5%	67.8%
RON	Allocation	Sky Mavis	7/27/24	15.8M	\$33.5M	257.6%	66.3%
RON	Allocation	Ecosystem Fund	7/27/24	5.4M	\$11.5M	88.3%	66.3%
AXL	Investment	Seed Round	7/28/24	5.6M	\$3.7M	15.3%	37.0%
AXL	Investment	Series A	7/28/24	5.3M	\$3.4M	14.5%	37.0%
DYDX	Emissions	User Trading Rewards	7/30/24	2.8M	\$3.7M	12.0%	49.8%
OP	Investment	Private Investors	7/31/24	14.2M	\$24.6M	12.2%	73.9%
OP	Allocation	Core Contributors	7/31/24	13.7M	\$23.9M	11.8%	73.9%

Other Events (next 7 days)							
Date	Title	Coins / Hosts					
Jul 29, 2024	Dash Evolution Mainnet Beta	\$DASH					
Jul 30, 2024	Focus (Social App)	\$DESO					
Jul 30, 2024	Router chain Mainnet	\$ROUTE					
Jul 30, 2024	Supervillain (Game)	\$APT					
Jul 31, 2024	Fed Interest Rate Decision	U.S.					
Jul 31, 2024	Hard fork	\$EOS					
Jul 31, 2024	Soft fork	\$XCH					
Jul 31, 2024	Community Wars (Game)	\$DEP					
Jul 31, 2024	Renzo's points program ends	\$PENDLE					



		DATA EXPLAINER
Headers	Source	Note
PRICE ACTIONS TRADING VOLUME ORDER BOOK DEPTH DERIVATIVES	Presto Labs	Time Zone Analysis separates out the asset's price action according to the business hours in Asia, Europe and US region. This is to identify which geography is responsible for price actions of the last 24hrs. The cut-offs are, - Asia: UTC 22:00 -1 to UTC 6:00 - Europe: UTC 6:00 to 14:00 - US: UTC 14:00 to 22:00 Sector constituents are, Al(FET, AGIX, OCEAN), BTC Eco(BCH, BSV, ICP, STX, ORDI), CEX(BNB, CRO, OKB, KCS, BGB), Data(LINK, GRT), DePIN(ICP, FIL, AR, HNT, SIA), DEX(UNI, INJ, RUNE, SNX, DYDX, OSMO, CRV, CAKE, GMX), Digital Gold(BTC), Gaming/Metaverse(IMX, BEAM, SAND, GALA, AXS, WEMIX, RON), L0(AVAX, DOT, TIA), L2(MATIC, OP, MNT, ARB, STRK), Lending(MKR, AAVE, COMP), Liquid Staking(LDO, RPL, JTO), Meme(DOGE, SHIB, FLOKI), NFT(APE, BLUR), Payments(XRP, LTC, XLM, XMR, ZEC), RWA(ONDO, CFG), Smart Contract(ETH, BNB, SOL, ADA, TRX, TON, APT, NEAR, HBAR, VET, ALGO, FTM, SUI, FLOW, MINA). The sector return is market-cap weighted average of the constituents' returns. Exchanges: 24H spot price & volume % changes and dominance ratios are from CoinGecko. Time Zone Analysis is based on data from Binance. Spot volume leaders are based on data from Binance Bybit, Coinbase, Kraken, OKX, KuCoin, HTX, Upbit, Gate.io. Futures data are from Binance OKX, Bybit, KuCoin. Options data are from Deribit.
TRADFI	Investing.com Farside Investors	BTC Spot ETF Flows are based on data shown on farside.co.uk at UTC 03:00. Due to varying data reporting schedules among ETF sponsors, the figures may not encompass data from all 10 ETFs.
STABLECOIN ONCHAIN MOVES	DefiLlama	Stablecoin Supply is a proxy for fiat on/off ramp from TradFi into crypto. USDT Prem/Disc reflects the USDT supply/demand imbalance, approximating the market's risk aversion towards USDT specifically, and/or the crypto market more broadly. The data is from Coinbase. TVL/ Crypto MC Ratio = Total Value Locked / Crypto Market Cap. The ratio neutralizes the TVL changes caused by asset price fluctuations.
EVENTS CALENDAR	The Tie LayerGG	Token Unlocks shows those whose unlock amount is greater than 6% of the average trading volume from the universe of top 200 crypto assets by market cap. Other Events show summary of other major events over the next 30 days.

^{*} The Daily Market Brief is published every business day, following the Singapore calendar, excluding public holidays



About Presto

Presto is a Singapore-based algorithmic trading and financial services firm founded in 2014. Presto focuses on delivering exceptional value for clients through rigorous research-driven approach to investment and trade execution. With more than a 100 million trade executions in a day, Presto is a leading financial services firm in both digital assets and traditional finance markets.

Find out more at https://www.prestolabs.io.
Follow Presto for more content: X, Telegram, LinkedIn

Authors

Peter Chung, Head of Research : X, <u>Telegram</u>, <u>LinkedIn</u>
Rick Maeda, Research Analyst : X, <u>Telegram</u>, <u>LinkedIn</u>

Required Disclosures

Any expression of opinion (which may be subject to change without notice) is personal to the author and the author makes no guarantee of any sort regarding accuracy or completeness of any information or analysis supplied. The views and opinions expressed herein are those of the author(s) and do not necessarily reflect the views of Presto Labs or its affiliates. This material by itself, is not and should not be construed as an offer or a solicitation to deal in any investment product or to enter into any legal relations. This material is for informational purposes only and is only intended for sophisticated investors, and is not intended to provide accounting, legal, or tax advice, or investment recommendations, or an official statement of Presto Labs or its affiliates. Presto Labs, its affiliates and its employees make no representation and assume no liability to the accuracy or completeness of the information provided. Presto Labs, its affiliates and its employees also do not warrant that such information and publications are accurate, up to date or applicable to the circumstances of any particular case. Certain statements in this document provide predictions and there is no guarantee that such predictions are currently accurate or will ultimately be realized. Prior results that are presented here are not guaranteed and prior results do not guarantee future performance. Recipients should consult their advisors before making any investment decision. Presto Labs or its affiliates may have financial interests in, or relationships with, some of the assets, entities and/or publications discussed or otherwise referenced in the materials. Certain links that may be provided in the materials are provided for convenience and do not imply Presto Labs' endorsement, or approval of any third-party websites or their content. Any use, review, retransmission, distribution, or reproduction of these materials, in whole or in part, is strictly prohibited in any form without the express written approval of Presto Labs. Presto Research and related logos are trademarks of Presto Labs, or its affiliates.

