

## **NZX Limited - Derivatives Monthly Volume Traded**

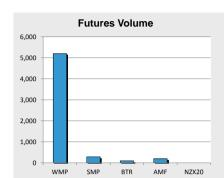
30 Apr 2015

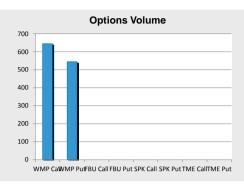
**Trading Days This Month** 

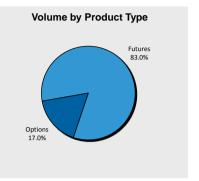
19

NZX Limited Level 7, Zurich House 21 Queen Street PO Box 106 555 Auckland1011 New Zealand Tel +64 9 368 1375

www.nzx.com







Futures							
Contract Type	Apr 2015	Apr 2014	YOY % Chg	Average Daily Vol	Mar 2015	Monthly % Chg	Volume Y.T.D
WMP	5,200	2,560	103.1%	273.68	9,635	-46.0%	27,337
SMP	290	1,180	-75.4%	15.26	1,799	-83.9%	4,859
BTR	100	-	n/a	5.26	360	-72.2%	1,000
AMF	202	463	-56.4%	10.63	750	-73.1%	2,302
NZX20	-	-	n/a	-	-	n/a	-
Total	5,792	4,203			12,544		35,498

Options							
Contract Type	Apr 2015	Apr 2014	YOY % Chg	Average Daily Vol	Mar 2015	Monthly % Chg	Volume Y.T.D
WMP Call	645	-	n/a	33.95	800	-19.4%	3,935
WMP Put	545	-	n/a	28.68	1,000	-45.5%	4,295
FBU Call	-	-	n/a	-	-	n/a	-
FBU Put	-	-	n/a	-	-	n/a	-
SPK Call	-	-	n/a	-	-	n/a	-
SPK Put	-	-	n/a	-	-	n/a	-
TME Call	-	-	n/a	-	-	n/a	-
TME Put	-	-	n/a	-	-	n/a	-
Total	1,190	0			1,800		8,230

## **Monthly Open Interest - Derivatives**

Futures					
Contract Type	Apr 2015	Apr 2014	YOY % Chg	Mar 2015	Monthly % Chg
WMP	8,980	2,430	269.5%	11,100	-19.1%
SMP	1,079	1,102	-2.1%	1,689	-36.1%
BTR	245	-	n/a	305	-19.7%
AMF	792	472	67.8%	900	-12.0%
NZX20	-	-	n/a	-	n/a
Total	11,096	4,004		13,994	

Options					
Contract Type	Apr 2015	Apr 2014	YOY % Chg	Mar 2015	Monthly % Chg
WMP Call	1,455	-	n/a	2,410	-39.6%
WMP Put	3,675	-	n/a	3,750	-2.0%
FBU Call	· -	-	n/a	-	n/a
FBU Put	-	-	n/a	-	n/a
SPK Call	-	-	n/a	-	n/a
SPK Put	-	-	n/a	-	n/a
TME Call	-	-	n/a	-	n/a
TME Put	-	-	n/a	-	n/a
Total	5,130	0		6,160	

## Disclaimer

The content of this report is provided by NZX in good faith and in the belief that it is accurate. However, NZX assumes no responsibility for any errors, omissions, consequential loss, nor for the content of any third party information referred to in this report. This report may not be further distributed.