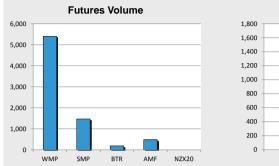


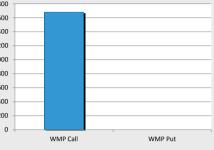
NZX Limited - Derivatives Monthly Volume Traded

31 Jan 2015

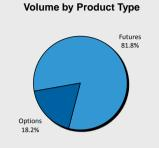
Trading Days This Month 20

www.nzx.com





Options Volume



Futures							
Contract Type	Jan 2015	Jan 2014	YOY % Chg	Average Daily Vol	Dec 2014	Monthly % Chg	Volume Y.T.D
WMP	5,402	2,675	101.9%	270.10	5,743	-5.9%	5,402
SMP	1,470	1,120	31.3%	73.50	354	315.3%	1,470
BTR	190	-	n/a	9.50	52	265.4%	190
AMF	490	400	22.5%	24.50	200	145.0%	490
NZX20	-	-	n/a	-	-	n/a	-
Total	7,552	4,195			6,349		7,552

Options							
Contract Type	Jan 2015	Jan 2014	YOY % Chg	Average Daily Vol	Dec 2014	Monthly % Chg	Volume Y.T.D
WMP Call	1,680	-	n/a	84.00	-	n/a	1,680
WMP Put	-	-	n/a	-	1,150	n/a	-
Total	1,680	0			1,150		1,680

Monthly Open Interest - Derivatives

Futures					
Contract Type	Jan 2015	Jan 2014	YOY % Chg	Dec 2014	Monthly % Chg
WMP	7,664	4,658	64.5%	8,148	-5.9%
SMP	1,099	1,354	-18.8%	829	32.6%
BTR	240	-	n/a	50	380.0%
AMF	602	490	22.9%	312	92.9%
NZX20	-	-	n/a	-	n/a
Total	9,605	6,502		9,339	

Options					
Contract Type	Jan 2015	Jan 2014	YOY % Chg	Dec 2014	Monthly % Chg
WMP Call	1,680	-	n/a	1,000	68.0%
WMP Put	-	-	n/a	2,150	n/a
Total	1,680	0		3,150	

Disclaimer:

The content of this report is provided by NZX in good faith and in the belief that it is accurate. However, NZX assumes no responsibility for any errors, omissions, consequential loss, nor for the content of any third party information referred to in this report. This report may not be further distributed.