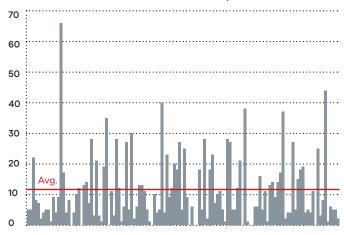


Moving Bitcoin: Risk and opportunity cost of confirmations

In-depth series N°17

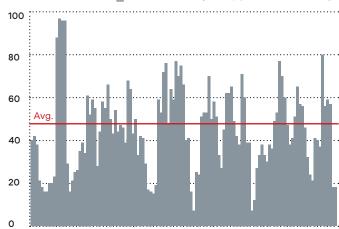
Moving Bitcoin: Risk and opportunity cost of confirmations

1: Time taken to confirm Bitcoin blocks on 19th May 2021



Blocks From 00:00 till 23:59 on 19th May 2021

2: Time taken to confirm 3 blocks on 19th May 2021 (Spot market conf. reg)



Blocks From 00:00 till 23:59 on 19th May 2021

"Good things come to those who wait," they say. Except for cryptocurrency traders. Waiting for blocks that are filled to the brim to confirm multiple times is fairly painful. The wait for accounts to be credited on exchanges all the while watching prices plummet makes patience very costly. On the flipside, this also means getting in at an opportune time is also potentially lost due to confirmation delays. In this In-Depth, Copper looks as some of the most volatile days in Bitcoin and what the cost would be from the decision to sell or buy, to actually being able to execute.

Hardcoded into Bitcoin's network is the mathematical goal that a block is solved, on average, every 10 minutes. But a great deal can happen in that time frame in crypto. Price swings can be so volatile that the network faces multiple jams with people sending their Bitcoin to exchanges for sale that result in much longer times for blocks to be solved.

Compounding to this delay is the fact that most spot market exchanges require at least three block confirmations before accounts are credited; most derivative exchanges need two. This poses a serious problem for traders looking to go in and out of a trade as fast as possible.

The options for traders aren't plenty. Either they must take on considerable counter-party risk leaving their cryptocurrency on exchanges with hopes and trust they will not be hacked, or accept potential time-delays that would lead to either steep lossess or missed buying opprotunities.

2017-2019 was not part of this research in part due to the fact that SegWit usage was very low. Wallets and addressess management of inputs has become more efficient. In essense, Bitcoin's network has made steps forward.

But it might not be enough to meet institutional expectations on settlement finality that would allow investors to trade at fast rate in a highly volatile market.

In order to quantify this more accuretly to the times, Copper looked at the most volatile days Bitcoin has seen recently and assessed blockchain confirmation times against the price movement.

This allows us to have a better picture for when a trader decides to sell, for example, and their ability to actually do so should they not be holding their Bitcoin on an exchange and require to wait for the confirmations that will allow them to execute.

The charts above show the blockchain confirmations times on 19th May 2021 that saw Bitcoin price swing from \$43k down to \$30k.

On that day, 40% of blocks took over 10minutes to confirm. This compounds to the eventual confirmations that is required by exchanges reaching as high as a good hour and a half. The rest of the day, given the volatility, didn't fair much better for traders who self-custody without approriate tools that would both elimnate counter-party risk and have instant exchange settlement finality.



You wanted to sell right?...or buy?

Despite 19th May bouncing back in grand Bitcoin style, any traders looking to offload their position would still have most likely faced a loss from the time they sent their Bitcoin to an exchange until it was actually credited with the approriate number of confirmations (see chart 3 and 4). Buying the dip would have also been difficult given the speed of the recovery versus blockchain confirmation times.

And that particular day was certainly not an exception (see charts below).

2021 saw price swings from high to low exceeding 5% over 60% of the year. These opportunities would have been likely missed due to confirmation time requirements.

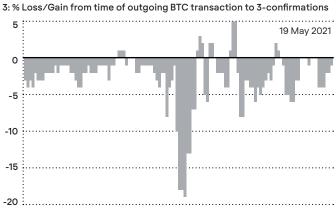
The reality is, that even during non-volatile periods, capturing the intended price as a taker is still difficult at best.

Which leads to other questions when Financial Institutions (FI) and asset managers are required to comply with 'Best Execution' practices when the blockchain faces delays.

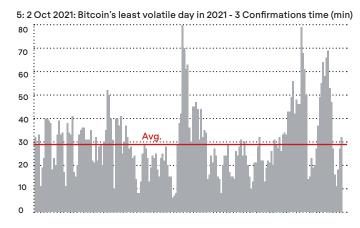
Un-cherrypicking the data

Now, granted, we've looked at the data on Bitcoin's most volatile days, when de facto, there is an increase in transactions. But even looking at Bitcoin's least volatile day would see some traders fiddling their thumbs for a good 80 minutes (see chart 5).

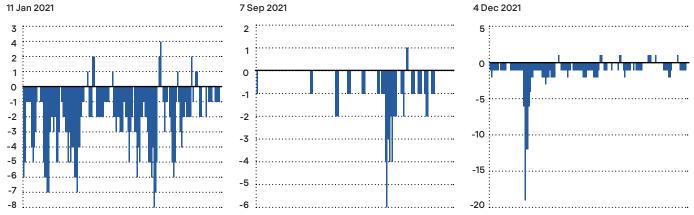
Bear in mind, the blockchain is working very well. It's doing what it's intended to do averaging out blocks to 10 minutes. Ultimetly, though, it's random. This poses a problem for investors as to how reliably they can execute on a position at the right time.







 $\textbf{6:} Bitcoin\,\%\,Loss/Gain\,from\,time\,of\,decision\,to\,sell\,to\,being\,able\,to\,after\,three\,confirmations\,(Based\,on\,actual\,block\,time\,confirmations)$





copper.co

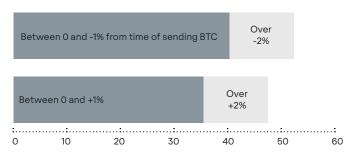


The average argument

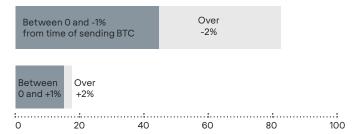
We did the exercise of assuming the Bitcoin blockchain was running smooth as silk, and every single block was confirmed within the 10-minute goal. Considering three confirmation requirements on spot markets, things still would be fairly precarious for traders on volatile days.

Looking at Bitcoin on days that saw volatility upwards of 10% from high to low, in either direction, still made for a difficult pill to swallow for investors who are looking to sell.

On a best-case scenario, when Bitcoin hit a high that was a trader's target, waiting for confirmations and selling also at a high upon having their accounts credited would still have resulted in a lower price than intended over 52% of the time (see chart below).



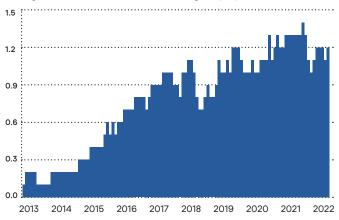
On the worst-case scenario, selling at a low within a 30-minute period on these volatile days would have seen price point targets missed over 80% of the time (see chart below).



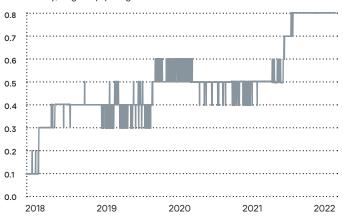
Even if we are to consider the full year of 2021 that saw bull and bear market cycles multiple times, the ability to capture a high price target that would initiate the process of selling turns out to have chances akin to a flip of a coin. For retail investors that might not matter. But for asset managers, a basis point of difference is a massive knock to performance.

And these are the best-case scenarios. The above data numbers discount many variables such as transaction queues, actual blockchain times, orderbook depth and, crucially, being a market-taker increasing fees and losses further still. We haven't even mentioned Bitcoin transactions costs.

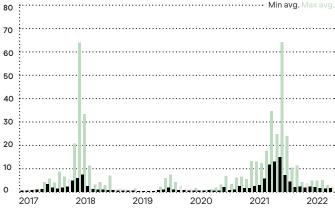
Average Block size on Bitcoin continues to grow (mb)....



...Thankfully, SegWit (%) usage has also increased....But...



...Average fees continue to spiral to new heights during high demand (\$)





CoinAPI - CryptoQuant - Glassnodes - Blockchair

Read about Clearloop

Copper's Instant Settlement Exchange Network







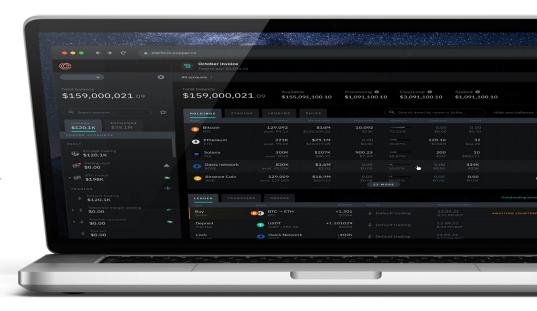
ertified by QMS - Cert No: 351152020











Disclaimer

THE INFORMATION CONTAINED WITHIN THIS COMMUNICATION IS FOR INSTITUTIONAL CLIENTS, PROFESSIONAL AND SOPHISTICATED MARKET PARTICIPANT ONLY THE VALUE OF DIGITAL ASSETS MAY GO DOWN AND YOUR CAPITAL AND ASSETS MAY BE AT RISK

Copper Technologies (Switzerland) AG ("Copper") provides various digital assets services ("Crypto Asset Service") to professional and institutional clients in accordance with the Swiss Federal Act on Financial Services (FinSa) of 15 June 2018 as amended and restated from time to time.

This material has been prepared for informational purposes only without regard to any individual investment objectives, financial situation, or means, and Copper is not soliciting any action based upon it. This material is not to be construed as a recommendation; or an offer to buy or sell; or the solicitation of an offer to buy or sell any security, financial product, or instrument; or to participate in any particular trading strategy in any jurisdiction in which such an offer or solicitation, or trading strategy would be illegal. Certain transactions, including those in digital assets, give rise to substantial risk and are not suitable for all investors. Although this material is based upon information that Copper considers reliable, Copper does not represent that this material is accurate, current, or complete and it should not be relied upon as such. Copper expressly disclaims any implied warranty for the use or the results of the use of the services with respect to their correctness, quality, accuracy, completeness, reliability, performance, timeliness, or continued availability. The fact that Copper has made the data and services available to you constitutes neither a recommendation that you enter into a particular transaction nor a representation that any product described herein is suitable or appropriate for you. Many of the products described involve significant risks, and you should not enter into any transactions unless you have fully understood all such risks and have independently determined that such transactions are appropriate for you. Any discussion of the risks contained herein with respect to any product should not be considered to be a disclosure of all risks or complete discussion of the risks which are mentioned. You should neither construe any of the material contained herein as business, financial, investment, hedging, trading, legal, regulatory, tax, or accounting advice nor make this service the primary basis for any investment decisions made by or on behalf of you, your accountants, or your managed or fiduciary accounts, and you may want to consult your business advisor, attorney, and tax and accounting advisors concerning any contemplated

Digital assets are considered very high risk, speculative investments and the value of digital assets can be extremely volatile. A sophisticated, technical knowledge may be needed to fully understand the characteristics of, and the risk associated with, particular digital assets.

While Copper is a member of the Financial Services Standard Association (VQF), a self-regulatory organization for anti-money laundering purposes (SRO) pursuant to the Swiss Federal Act on Combating Money Laundering and Terrorist Financing (AMLA) of 10 October 1997 as amended and restated from time to time. Business conducted by us in connection with the Crypto Asset Service is not covered by the Swiss depositor protection scheme (Einlagensicherung) or the Financial Services Compensation Scheme and you will not be eligible to refer any complaint relating to the Crypto Asset Service to the Swiss Banking Ombudsman.

It is your responsibility to comply with any rules and regulations applicable to you in your country of residence, incorporation, or registered office and/or country from which you access the Crypto Asset Service, as applicable.