

# DATA SHEET

# **MOTIVE J185PG-AC**

MODEL J185PG-AC with Bayonet Cap

VOLTAGE 12

MATERIAL Polypropylene DIMENSIONS Inches (mm)

BATTERY Deep-Cycle Flooded/Wet Lead-Acid Battery

COLOR Maroon

WATERING HydroLink™ Watering System





# **12 VOLT**

# **PHYSICAL SPECIFICATIONS**

BCI	MODEL NAME	VOLTAGE	CELL(S)	TERMINAL TYPE <sup>G</sup>	DIMENSIONS ° INCHES (mm)		WEIGHT HLBS. (kg)	
001	HOEDO AO	10		7	LENGTH	WIDTH	HEIGHT F	114 (50)
921	J185PG-AC	12	б	1	15.41 (391)	6.90 (175)	14.65 (372)	114 (52)

### **ELECTRICAL SPECIFICATIONS**

CRANKING PERFORMANCE		CAPACITY A MINUTES		CAPACITY <sup>B</sup> AMP-HOURS (Ah)			ENERGY (kWh)	RGY (kWh) INTERNAL RESISTANCE (m $\Omega$ ) SHORT CIRCUIT CURRENT ( $\epsilon$		
C.C.A. <sup>D</sup> @ 0°F (-18°C)	C.A.E@ 32°F (0°C)	@ 25 Amps	@ 75 Amps	5-Hr	10-Hr	20-Hr	100-Hr	100-Hr		_
_	_	380	104	168	189	205	226	2.71	_	

# **CHARGING INSTRUCTIONS**

CHARGER VOLTAGE SETTINGS (AT 77°F/25°C)					
SYSTEM VOLTAGE	12V		36V	48V	
Bulk Charge	14.82	29.64	44.46	59.28	
Float Charge	13.50	27.00	40.50	54.00	
Equalize Charge	16.20	32.40	48.60	64.80	

Do not install or charge batteries in a sealed or non-ventilated compartment. Constant under or overcharging will damage the battery and shorten its life as with any battery.

# **CHARGING TEMPERATURE COMPENSATION**

ADD	SUBTRACT
0.005 volt per cell for every 1°C below 25°C 0.0028 volt per cell for every 1°F below 77°F	0.005 volt per cell for every 1°C above 25°C 0.0028 volt per cell for every 1°F above 77°F

# **OPERATIONAL** DATA

OPERATING TEMPERATURE	SELF DISCHARGE
-4°F to 113°F (-20°C to +45°C). At temperatures below 32°F (0°C) maintain a state of charge greater than 60%.	5 – 15% per month depending on storage temperature conditions.

### **RECYCLE RESPONSIBLY**





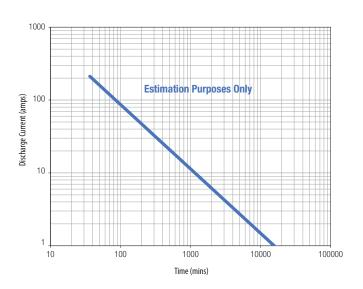


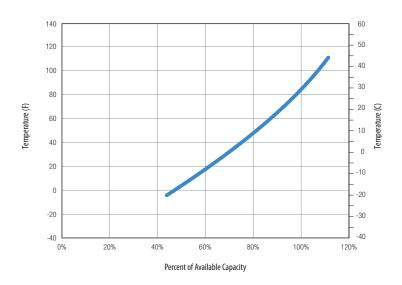
#### STATE OF CHARGE MEASURE OF OPEN-CIRCUIT VOLTAGE

PERCENTAGE CHARGE	SPECIFIC GRAVITY	CELL	12 VOLT	
100	1.277	2.122	12.73	
90	1.258	2.103	12.62	
80	1.238	2.083	12.50	
70	1.217	2.062	12.37	
60	1.195	2.040	12.24	
50	1.172	2.017	12.10	
40	1.148	1.993	11.96	
30	1.124	1.969	11.81	
20	1.098	1.943	11.66	
10	1.073	1.918	11.51	

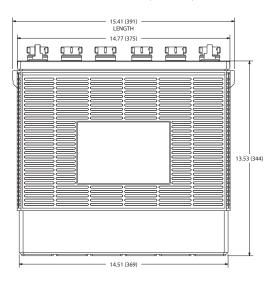
### TROJAN J185PG-AC PERFORMANCE

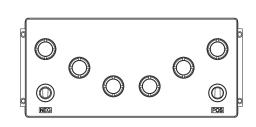
### PERCENT CAPACITY VS. TEMPERATURE

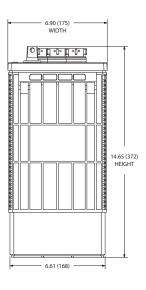




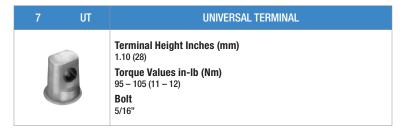
# **BATTERY DIMENSIONS** (shown with UT)







# TERMINAL CONFIGURATIONS<sup>6</sup>



- The number of minutes a battery can deliver when discharged at a constant rate at 80°F (27°C) and maintain a voltage above
- 1.75 Wcell. Capacities are based on peak performance.

  The amount of amp-hours (Ah) a battery can deliver when discharged at a constant rate at 80°F (27°C) and maintain a voltage above 1.75 Wcell. Capacities are based on peak performance.
- Dimensions may vary depending on type of handle or terminal. Batteries should be mounted with 0.5 inches (12.7 mm) spacing minimum. C.C.A. (Cold Cranking Amps) - the discharge load in amperes which a new, fully charged battery can maintain for 30 seconds at 0°F (-18°C) at a voltage above 1.2 V/cell.
- E. C.A. (Cranking Amps) the discharge load in amperes which a new, fully charged battery can maintain for 30 seconds at 32°F (0°C) at a voltage above
- CA. Cleaning Anjap. The deschaleg level in a Imperes which a reviv, may view go deater your institution to 5 seconds at 32 1.2 Woell. This is sometimes referred to as marine cranking amps @ 32°F or M.C.A. @ 32°F. Height taken from bottom of the battery to the highest point on the battery. Heights may vary depending on type of terminal. Terminal images are representative only.
- H. Weight may vary.





Designed in compliance with applicable BCI, DIN, BS and IEC standards. Tested in compliance to BCI and IEC standards.

