road safety learning resources kindergarten – grade 1

activity sheets





Copyright notice for ICBC

©2020 Insurance Corporation of British Columbia. All rights reserved except as stated in this copyright notice. Sections of this resource copyrighted by the Insurance Corporation of British Columbia ("ICBC") may be reproduced for use in any accredited educational institution without payment of royalty fees to ICBC, provided such reproduction is not sold or distributed for a fee and is not included in a publication which is supported by advertising of any kind.

Statement of Limitation

British Columbia has laws, regulations and rules prescribing our behaviour on the road (the "Law"). The material you are reading now relates to the Law, but ICBC cannot guarantee that it fully and accurately describes the Law. This material may be oversimplified, out of date, inapplicable, incomplete or incorrect. For this reason, you should research the Law, without relying on this material. ICBC does not accept any liability resulting from reliance on this material.


Acknowledgements

Many people within the Insurance Corporation of British Columbia and the wider professional community, have contributed to the creation of this resource. In particular, we acknowledge the work done by Sandy Hirtz (Writer) and Ted Couling (Illustrator).




Traffic	Not Traffic







Activity sheet — Word wall





	From the playground	From near the sidewalk
Smell — what can you smell?		
Sight — what can you see?		
Hearing — what can you hear?		
Touch — what can you feel/ touch?		
Taste — what can you taste?		

24

.



Activity sheet — Traffic survey

Use tally marks to record traffic you see driving on the road.

Cars	
Buses	
Trucks	
Vans	
Bicycles	
Motorcycles	



Watch the traffic go by and record the colour of the cars you see. Put a mark for each one.				
RED				
ORANGE				
YELLOW				
GREEN				
BLUE				
PURPLE				
BLACK				
GREY				

.



What ha Blue? Pu	What have you learned? How many cars were red? Orange? Yellow? Green? Blue? Purple? Black? Grey? Show your results in the graph form below.						
RED	ORANGE	YELLOW	GREEN	BLUE	PURPLE		GREY

34

.



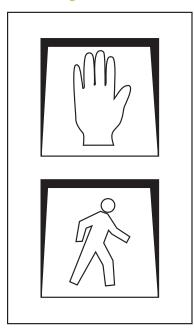
Activity sheet — Traffic in my neighbourhood

In my neighbourhood

l can see a	l can see a	l can see a
l can see a	l can see a	l can see a
l can see a	l can see a	
		l can see them all in my neighbourhood.

.



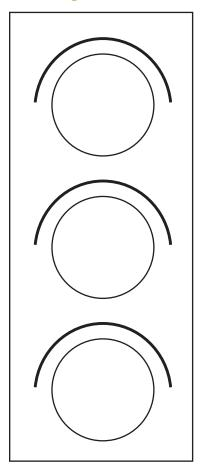


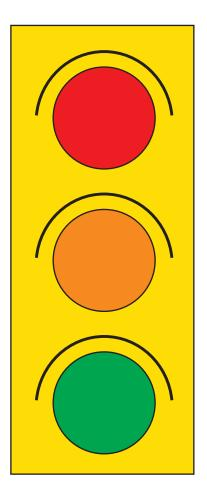


44

.











kindergarten – grade 1

activity sheets

Activity sheet

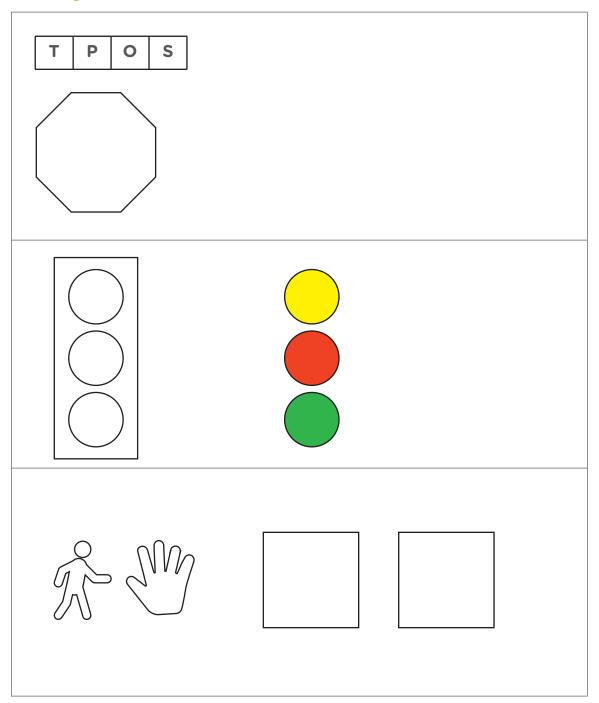






.










kindergarten – grade 1

activity sheets

Activity sheet











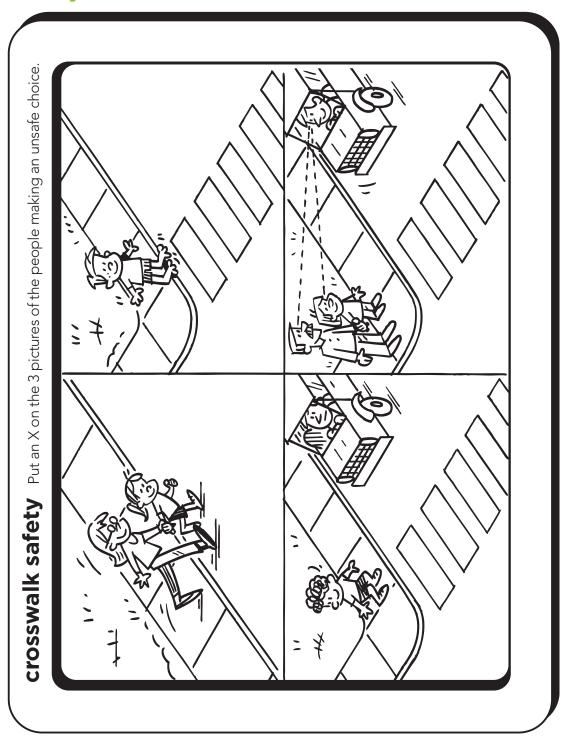


.

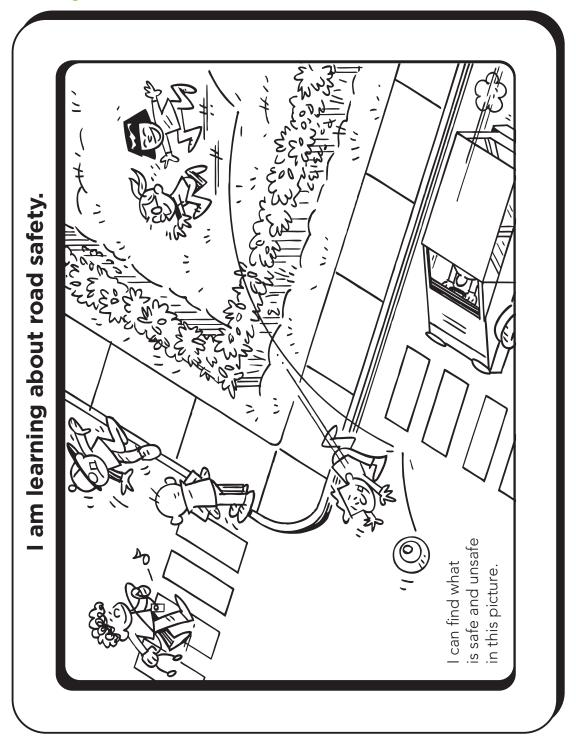


		STOP		
Railroad Crossing	Yield	Stop	No Bikes	Do Not Enter
	Ŕ		WRONG WAY	MAXIMUM 50 km/h
Traffic Light	Walk	Don't Walk	Wrong Way	Speed Sign
				BIKE ROUTE
Stop	Wait	Go	Hospital	Bike Route














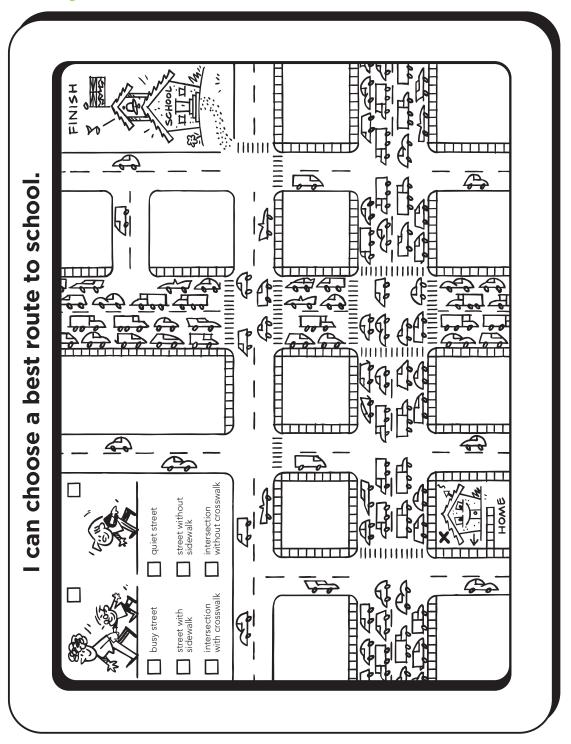


Activity sheet — How do we get to school?

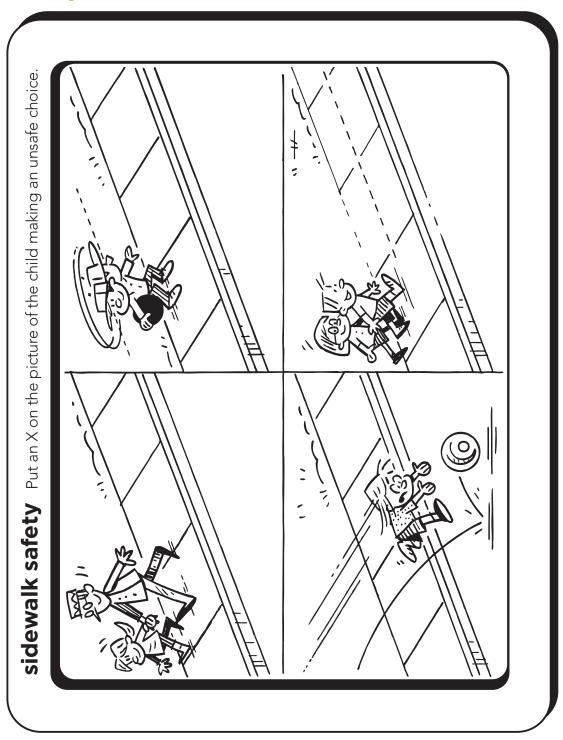
bicycle	walk	bus	car	scooter	train	horse

.

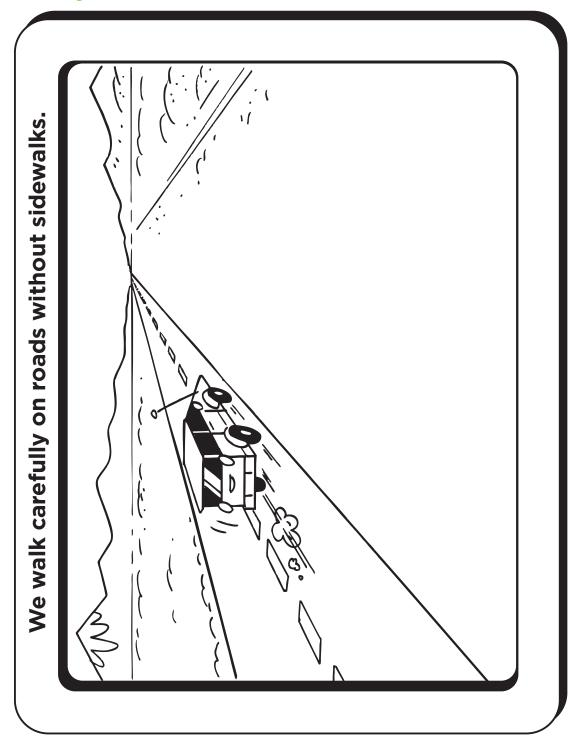




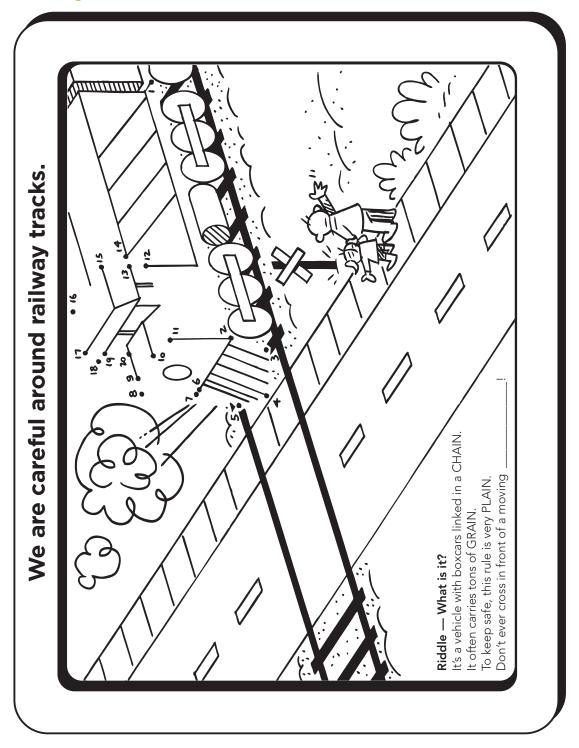




















Low hill with a seatbelt	Low hill without a seatbelt	Steep hill with a seatbelt	Steep hill without a seatbelt

Activity sheet — Predictions and experiment results

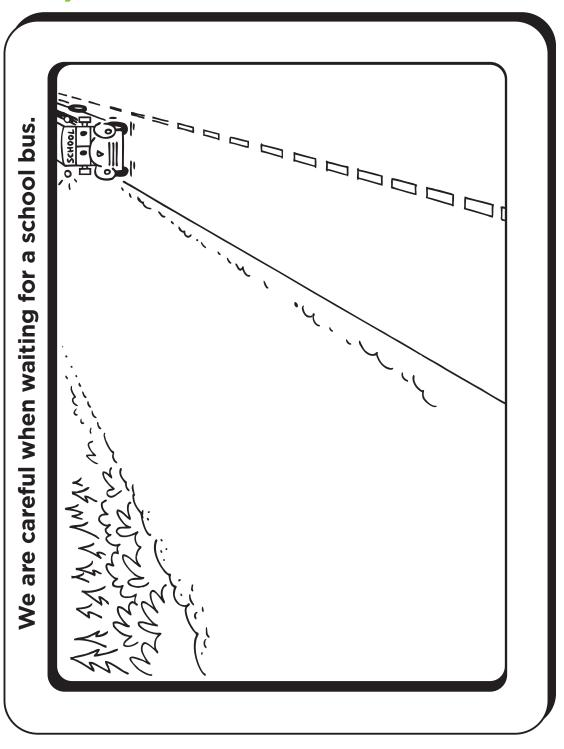
























Activity sheet — Get your helmet on

	Agree	Unsure	Disagree
It doesn't matter if your helmet is too big. You can grow into it.			
The law says that cyclists must wear a bike helmet.			
It is okay to wear flip flops when you ride a bicycle, scooter or skateboard.			
You should wear a bike helmet when you ride a scooter or skateboard.			
A bike helmet will protect your head if you have a crash.			
lt is okay to buy a helmet from a garage sale.			
You should ride your bike across the road or crosswalk.			
lt is okay to ride a bike alone with a route plan.			
It doesn't matter if my feet can't reach the bike pedals.			

.....