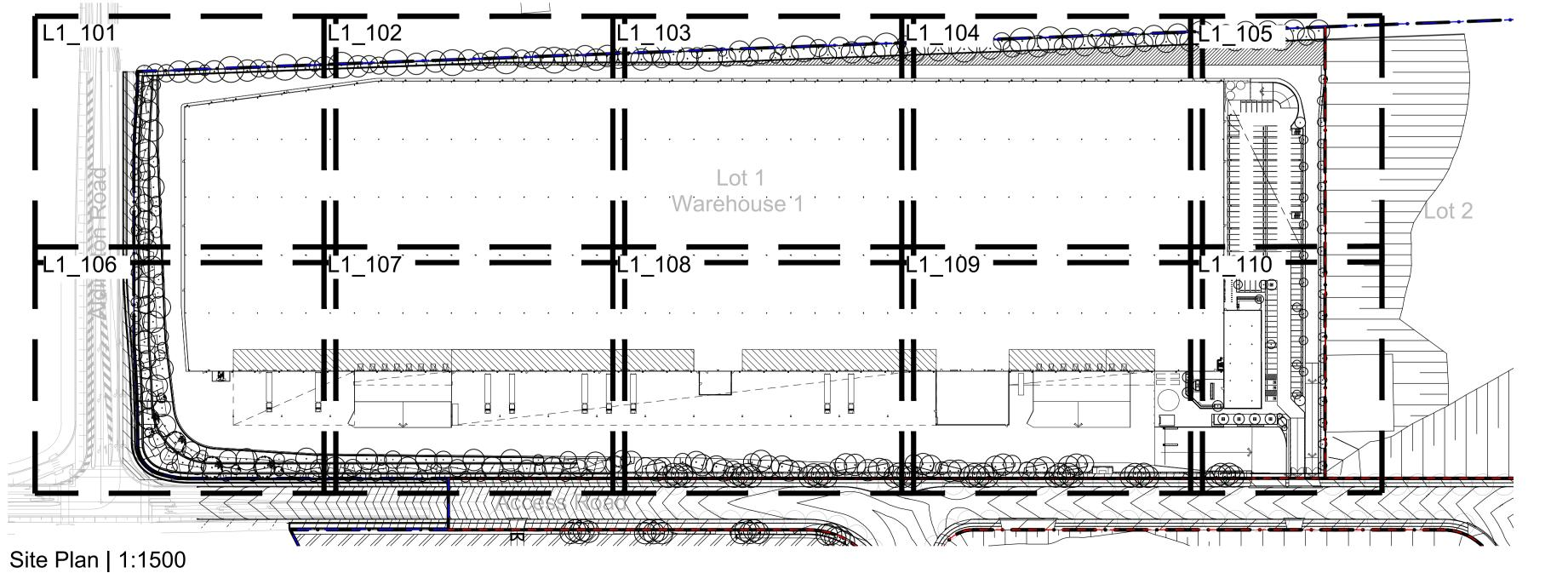
Proposed Industrial Estate - Lot 1

Abbotts Road, Kemps Creek Landscape Development Application

Drawing Schedule

Drawing Number	Drawing Title	Scale
L1_000	Landscape Coversheet - Lot 1	N/A
L1_101	Landscape Plan - Lot 1	1:200
L1_102	Landscape Plan - Lot 1	1:200
L1_103	Landscape Plan - Lot 1	1:200
L1_104	Landscape Plan - Lot 1	1:200
L1_105	Landscape Plan - Lot 1	1:200
L1_106	Landscape Plan - Lot 1	1:200
L1_107	Landscape Plan - Lot 1	1:200
L1_108	Landscape Plan - Lot 1	1:200
L1_501	Landscape Details	As Shown

	Botanic Name	Common Name	Mature Size	Pot Size	Density	Qty	ESR List	DCP Tree
	Trees							
Ac	Angophora costata	Grey Box	20 x 10	100L	As Shown	22		*
Вр	Brachychiton populneus	Kurrajong	10 x 5	100L	As Shown	14		*
Cm	Corymbia maculata	Forest Red Gum	25 x 15	100L	As Shown	61		*
Cv	Callistemon viminalis		8 x 4.5	100L	As Shown	15		*
Em	Eucalyptus moluccana	Grey Box	25 x 8	100L	As Shown	36		*
Epi	Eucalyptus pilularis	Blackbutt	30 x 10	100L	As Shown	22		*
Epu	Eucalyptus punctata	Grey Gum	25 x 8	100L	As Shown	28		*
Et	Eucalyptus tereticomis	Forest Red Gum	35 x 12	100L	As Shown	49		*
/ILG	Magnolia grandiflora 'Little Gem'	Dwarf Magnolia	5 x 3	100L	As Shown	6		
Md	Melaleuca decora	Feather Honeymyrtle	12 x 5m	100L	As Shown	27	*	*
Ms	Melaleuca styphelioides	Prickly Paperbark	10 x 4m	100L	As Shown	52	*	*
Wfl	Waterhousea floribunda	Weeping Lilly Pilly	10 x 8	100L	As Shown	8		*
	Shrubs							
Bs	Bursaria spinosa	Blackthorn	4 x 3	300mm	As Shown	361	*	
Сс	Callistemon citrinus	Crimson Bottlebrush	3 x 2	300mm	As Shown	280		
DS	Carissa macrocarpa 'Desert Star'	Natal Plum	2 x 1	300mm	As Shown	227	*	
Са	Correa alba	White Correa	1 x 1	300mm	As Shown	380	*	
SS	Kalanchoe 'Silver Spoons'	Silver Teaspoons	1.2 x 1.2	300mm	As Shown	12	*	
ICT	Melaleuca 'Claret Tops'	Honey Myrtle	1 x 1	300mm	As Shown	459	*	
OP	Rhaphiolepis 'Oriental Pearl'	Indian Hawthrone	0.8 x 1	300mm	As Shown	395	*	
Wf	Westringia fruticosa	Coastal Rosemary	1.2 x 1.2	300mm	As Shown	434	*	
	Grasses and Groundcovers							
Cg	Carpobrotus glaucescens	Pigface	0.3 x 2	150mm	As Shown	2729	*	
Fg	Festuca glauca	Blue Fescue	0.4×0.4	150mm	As Shown	1324	*	
Gt	Gazania tomentosa	Silver Leaf Gazania	0.1 x 1	150mm	As Shown	2781	*	
Hv	Hardenbergia violacea	Purple Coral Pea	0.2 x 3	150mm	As Shown	37	*	
Lm	Liriope muscari	Liriope 'Evergreen Giant'	0.6 x 0.6	150mm	As Shown	154	*	
LT	Lomandra 'Tanika'	Tanika Mat-Rush	0.6 x 0.6	150mm	As Shown	3628	*	
Мр	Myoporum parvifolium	Creeping Boobialla	0.3 x 1	150mm	As Shown	1257	*	
PR	Pennisetum Rubrum	Fountain Grass	0.9 x 0.6	150mm	As Shown	3986	*	
	Northern Boundary Buffer Planting	g Matrix						
Bs	Bursaria spinosa	Blackthom	4 x 3	300mm	As Shown	234	*	
CE	Callistemon 'Endevour'	Bottlebrush	2.5 x 2.5	300mm	As Shown	234		
Cg	Carpobrotus glaucescens	Pigface	0.3 x 2	150mm	As Shown	1871	*	
CLJ	Callistemon viminalis 'Little John'	Little John Bottlebrush	0.8 x 8	300mm	As Shown	1122		
Hv	Hardenbergia violacea	Purple Coral Pea	0.2 x 3	150mm	As Shown	1871	*	
LT	Lomandra 'Tanika'	Tanika Mat-Rush	0.6 x 0.6	150mm	As Shown	1871	*	
ΡI	Poa labillardieri	Poa	1 x 0.5	150mm	As Shown	935	*	
Wf	Westringia fruticosa	Coastal Rosemary	1.2 x 1.2	300mm	As Shown	1029	*	
	Groundcover Planting Matrix							
	Carpobrotus glaucescens	Pigface	0.3 x 2	150mm	As Shown	1298	*	
Cg	compensione graductions							
Cg Gt	Gazania tomentosa	Silver Leaf Gazania	0.1 x 1	150mm	As Shown	1298	*	



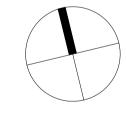
Plant Schedule

© 2016 Site Image (NSW) Pty Ltd ABN 44 801 262 380 as agent for Site Image NSW Partnership. All rights reserved. This drawing is copyright and shall not be reproduced or copied in any form or by any means (graphic, electronic or mechanical including photocopy) without the written permission of Site Image (NSW) Pty Ltd Any license, expressed or implied, to use this document for any purpose what so ever is restricted to the terms of the written agreement between Site Image (NSW) Pty Ltd and the instructing party.

The contractor shall check and verify all work on site (including work by others) before commencing the landscape installation. Any discrepancies are to be reported to the Project Manager or Landscape Architect prior to commencing work. Do not scale this drawing. Any required dimensions not shown shall be referred to the Landscape Architect for confirmation.

80	Architectural Coordination	JW	NM	13.02.2023
07	Architectural Coordination	RG	NM	05.12.2022
06	Minor Amendments	JW	NM	20.10.2022
05	Architectural Coordination	RH	NM	19.10.2022
04	Architectural Coordination	RH	NM	13.10.2022
03	Architectural Coordination	RH	NM	26.09.2022
02	Architectural Coordination	RH	NM	31.08.2022
01	For Comment	RH	NM	18.08.2022
Issue	Revision Description	Drawn	Check	Date

LEGEND



ESR

Project:

Proposed Industrial Estate
Abbotts Road Kemps Creek

SITE IMAGE

Level 1, 3-5 Baptist Street Redfern NSW 2016 Australia

Tel: (61 2) 8332 5600
Fax: (61 2) 9698 2877
www.siteimage.com.au

Site Image (NSW) Pty Ltd



PRELIMINARY

Name:

Landscape Cover Sheet

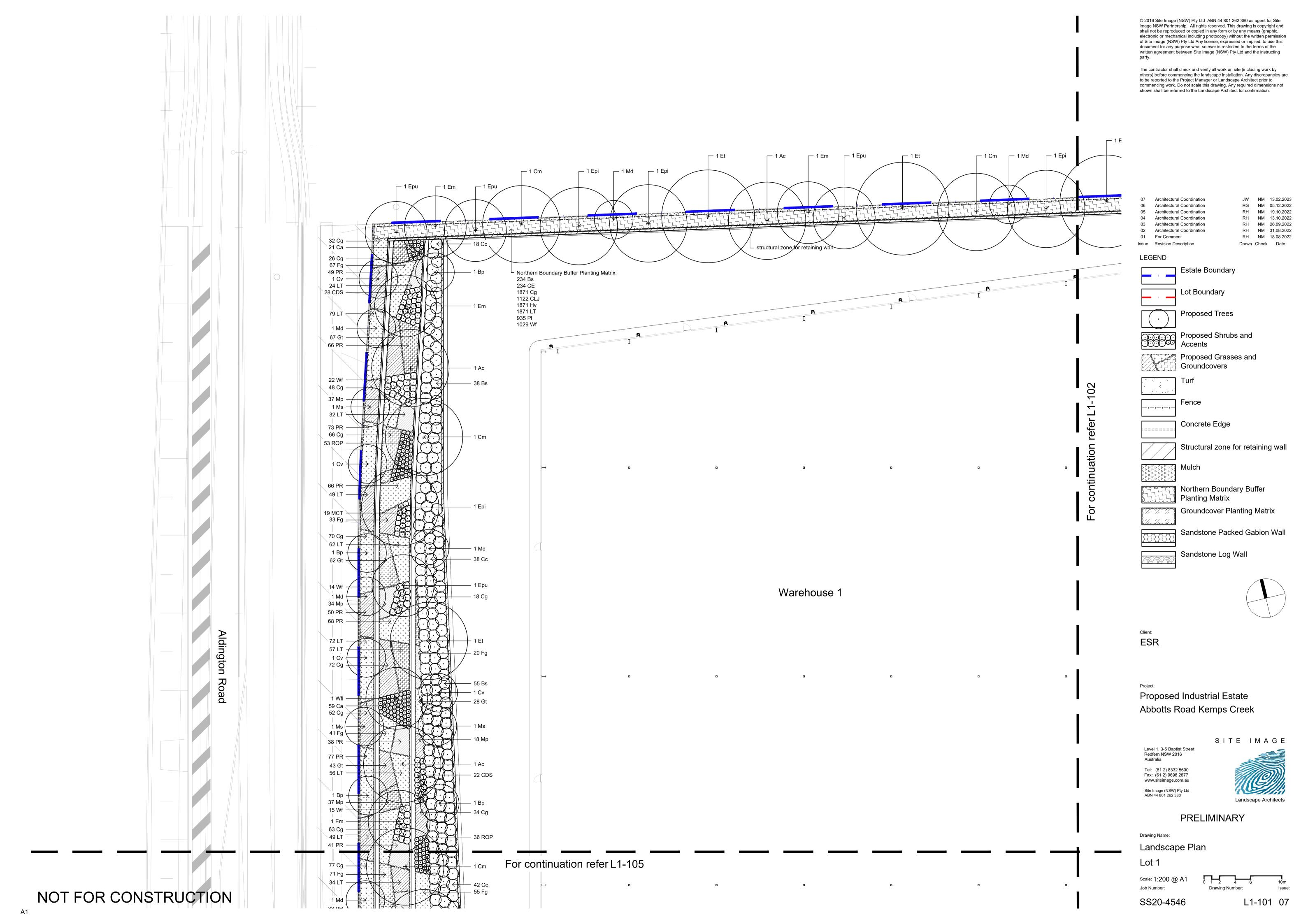
Lot 1

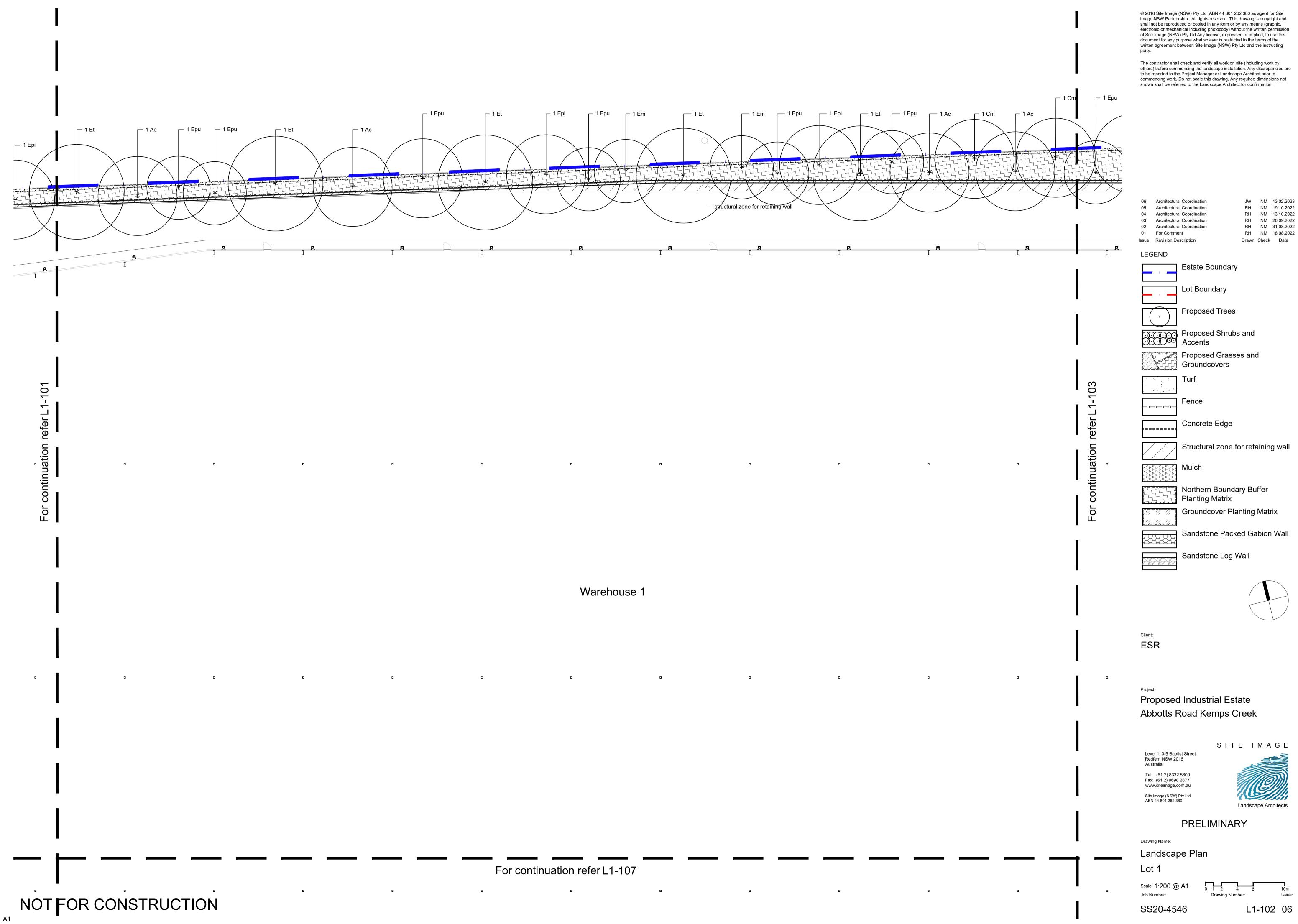
SS20-4546


Scale:

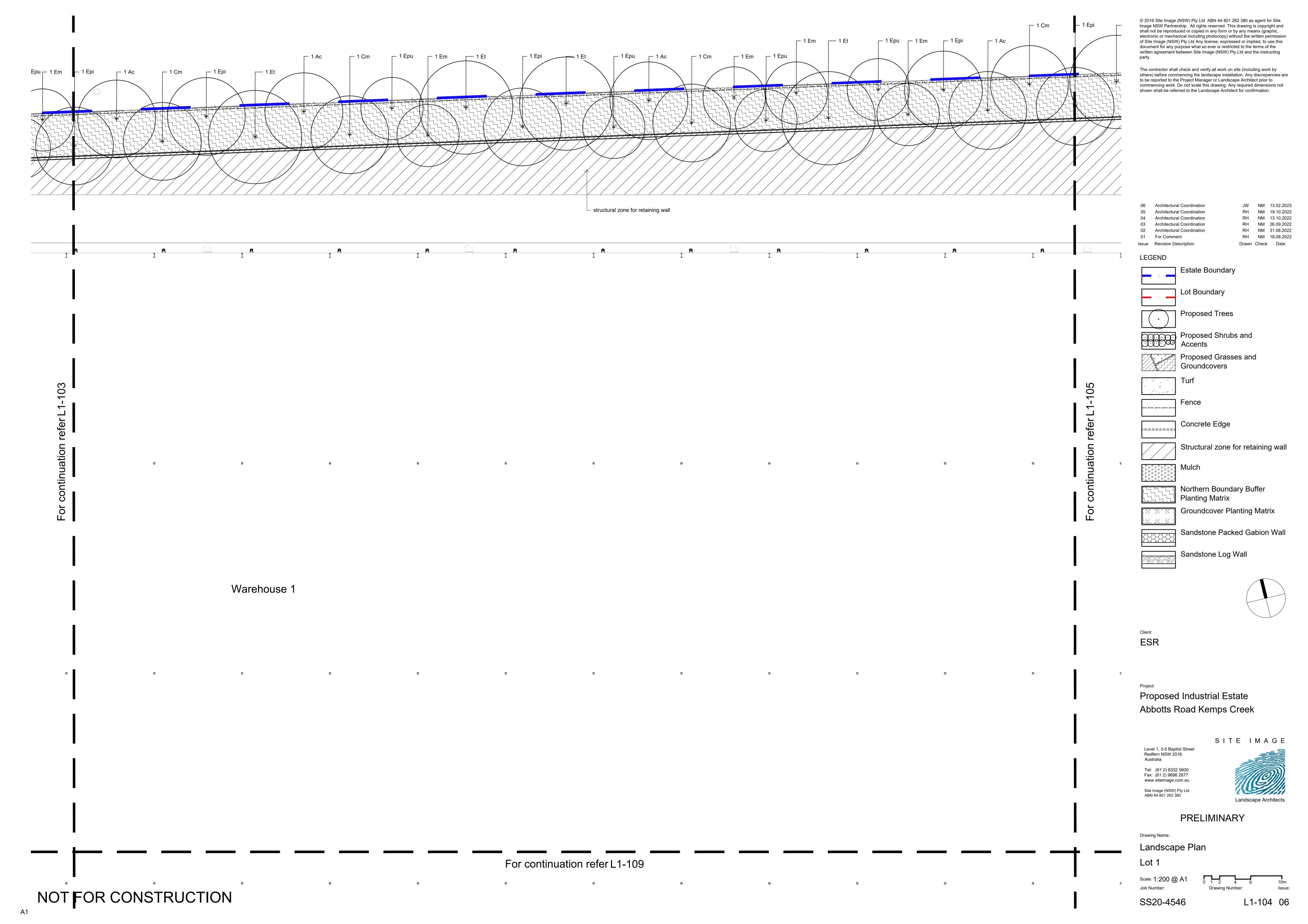
Job Number: Drawing Number:

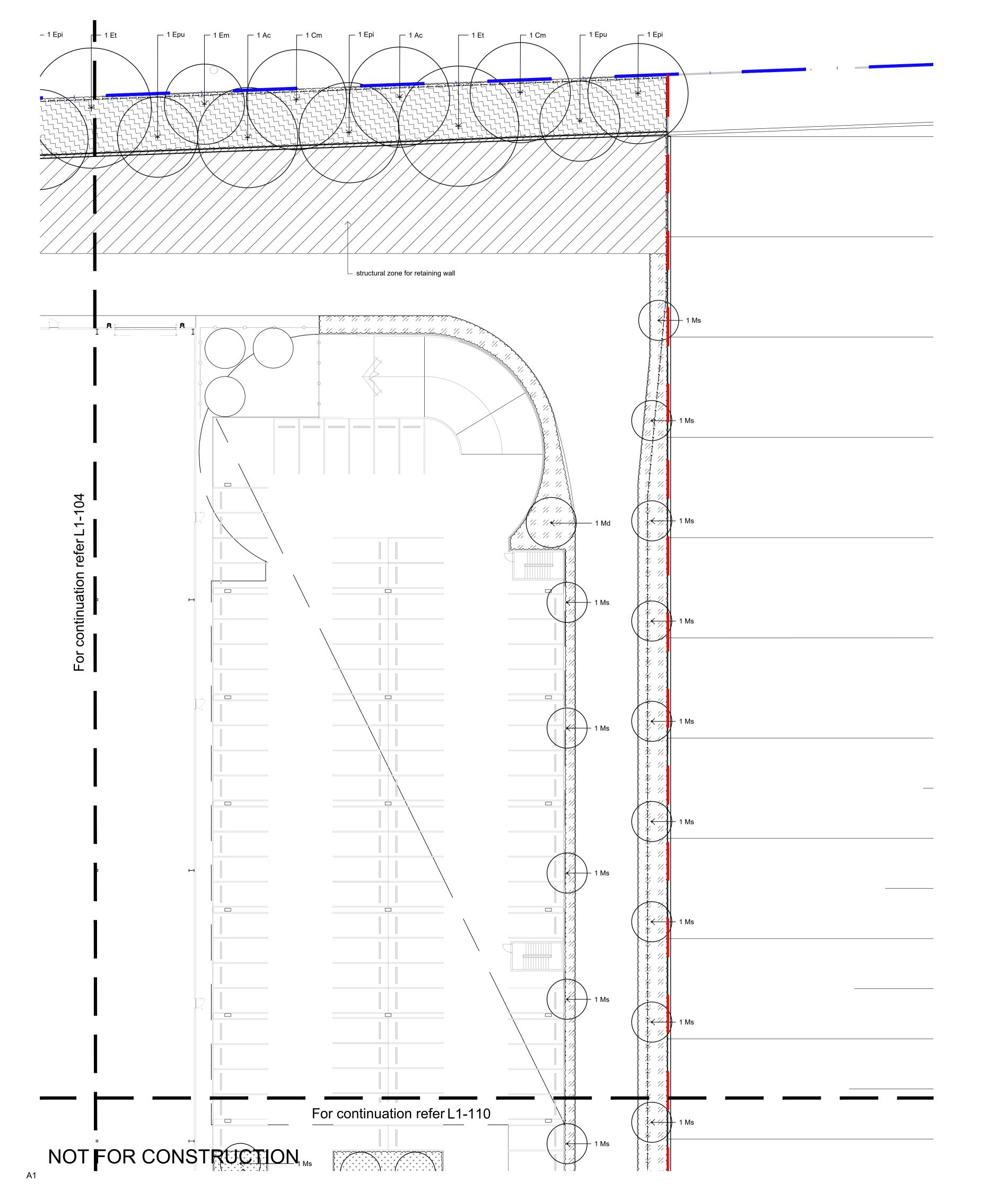
L1-000 08





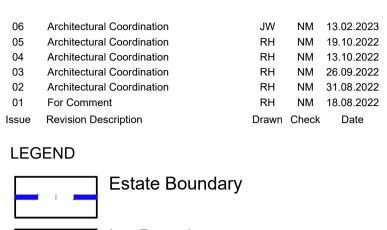




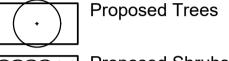


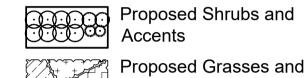
© 2016 Site Image (NSW) Pty Ltd ABN 44 801 262 380 as agent for Site Image NSW Partnership. All rights reserved. This drawing is copyright and shall not be reproduced or copied in any form or by any means (graphic, electronic or mechanical including photocopy) without the written permission of Site Image (NSW) Pty Ltd Any license, expressed or implied, to use this document for any purpose what so ever is restricted to the terms of the written agreement between Site Image (NSW) Pty Ltd and the instructing

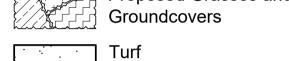
The contractor shall check and verify all work on site (including work by others) before commencing the landscape installation. Any discrepancies are to be reported to the Project Manager or Landscape Architect prior to commencing work. Do not scale this drawing. Any required dimensions not shown shall be referred to the Landscape Architect for confirmation.





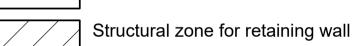






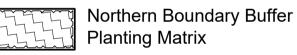
 Fence

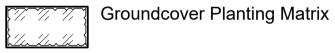
	J	
	Concrete	Edg



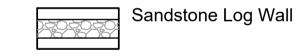


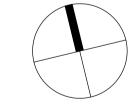












ESR

Proposed Industrial Estate Abbotts Road Kemps Creek

SITE IMAGE

Level 1, 3-5 Baptist Street Redfern NSW 2016 Australia

Tel: (61 2) 8332 5600 Fax: (61 2) 9698 2877 www.siteimage.com.au Site Image (NSW) Pty Ltd ABN 44 801 262 380

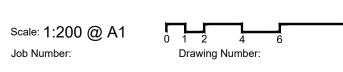


PRELIMINARY

Drawing Name:

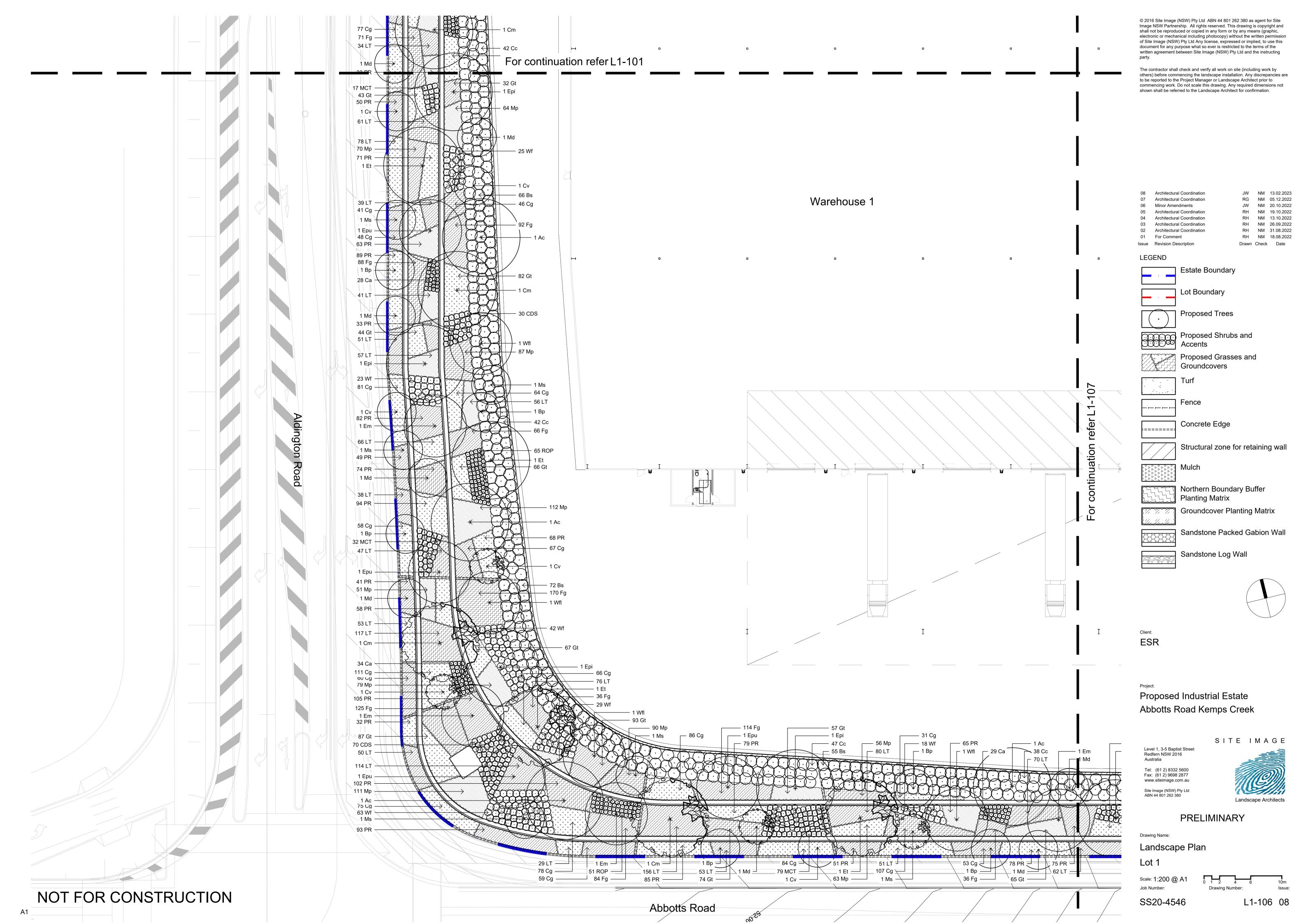
Landscape Plan

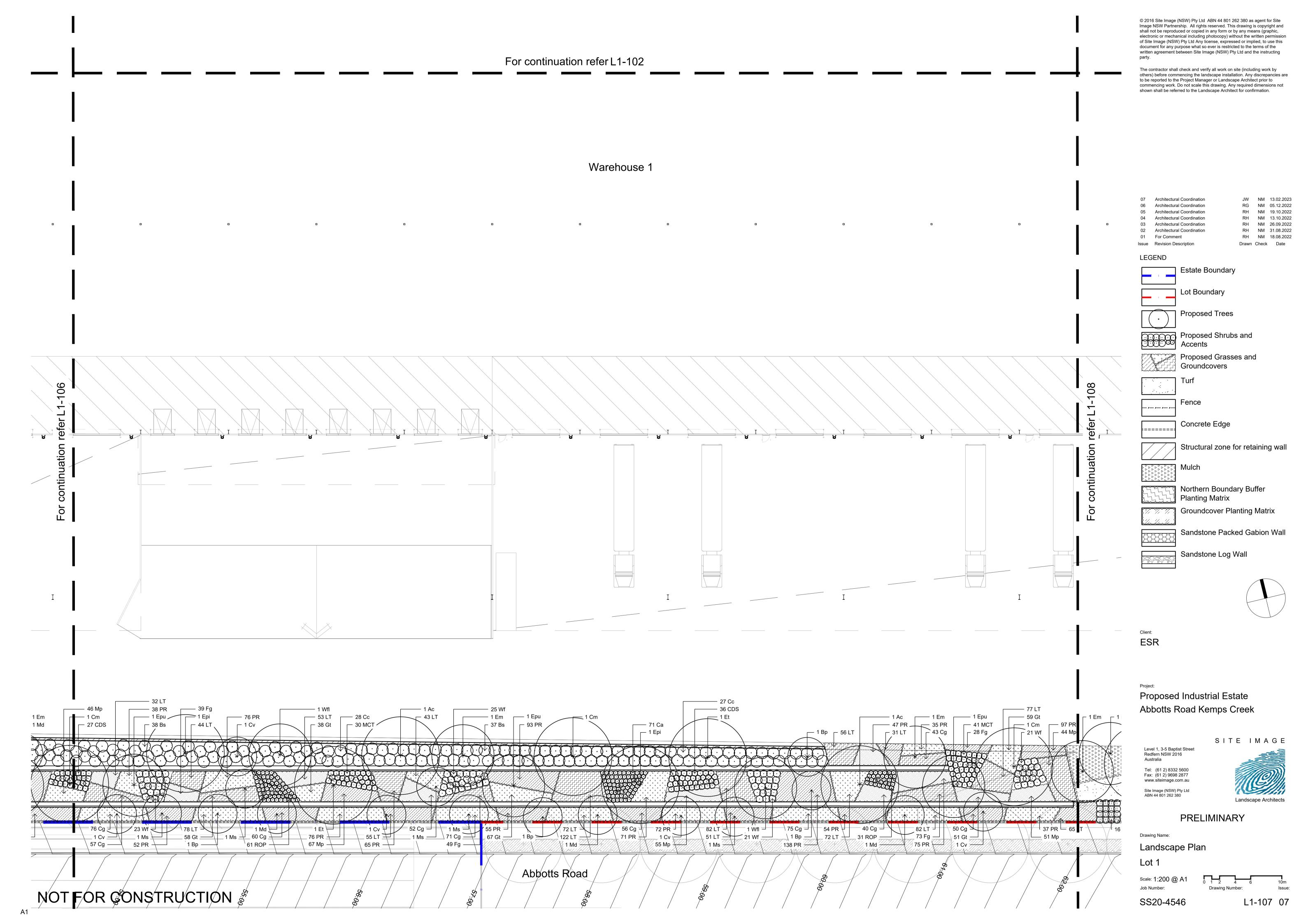
Lot 1

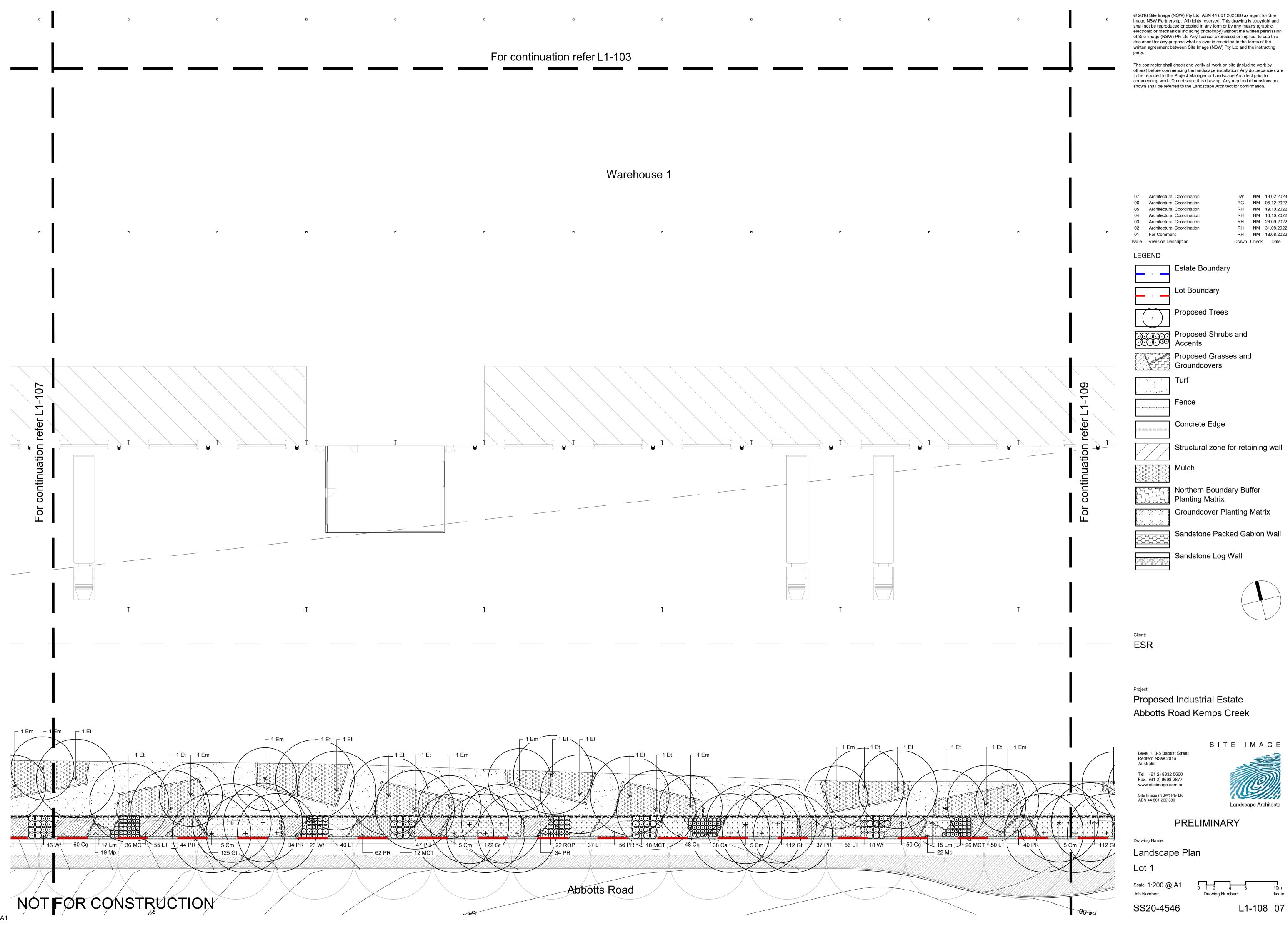


SS20-4546

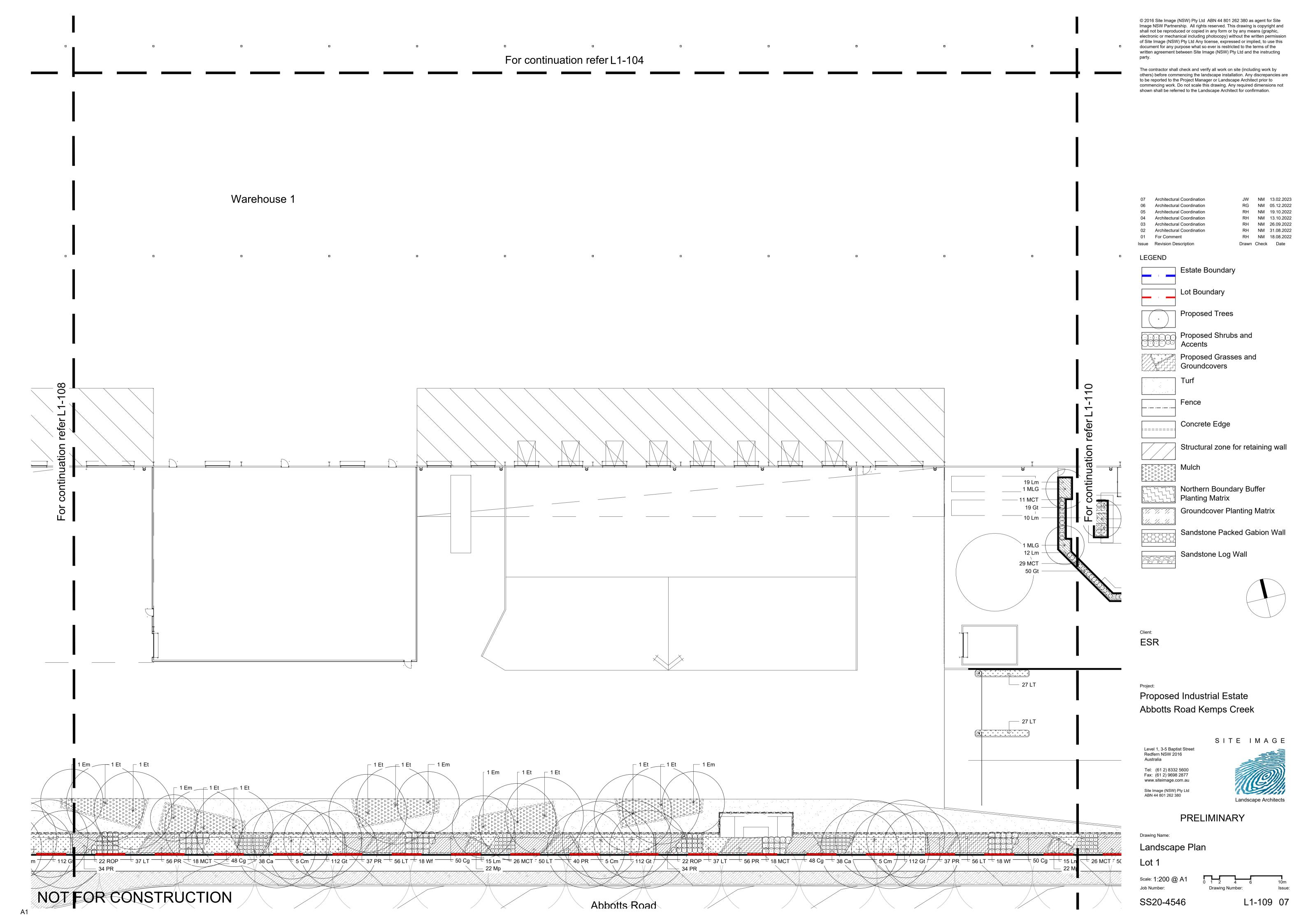
L1-105 06

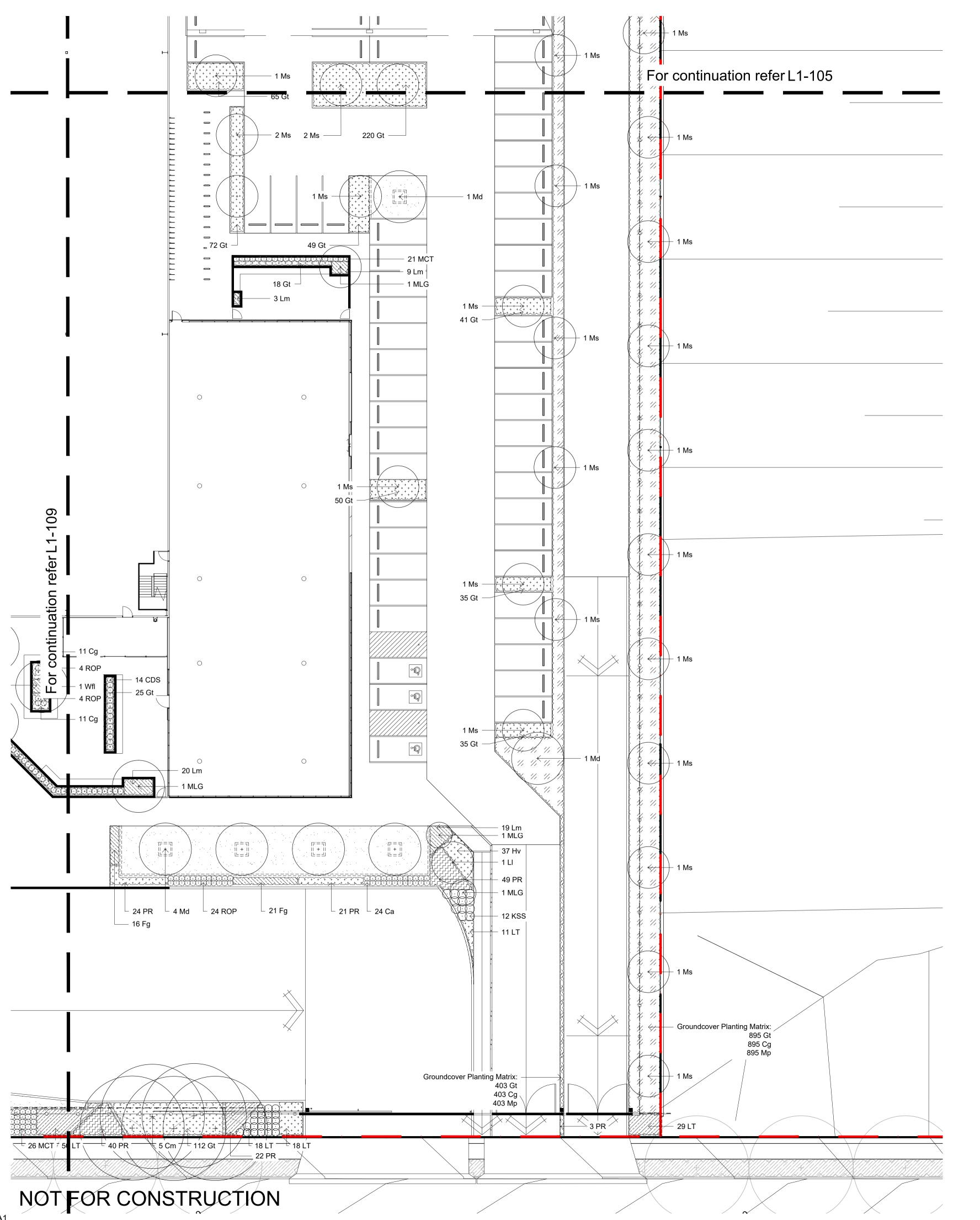






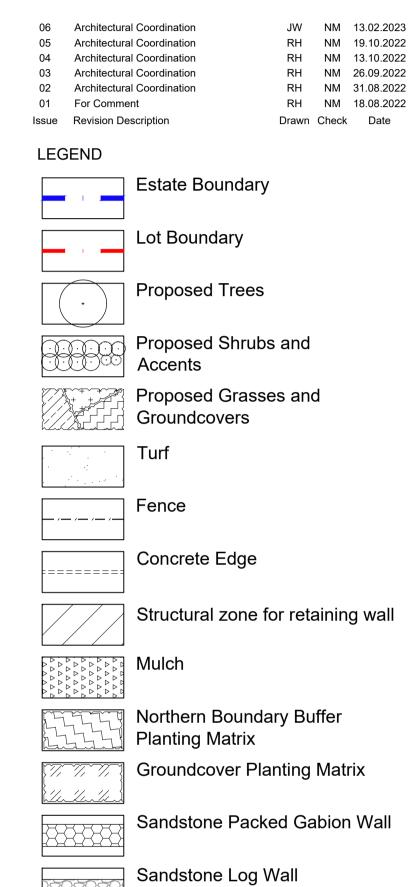
RG NM 05.12.2022 RH NM 19.10.2022 RH NM 13.10.2022 RH NM 26.09.2022 RH NM 31.08.2022 RH NM 18.08.2022





© 2016 Site Image (NSW) Pty Ltd ABN 44 801 262 380 as agent for Site Image NSW Partnership. All rights reserved. This drawing is copyright and shall not be reproduced or copied in any form or by any means (graphic, electronic or mechanical including photocopy) without the written permission of Site Image (NSW) Pty Ltd Any license, expressed or implied, to use this document for any purpose what so ever is restricted to the terms of the written agreement between Site Image (NSW) Pty Ltd and the instructing

The contractor shall check and verify all work on site (including work by others) before commencing the landscape installation. Any discrepancies are to be reported to the Project Manager or Landscape Architect prior to commencing work. Do not scale this drawing. Any required dimensions not shown shall be referred to the Landscape Architect for confirmation.





Proposed Industrial Estate Abbotts Road Kemps Creek

SITE IMAGE Level 1, 3-5 Baptist Street Redfern NSW 2016 Tel: (61 2) 8332 5600

Fax: (61 2) 9698 2877 www.siteimage.com.au Site Image (NSW) Pty Ltd ABN 44 801 262 380

Australia



PRELIMINARY

Drawing Name:

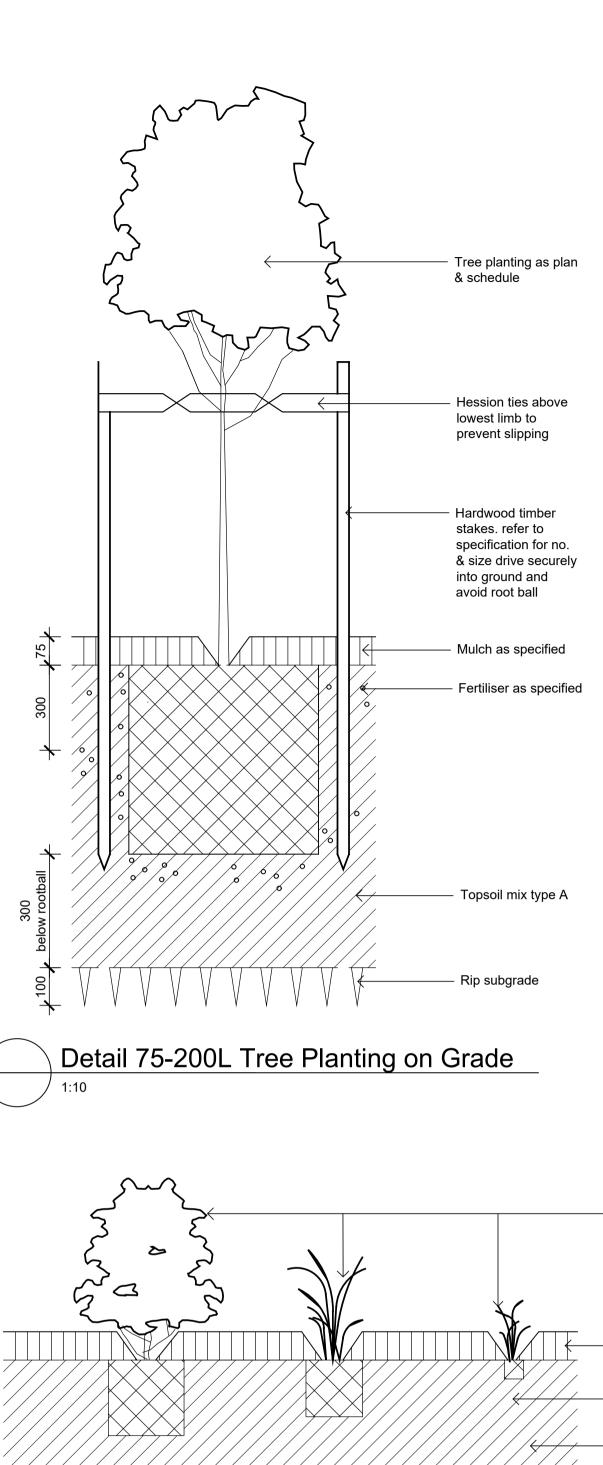
Landscape Plan

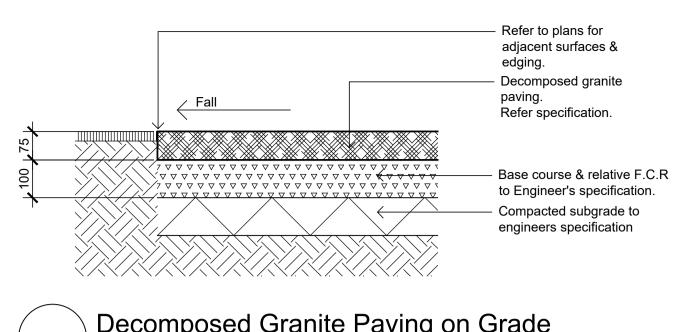
Lot 1

Scale: 1:200 @ A1 Job Number:

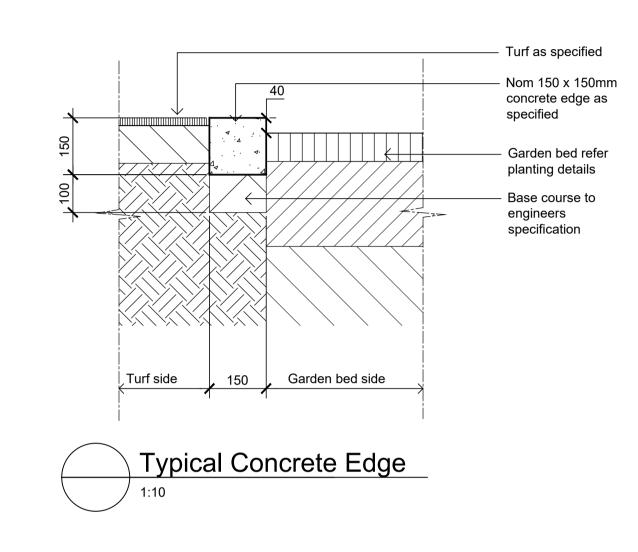
SS20-4546

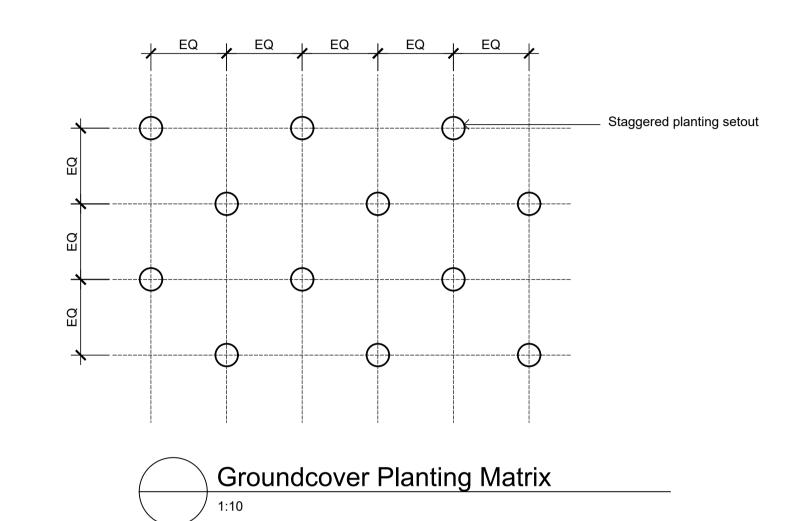
L1-110 06

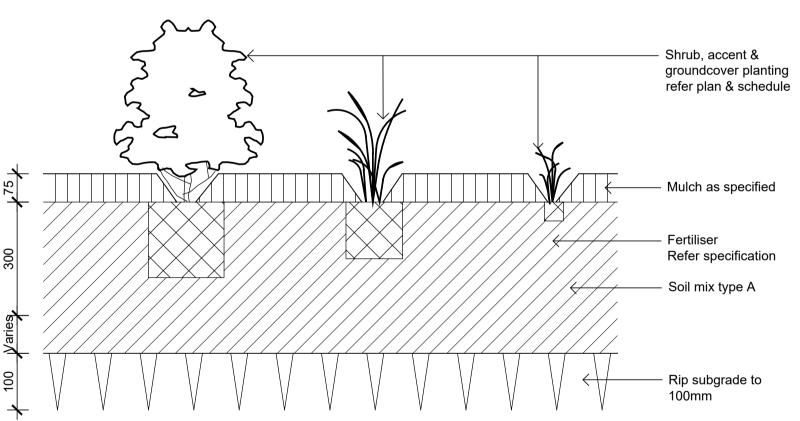






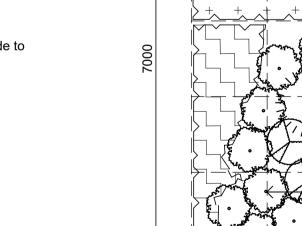


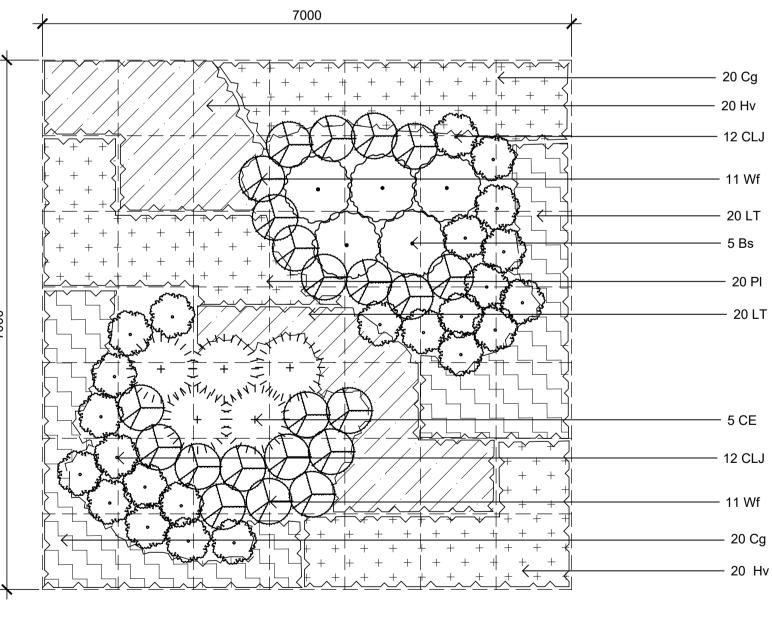




Detail Shrub Accent & Groundcover Planting

Turf as specified







Northern Boundary Buffer Planting Matrix

© 2016 Site Image (NSW) Pty Ltd ABN 44 801 262 380 as agent for Site Image NSW Partnership. All rights reserved. This drawing is copyright and shall not be reproduced or copied in any form or by any means (graphic, electronic or mechanical including photocopy) without the written permission of Site Image (NSW) Pty Ltd Any license, expressed or implied, to use this document for any purpose what so ever is restricted to the terms of the written agreement between Site Image (NSW) Pty Ltd and the instructing

The contractor shall check and verify all work on site (including work by others) before commencing the landscape installation. Any discrepancies are to be reported to the Project Manager or Landscape Architect prior to commencing work. Do not scale this drawing. Any required dimensions not shown shall be referred to the Landscape Architect for confirmation.

01 For Comment Issue Revision Description

RH NM 18.08.2022 Drawn Check Date

ESR

Proposed Industrial Estate Abbotts Road Kemps Creek

SITE IMAGE

Level 1, 3-5 Baptist Street Redfern NSW 2016 Australia Tel: (61 2) 8332 5600

Fax: (61 2) 9698 2877 www.siteimage.com.au Site Image (NSW) Pty Ltd ABN 44 801 262 380



PRELIMINARY

Drawing Name: Landscape Details

Scale: As Shown

Job Number:

NOT FOR CONSTRUCTION

Detail Turf on Even Grade

SS20-4546 L1-501 01