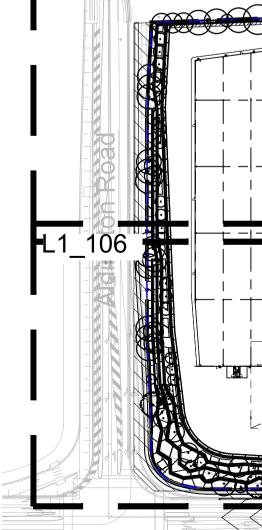
Proposed Industrial Estate - Lot 1 Abbotts Road, Kemps Creek Landscape Development Application

Drawing Schedule

Drawing Number	Drawing Title	Scale
L1_000	Landscape Coversheet - Lot 1	N/A
L1_101	Landscape Plan - Lot 1	1:200
L1_102	Landscape Plan - Lot 1	1:200
L1_103	Landscape Plan - Lot 1	1:200
L1_104	Landscape Plan - Lot 1	1:200
L1_105	Landscape Plan - Lot 1	1:200
L1_106	Landscape Plan - Lot 1	1:200
L1_107	Landscape Plan - Lot 1	1:200
L1_108	Landscape Plan - Lot 1	1:200
L1_501	Landscape Details	As Shown

	Botanic Name	Common Name	Mature Size	Pot Size	Density	Qty	ESR List DCP
	Trace						
Ac	Trees Angophora costata	Grey Box	20 x 10	100L	As Shown	15	*
Вр	Brachychiton populneus	Kurrajong	10 x 5	100L	As Shown	13	*
Cm	Corymbia maculata	Forest Red Gum	25 x 15	100L	As Shown	83	•
Cv	Callistemon viminalis		8 x 4.5	100L	As Shown	8	,
Em	Eucalyptus moluccana	Grey Box	25 x 8	100L	As Shown	29	,
Epi	Eucalyptus pilularis	Blackbutt	30 x 10	100L	As Shown	13	,
Epu	Eucalyptus punctata	Grey Gum	25 x 8	100L	As Shown	18	
Et	Eucalyptus tereticomis	Forest Red Gum	35 x 12	100L	As Shown	46	
Md	Melaleuca decora	Feather Honeymyrtle	12 x 5m	100L	As Shown	24	*
Ms	Melaleuca styphelioides	Prickly Paperbark	10 x 4m	100L	As Shown	48	*
Wfl	Waterhousea floribunda	Weeping Lilly Pilly	10 x 8	100L	As Shown	15	
					\land		
	Shrubs						
Ca	Correa alba	White Correa	1 x 1	300mm	As Shown	663	*
CDS	Carissa macrocarpa 'Desert Star'	Natal Plum	2 x 1	300mm	As Shown	234	*
KSS	Kalanchoe 'Silver Spoons'	Silver Teaspoons	1.2 x 1.2	300mm	As Shown	12	*
МСТ	Melaleuca 'Claret Tops'	Honey Myrtle	1 x 1	300mm	As Shown	1580	*
ROP	Rhaphiolepis 'Oriental Pearl'	Indian Hawthrone	0.8 x 1	300mm	As Shown	482	*
Wf	Westringia fruticosa	Coastal Rosemary	1.2 x 1.2	300mm	As Shown	358	*
Vo	Viburnum odoratissimum	Sweet Viburnum	4 x 4	300mm	As Shown	494	
	Grasses and Groundcovers						
Cg	Carpobrotus glaucescens	Pigface	0.3 x 2	150mm	As Shown	1977	*
Fg	Festuca glauca	Blue Fescue	0.4×0.4	150mm	As Shown	603	*
Gt	Gazania tomentosa	Silver Leaf Gazania	0.1 x 1	150mm	As Shown	4197	*
Ηv	Hardenbergia violacea	Purple Coral Pea	0.2 x 3	150mm	As Shown	77	*
Lm	Liriope muscari	Liriope 'Evergreen Giant'	0.6 x 0.6	150mm	As Shown	140	*
LT	Lomandra 'Tanika'	Tanika Mat-Rush	0.6 x 0.6	150mm	As Shown	3637	*
Мр	Myoporum parvifolium	Creeping Boobialla	0.3 x 1	150mm	As Shown	1200	*
PR	Pennisetum Rubrum	Fountain Grass	0.9 x 0.6	150mm	As Shown	3947	*
	Northern Boundary Buffer Planting	n Matrix					
Bs	Bursaria spinosa	Blackthorn	4 x 3	300mm	As Shown	211	*
CE	Callistemon 'Endevour'	Bottlebrush	2.5 x 2.5		As Shown	211	
Cg	Carpobrotus glaucescens	Pigface	0.3 x 2	150mm	As Shown	1680	*
CLJ	Callistemon viminalis 'Little John'	Little John Bottlebrush	0.8 x 8	300mm	As Shown	1008	
Hv	Hardenbergia violacea	Purple Coral Pea	0.2 x 3	150mm	As Shown	1680	*
LT	Lomandra 'Tanika'	Tanika Mat-Rush	0.6 x 0.6	150mm	As Shown	1680	*
PI	Poa labillardieri	Poa	1 x 0.5	150mm	As Shown	840	*
Wf	Westringia fruticosa	Coastal Rosemary	1.2 x 1.2	300mm	As Shown	924	*
	Groundcover Planting Matrix	Pigface	0.3 x 2	150mm	As Shown	1298	*
Ca	Carpobrotus glaucescens	-				1298	*
Cg Gt	Carpobrotus glaucescens Gazania tomentosa	Silver Leaf Gazania	0.1 x 1	150mm	As Shown	1230	



L1

Site Plan | 1:1500

NOT FOR CONSTRUCTION

L1_102			<u>) () () () () () () () () () () () () ()</u>
	+ -+ - 11 + - - +- +- +- +- +- +- +- +- +- +- +- +- +-		
	Warehouse 1		
┝━┿╸╎╺┯━╋└1_107 ┍━┿╸╎╺┝━┿╾┿ └──┤╶╵╵╹┫┫╵╵╵╵╵╵╵╵╵╵╵╵╵╵ └─┼─┼╶┤─┦╸┝──│╴┾╴┝╶┼╴┤╶┼╶╵─┤╸	· · · · · · · · · · · · · · · · · · ·	·	╺┿┯┿╶╷╺┿╍╬ <u>└</u> 1_110 ╵ ╵ ╵ ╽╽╵┈┈ ╢

© 2016 Site Image (NSW) Pty Ltd ABN 44 801 262 380 as agent for Site Image NSW Partnership. All rights reserved. This drawing is copyright and shall not be reproduced or copied in any form or by any means (graphic, electronic or mechanical including photocopy) without the written permission of Site Image (NSW) Pty Ltd Any license, expressed or implied, to use this document for any purpose what so ever is restricted to the terms of the written agreement between Site Image (NSW) Pty Ltd and the instructing party.

The contractor shall check and verify all work on site (including work by others) before commencing the landscape installation. Any discrepancies are to be reported to the Project Manager or Landscape Architect prior to commencing work. Do not scale this drawing. Any required dimensions not shown shall be referred to the Landscape Architect for confirmation.

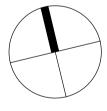
07	Architectural Coordination	RG	NM	05.12.2022
06	Minor Amendments	JW	NM	20.10.2022
05	Architectural Coordination	RH	NM	19.10.2022
04	Architectural Coordination	RH	NM	13.10.2022
03	Architectural Coordination	RH	NM	26.09.2022
02	Architectural Coordination	RH	NM	31.08.2022
01	For Comment	RH	NM	18.08.2022

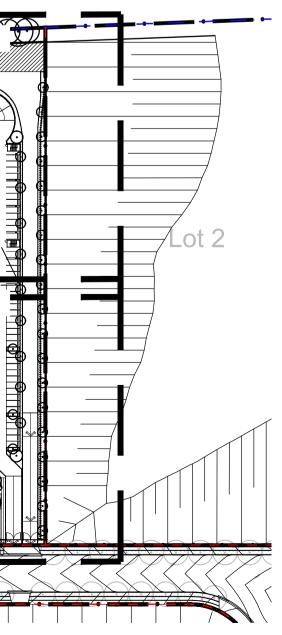
Drawn Check

Date

Issue Revision Description

LEGEND





Client: ESR

Project: Proposed Industrial Estate Abbotts Road Kemps Creek

Level 1, 3-5 Baptist Street Redfern NSW 2016

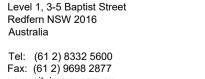
SITE IMAGE



Australia

www.siteimage.com.au

Site Image (NSW) Pty Ltd ABN 44 801 262 380





PRELIMINARY

Drawing Name: Landscape Cover Sheet

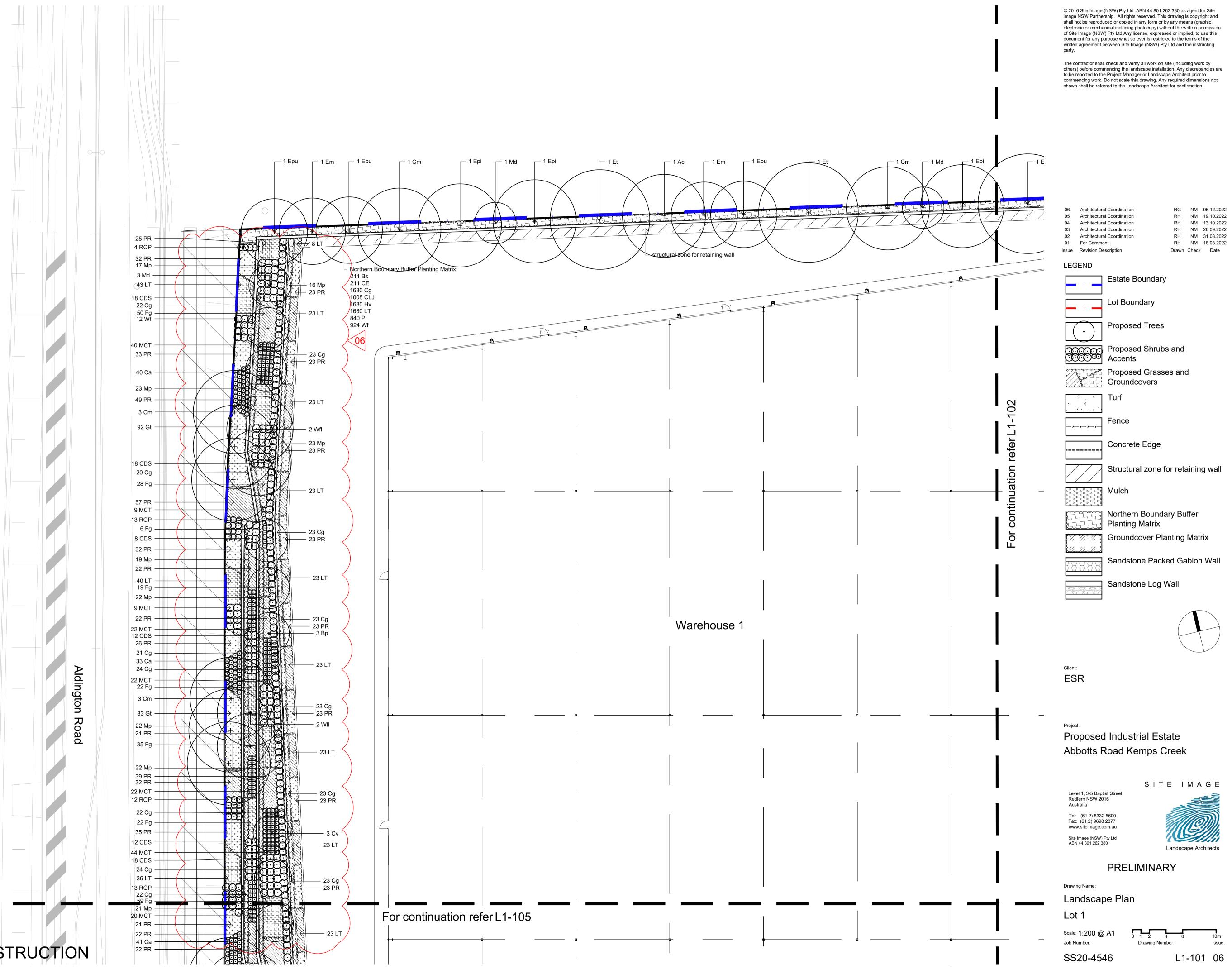
Lot 1


Scale: Job Number:

SS20-4546

Drawing Number

L1-000 07






		~			~	—
	<u> </u>		A	<u>A</u>		T
	-				-	Ī
			I	I	I	I
		1	1	1	1	I
c	<u> </u>	3	ф	• • •	•	-
I						I
		l	I	I	I	I
	Warehous	e 1				
I						I
c		3				
		l	1	I	I	I
		l				
I		l		l	l	I
					†	
⊢or conti	nuation refer L1-10	arehouse 1				
						
	·	Image: 1 <td< td=""></td<>				
				I	I	L

© 2016 Site Image (NSW) Pty Ltd ABN 44 801 262 380 as agent for Site Image NSW Partnership. All rights reserved. This drawing is copyright and shall not be reproduced or copied in any form or by any means (graphic, electronic or mechanical including photocopy) without the written permission of Site Image (NSW) Pty Ltd Any license, expressed or implied, to use this document for any purpose what so ever is restricted to the terms of the written agreement between Site Image (NSW) Pty Ltd and the instructing party.

The contractor shall check and verify all work on site (including work by others) before commencing the landscape installation. Any discrepancies are to be reported to the Project Manager or Landscape Architect prior to commencing work. Do not scale this drawing. Any required dimensions not

Issue: L1-102 05



			~			
	<u>A</u>	<u> </u>	<u> </u>	<u>A</u>	A	<u>A</u>
-		Ť	-	-		+
		I	I	I	I	I
					l	1
			I	I	I	I
c				·	p	
						l
			l	1	I	I
						l
			house 1			
		vale				
		I	I	I	I	I
c						
L	·					
		I	I	I	I	I
		I	I	I	l	
		1				
		•				
F	or continuation r	efer L1-108				
			I	I	I	I

© 2016 Site Image (NSW) Pty Ltd ABN 44 801 262 380 as agent for Site Image NSW Partnership. All rights reserved. This drawing is copyright and shall not be reproduced or copied in any form or by any means (graphic, electronic or mechanical including photocopy) without the written permission of Site Image (NSW) Pty Ltd Any license, expressed or implied, to use this document for any purpose what so ever is restricted to the terms of the written agreement between Site Image (NSW) Pty Ltd and the instructing party.

The contractor shall check and verify all work on site (including work by others) before commencing the landscape installation. Any discrepancies are to be reported to the Project Manager or Landscape Architect prior to commencing work. Do not scale this drawing. Any required dimensions not shown shall be referred to the Landscape Architect for confirmation.

RH NM 19.10.2022 05 Architectural Coordination RH NM 13.10.2022 04 Architectural Coordination 03 Architectural Coordination RH NM 26.09.2022 02 Architectural Coordination RH NM 31.08.2022 01 For Comment RH NM 18.08.2022 Issue Revision Description Drawn Check Date

LEGEND

Estate Boundary

Lot Boundary

Proposed Trees

Proposed Shrubs and Accents

Proposed Grasses and Groundcovers

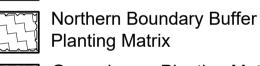
Turf

Fence

Concrete Edge ========

Structural zone for retaining wall

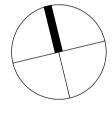
Mulch



Groundcover Planting Matrix

Sandstone Packed Gabion Wall

Sandstone Log Wall



Client: ESR

Project: Proposed Industrial Estate Abbotts Road Kemps Creek

Level 1, 3-5 Baptist Street Redfern NSW 2016 Australia

Tel: (61 2) 8332 5600 Fax: (61 2) 9698 2877 www.siteimage.com.au Site Image (NSW) Pty Ltd ABN 44 801 262 380



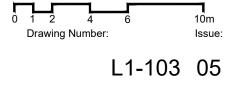
PRELIMINARY

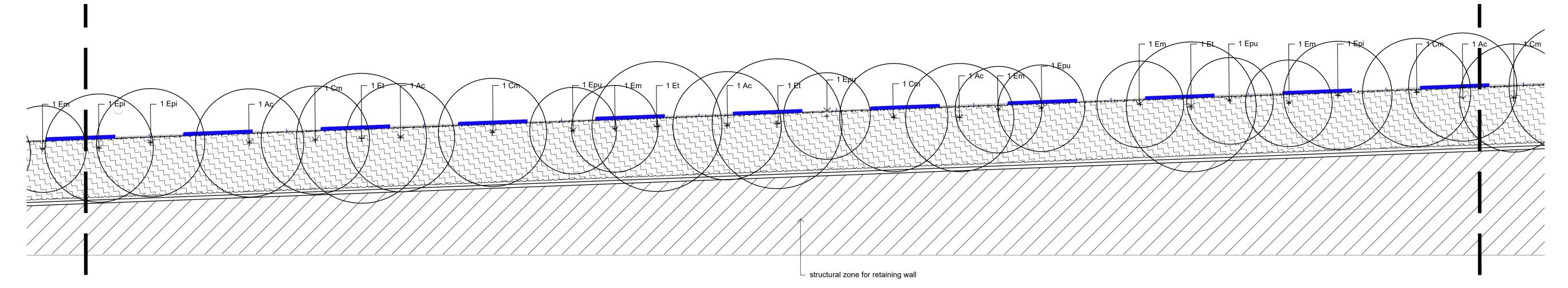
Drawing Name:


Landscape Plan Lot 1

Scale: 1:200 @ A1 Job Number:









 $\textcircled{\sc 0}$ 2016 Site Image (NSW) Pty Ltd ABN 44 801 262 380 as agent for Site Image NSW Partnership. All rights reserved. This drawing is copyright and shall not be reproduced or copied in any form or by any means (graphic, electronic or mechanical including photocopy) without the written permission of Site Image (NSW) Pty Ltd Any license, expressed or implied, to use this document for any purpose what so ever is restricted to the terms of the written agreement between Site Image (NSW) Pty Ltd and the instructing party.

The contractor shall check and verify all work on site (including work by others) before commencing the landscape installation. Any discrepancies are to be reported to the Project Manager or Landscape Architect prior to commencing work. Do not scale this drawing. Any required dimensions not shown shall be referred to the Landscape Architect for confirmation.

<u> </u>	03 Architectura 02 Architectura 01 For Comme Issue Revision Des LEGEND
Lation refer L1-105	
For continu	Client:

RH NM 19.10.2022 05 Architectural Coordination RH NM 13.10.2022 Architectural Coordination 04 03 Architectural Coordination RH NM 26.09.2022 rchitectural Coordination RH NM 31.08.2022 or Comment RH NM 18.08.2022 evision Description Drawn Check Date

ND

- Estate Boundary
 - Lot Boundary

Proposed Trees

Proposed Shrubs and Accents

Proposed Grasses and Groundcovers

Turf

Fence

Concrete Edge

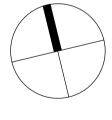
Structural zone for retaining wall

Mulch



Northern Boundary Buffer Planting Matrix Groundcover Planting Matrix

Sandstone Packed Ga Sandstone Packed Gabion Wall



Project: Proposed Industrial Estate Abbotts Road Kemps Creek

Level 1, 3-5 Baptist Street Redfern NSW 2016

Tel: (61 2) 8332 5600 Fax: (61 2) 9698 2877 www.siteimage.com.au Site Image (NSW) Pty Ltd ABN 44 801 262 380

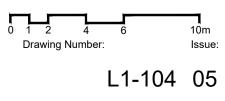


PRELIMINARY

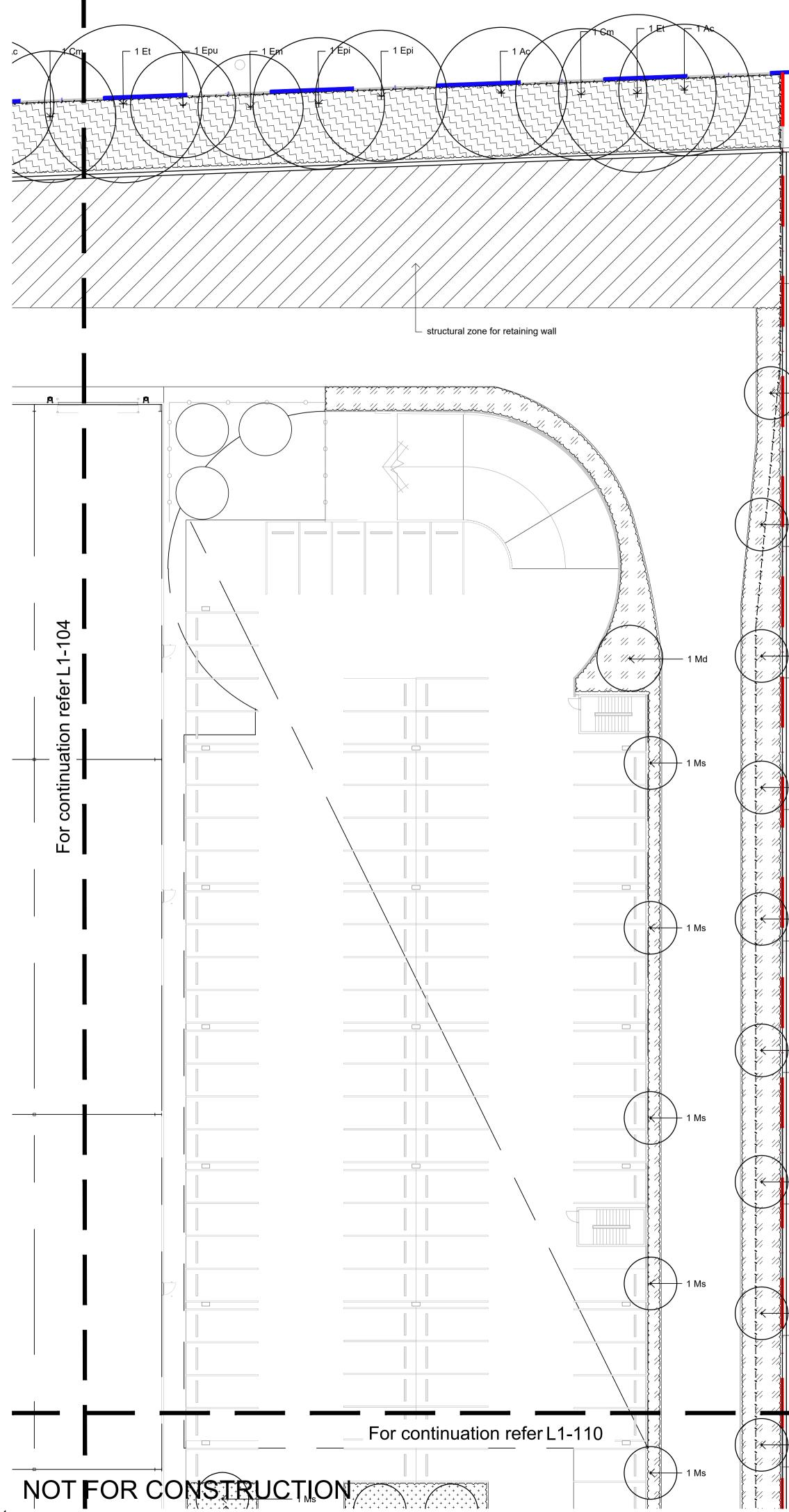
Drawing Name:

Australia

Landscape Plan Lot 1 Scale: 1:200 @ A1 Job Number:



SS20-4546



			_		
) − 1 Ms					
1 Ms					
1 Ms					
1 Ms					
1 Mo					
1 Ms	 	 		 	
1 Ms					
1 Ms					
1 Ms					
_	 _			 	
1 Ms					

 2016 Site Image (NSW) Pty Ltd $\,$ ABN 44 801 262 380 as agent for Site Image NSW Partnership. All rights reserved. This drawing is copyright and shall not be reproduced or copied in any form or by any means (graphic, electronic or mechanical including photocopy) without the written permission of Site Image (NSW) Pty Ltd Any license, expressed or implied, to use this document for any purpose what so ever is restricted to the terms of the written agreement between Site Image (NSW) Pty Ltd and the instructing party.

The contractor shall check and verify all work on site (including work by others) before commencing the landscape installation. Any discrepancies are to be reported to the Project Manager or Landscape Architect prior to commencing work. Do not scale this drawing. Any required dimensions not shown shall be referred to the Landscape Architect for confirmation.

05	Architectural Coordination	RH	NM	19.10.2022
04	Architectural Coordination	RH	NM	13.10.2022
03	Architectural Coordination	RH	NM	26.09.2022
02	Architectural Coordination	RH	NM	31.08.2022
01	For Comment	RH	NM	18.08.2022
Issue	Revision Description	Drawn	Check	Date

LEGEND

Estate Boundary
Lot Boundary
 Proposed Trees
Proposed Shrubs and Accents
Proposed Grasses and Groundcovers
Turf
Fence

Fence

Concrete Edge ========

Structural zone for retaining wall

Mulch

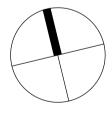


Northern Boundary Buffer Planting Matrix

Groundcover Planting Matrix

Sandstone Packed Gabion Wall

Sandstone Log Wall



Client: ESR

Project: Proposed Industrial Estate Abbotts Road Kemps Creek

Level 1, 3-5 Baptist Street Redfern NSW 2016

Tel: (61 2) 8332 5600 Fax: (61 2) 9698 2877 www.siteimage.com.au Site Image (NSW) Pty Ltd ABN 44 801 262 380



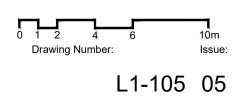
PRELIMINARY

Drawing Name:

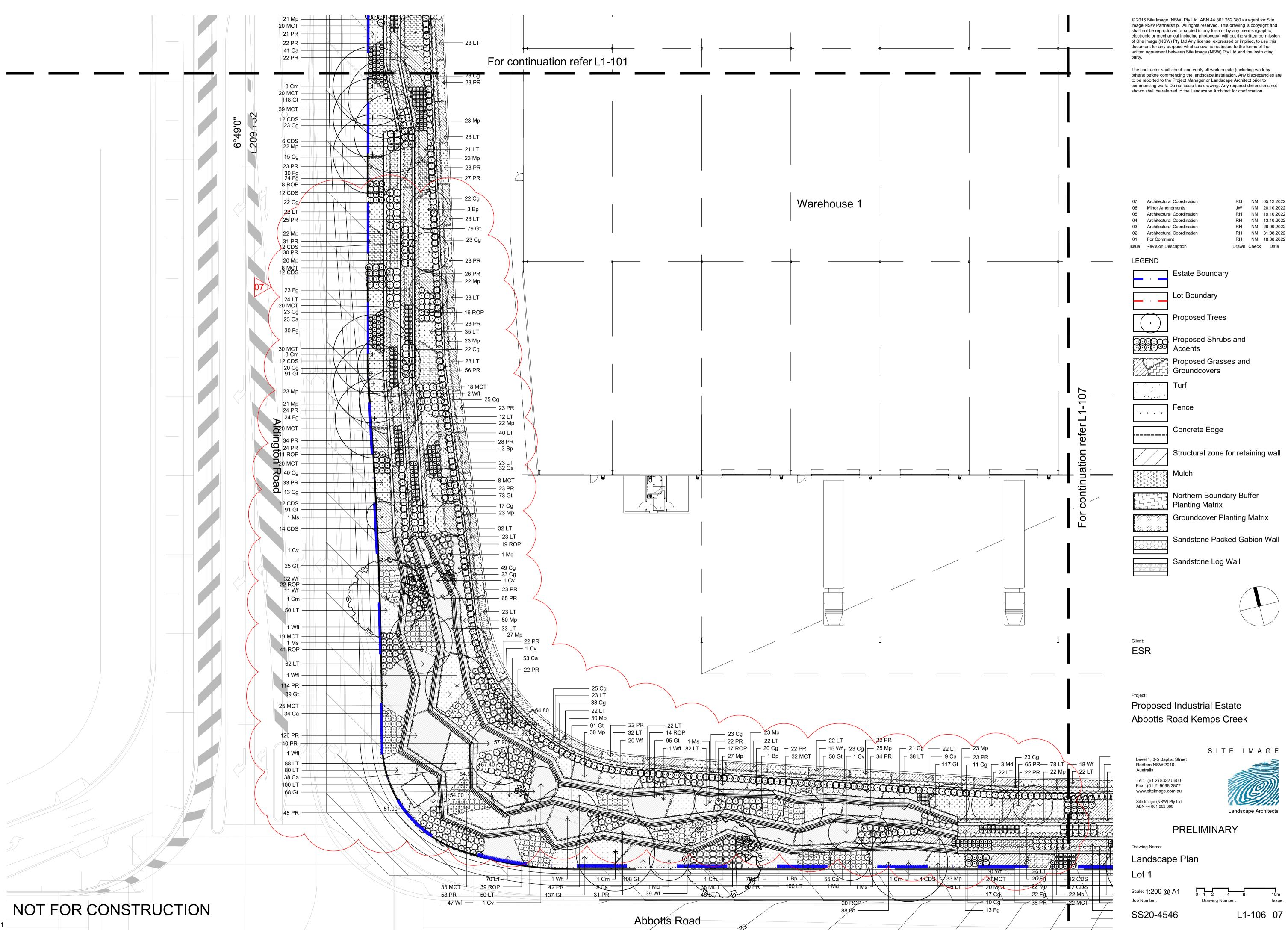
Job Number:

Australia

Landscape Plan Lot 1 Scale: 1:200 @ A1

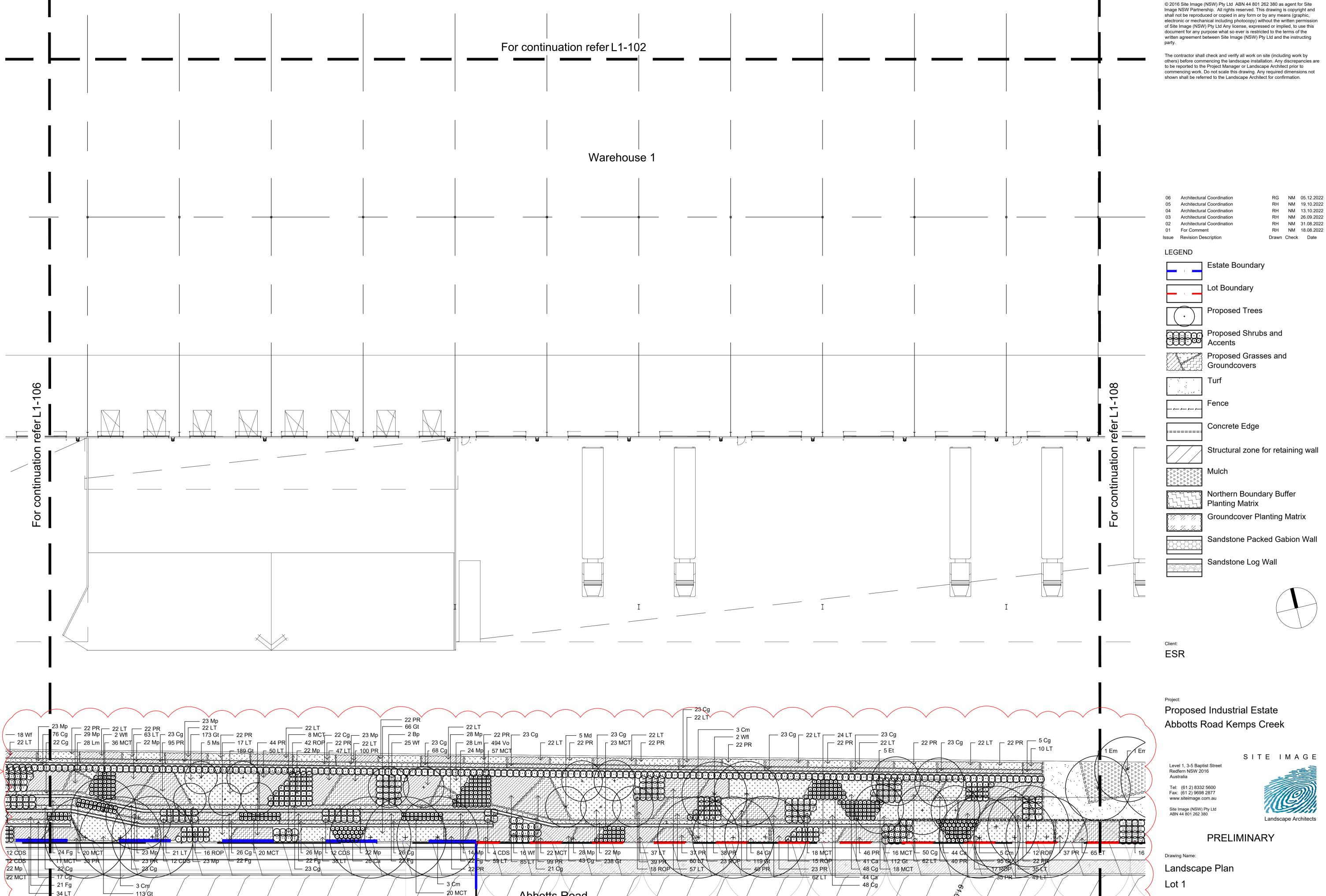


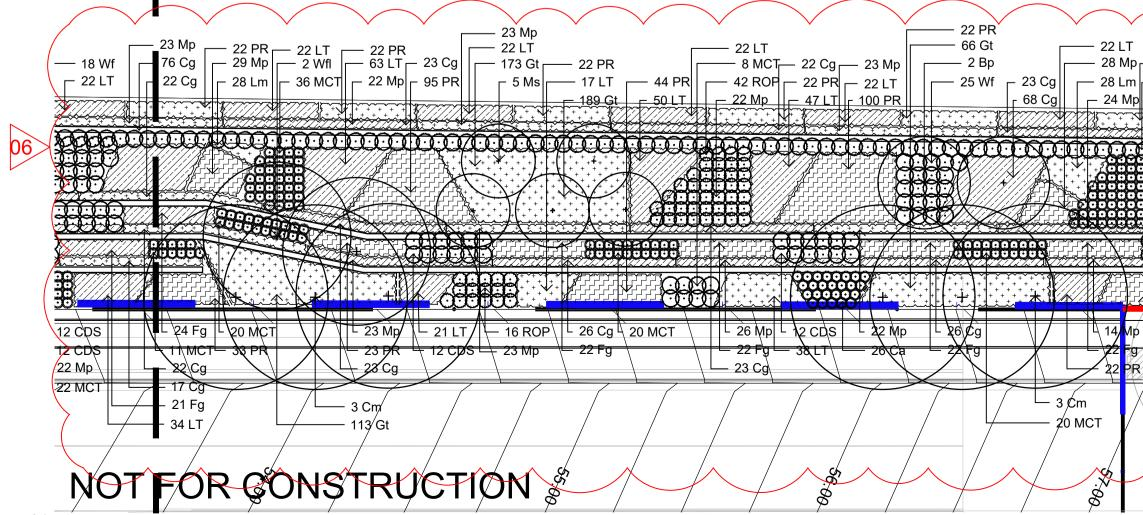
SS20-4546



© 2016 Site Image (NSW) Pty Ltd ABN 44 801 262 380 as agent for Site Image NSW Partnership. All rights reserved. This drawing is copyright and shall not be reproduced or copied in any form or by any means (graphic, electronic or mechanical including photocopy) without the written permission of Site Image (NSW) Pty Ltd Any license, expressed or implied, to use this document for any purpose what so ever is restricted to the terms of the written agreement between Site Image (NSW) Pty Ltd and the instructing

others) before commencing the landscape installation. Any discrepancies are commencing work. Do not scale this drawing. Any required dimensions not






- 22 PR - 23 Cg 5 Md 23 V - 494 Vo 22 LT 22 PR 23 V 57 MCT 22 NCT	-	3 Cm 2 Wfl 22 PR	- 23 Cg - 22 LT - 24 LT - 22 PR 22 PR	23 Cg 	R 23 Cg 22 LT
A CDS - 16 Wf - 22 MCT - 28 Mp - 22 Mp - 35 LT - 85 LT - 99 PR - 43 Cg - 238 G - 21 Cg	37 T - 3 39 PN - 60	A PR - 38PP - 84 Gt 7 LT - 40 PR	\/X/:////X/////////////////////////////	46 PR - 16 MCT - 50 Cg 41 Ca - 112 Gt - 62 L1 48 Cg - 18 MCT	
			62 LT	44 Ca 48 Cg	351

Abbotts Road

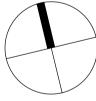
Scale: 1:200 @ A1 Job Number:

0 1 2 Drawing Number: Issue L1-107 06

SS20-4546



© 2016 Site Image (NSW) Pty Ltd ABN 44 801 262 380 as agent for Site Image NSW Partnership. All rights reserved. This drawing is copyright and shall not be reproduced or copied in any form or by any means (graphic, electronic or mechanical including photocopy) without the written permission of Site Image (NSW) Pty Ltd Any license, expressed or implied, to use this document for any purpose what so ever is restricted to the terms of the written agreement between Site Image (NSW) Pty Ltd and the instructing party. The contractor shall check and verify all work on site (including work by others) before commencing the landscape installation. Any discrepancies are to be reported to the Project Manager or Landscape Architect prior to commencing work. Do not scale this drawing. Any required dimensions not shown shall be referred to the Landscape Architect for confirmation. RG NM 05.12.2022 06 Architectural Coordination 05 Architectural Coordination RH NM 19.10.2022 RH NM 13.10.2022 04 Architectural Coordination RH NM 26.09.2022 03 Architectural Coordination 02 Architectural Coordination RH NM 31.08.2022 RH NM 18.08.2022 01 For Comment Issue Revision Description Drawn Check Date LEGEND Estate Boundary Lot Boundary Proposed Trees ٠ Proposed Shrubs and Accents Proposed Grasses and Groundcovers Turf 60 $\overline{}$ Fence $\overline{}$ 1-1-1-1 refer Concrete Edge ======== 9------Structural zone for retaining wall Mulch Northern Boundary Buffer 00 Planting Matrix For Groundcover Planting Matrix Sandstone Packed Gabion Wall Sandstone Log Wall



Client: ESR

Project: Proposed Industrial Estate Abbotts Road Kemps Creek

Level 1, 3-5 Baptist Street Redfern NSW 2016 Australia

Tel: (61 2) 8332 5600 Fax: (61 2) 9698 2877 www.siteimage.com.au Site Image (NSW) Pty Ltd ABN 44 801 262 380 SITE IMAGE

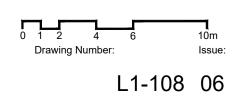
PRELIMINARY

Drawing Name: Landscape Plan

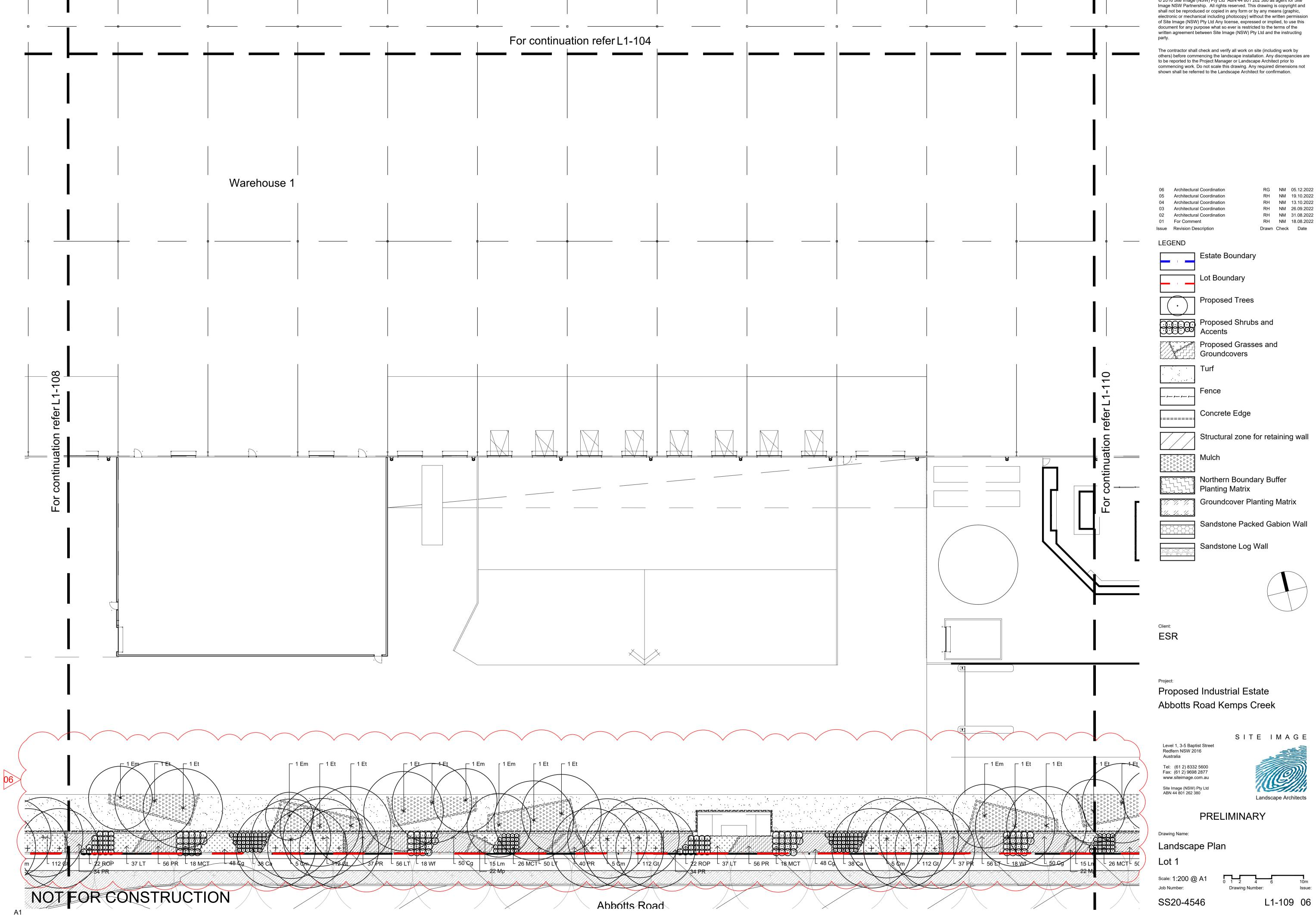
Lot 1

Scale: 1:200 @ A1 Job Number:

SS20-4546

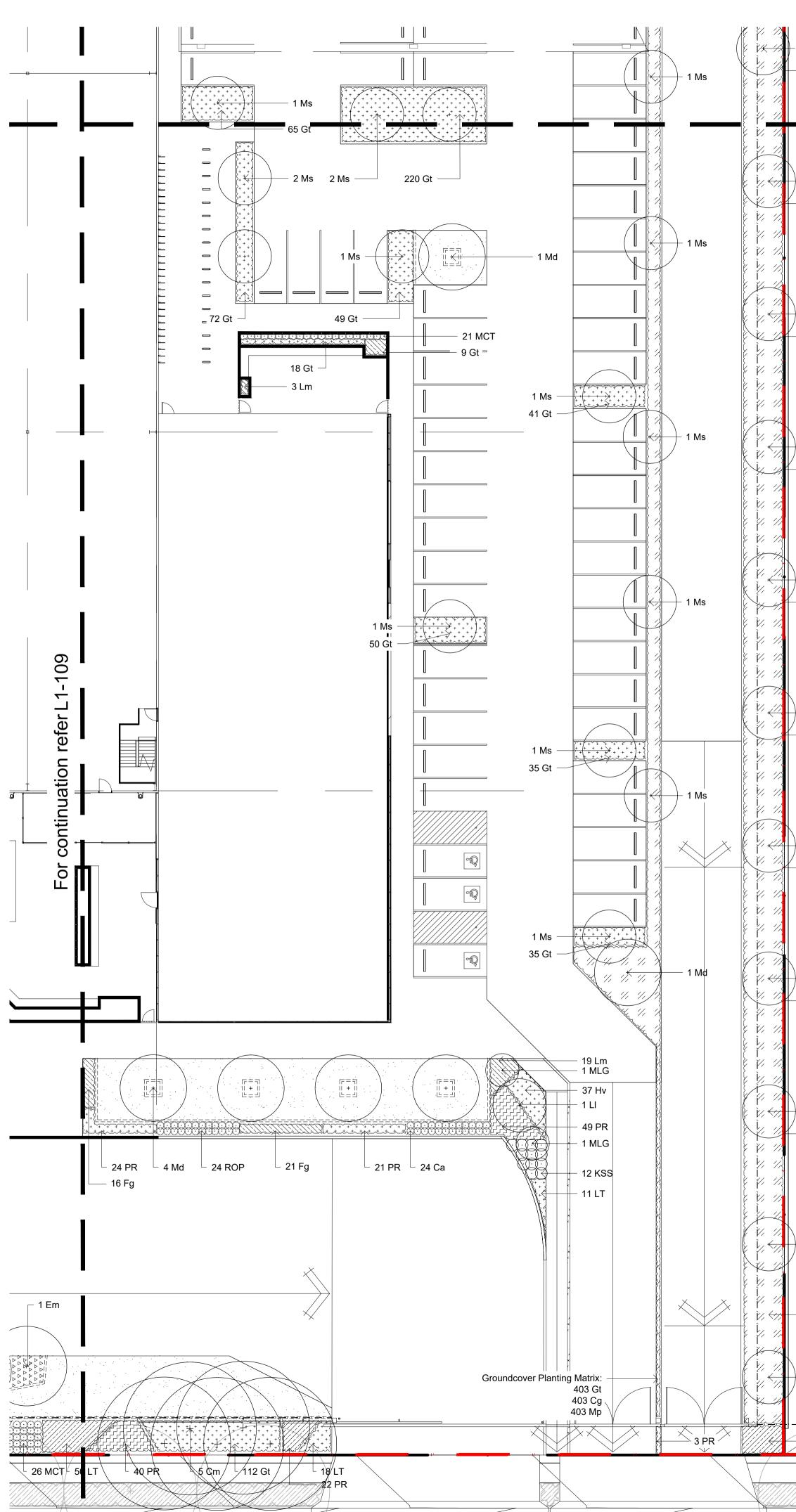


1 Et 1 Em 50 LT 40 PR 5 m 112 m



© 2016 Site Image (NSW) Pty Ltd ABN 44 801 262 380 as agent for Site





1 Ms

For con	itinuation r	efer L1-	105		
- 1 Ms					
- 1 Ms					
- 1 Ms					
- 1 Ms		-			
- 1 Ms					/
- 1 Ms				/	
	_				
- 1 Ms					
- 1 Ms					
- 1 Ms					
			$\left\langle \right\rangle$		
- Groundcover Plan	ting Matrix: 895 Gt 895 Cg 895 Mp				
- 1 Ms					
- 32 LT					
	~				

 $\textcircled{\sc 0}$ 2016 Site Image (NSW) Pty Ltd ABN 44 801 262 380 as agent for Site Image NSW Partnership. All rights reserved. This drawing is copyright and shall not be reproduced or copied in any form or by any means (graphic, electronic or mechanical including photocopy) without the written permission of Site Image (NSW) Pty Ltd Any license, expressed or implied, to use this document for any purpose what so ever is restricted to the terms of the written agreement between Site Image (NSW) Pty Ltd and the instructing party.

The contractor shall check and verify all work on site (including work by others) before commencing the landscape installation. Any discrepancies are to be reported to the Project Manager or Landscape Architect prior to commencing work. Do not scale this drawing. Any required dimensions not shown shall be referred to the Landscape Architect for confirmation.

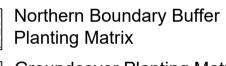
05	Architectural Coordination	RH	NM	19.10.2022
04	Architectural Coordination	RH	NM	13.10.2022
03	Architectural Coordination	RH	NM	26.09.2022
02	Architectural Coordination	RH	NM	31.08.2022
01	For Comment	RH	NM	18.08.2022
Issue	Revision Description	Drawn	Check	Date

LEGEND

	Estate Boundary
	Lot Boundary
•	Proposed Trees
	Proposed Shrubs and Accents
	Proposed Grasses and Groundcovers
	Turf
_ ,_ ,_ ,_ ,_	Fence
	Concrete Edge
	Structural zone for reta
$\begin{smallmatrix} & & & & & & & & & & & & & & & & & & &$	Mulch
	Northern Boundary Buf Planting Matrix

*// * //

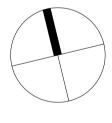
Structural zone for retaining wall



Groundcover Planting Matrix

Sandstone Packed Gabion Wall

Sandstone Log Wall



Client: ESR

Project: Proposed Industrial Estate Abbotts Road Kemps Creek

Level 1, 3-5 Baptist Street Redfern NSW 2016

Australia Tel: (61 2) 8332 5600 Fax: (61 2) 9698 2877 www.siteimage.com.au

Site Image (NSW) Pty Ltd ABN 44 801 262 380



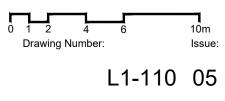
Landscape Architects

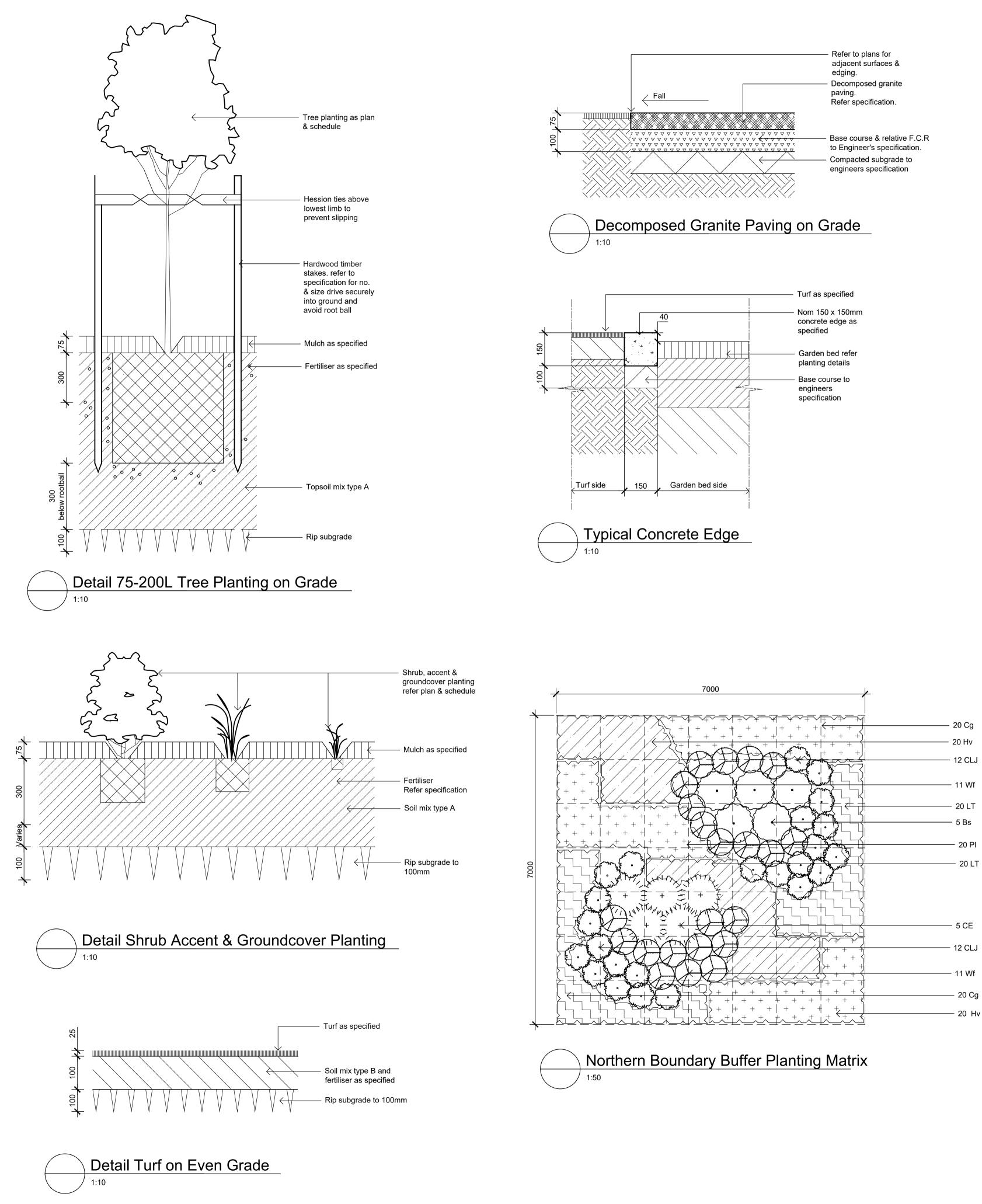
PRELIMINARY

Drawing Name:

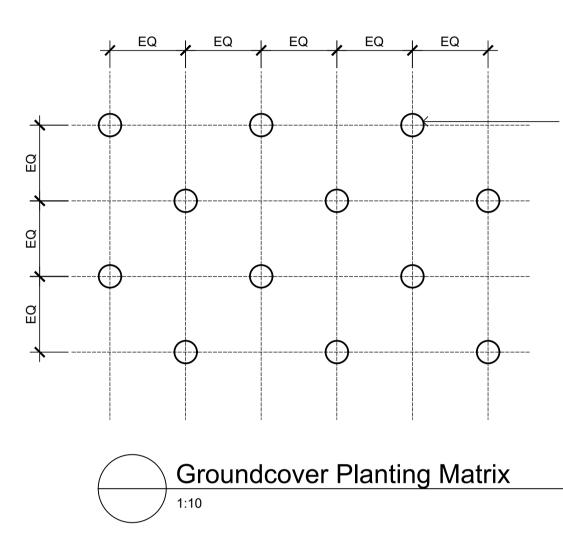
SS20-4546

Landscape Plan Lot 1 Scale: 1:200 @ A1 Job Number:





NOT FOR CONSTRUCTION



© 2016 Site Image (NSW) Pty Ltd ABN 44 801 262 380 as agent for Site Image NSW Partnership. All rights reserved. This drawing is copyright and shall not be reproduced or copied in any form or by any means (graphic, electronic or mechanical including photocopy) without the written permission of Site Image (NSW) Pty Ltd Any license, expressed or implied, to use this document for any purpose what so ever is restricted to the terms of the written agreement between Site Image (NSW) Pty Ltd and the instructing party.

The contractor shall check and verify all work on site (including work by others) before commencing the landscape installation. Any discrepancies are to be reported to the Project Manager or Landscape Architect prior to commencing work. Do not scale this drawing. Any required dimensions not shown shall be referred to the Landscape Architect for confirmation.

01 For Comment Issue Revision Description

RH NM 18.08.2022 Drawn Check Date

Staggered planting setout

Client: ESR

Project: Proposed Industrial Estate Abbotts Road Kemps Creek

SITE IMAGE

Level 1, 3-5 Baptist Street Redfern NSW 2016 Australia

Tel: (61 2) 8332 5600 Fax: (61 2) 9698 2877 www.siteimage.com.au

Site Image (NSW) Pty Ltd ABN 44 801 262 380



PRELIMINARY

Drawing Name:

Landscape Details

Scale: As Shown

Job Number:

Drawing Numbe

SS20-4546

L1-501 01