Metrolink Performance

Network Summary

KeolisAmey Metrolink aim to deliver a reliable service to our customers. We want to share with you how we are performing.

This report covers our four-week period between:

26 July to 22 August 2020

How we performed **Punctuality** Reliability Percentage of planned miles operated Percentage of trams departing less than 2 minutes late 94.0% 98.8% 100% 100% 95% 95% 90% 90% 85% 85% 80% 80% 90.8% 91.0% 96.5% 94.9% 93.5% 97.6% 99.8% 99.6% 99.2% 75% Period 11 Period 12 Period 13 Period 1 Period 2 Period 3 Period 4 Period 5 Period 11 Period 12 Period 13 Period 1 Period 2 Period 3 Period 4 Period 5 (19/20) (19/20) (19/20) (20/21) (20/21) (20/21) (20/21) (20/21) (19/20) (19/20) (19/20) (20/21) (20/21) (20/21) (20/21) (20/21) 91.9% Airport 98.5% Airport Altrincham Altrincham 99.5% 97.9% Ashton 99.1% Ashton 93.1% Burv Burv 99.7% **East Didsbury** East Didsbury 96.9% **Eccles** Oldham & Rochdale Oldham & Rochdale **Trafford Park Line** 98.6% Trafford Park Line 97.7% 85% 90% 75% 80% 85% 90% 95% 100% 75% 100%



Cancellations

Journeys cancelled

0.64% of all planned journeys



Short Journeys

Incomplete journeys

0.33% of all planned journeys

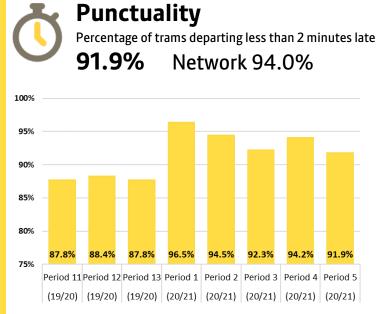
September 2020

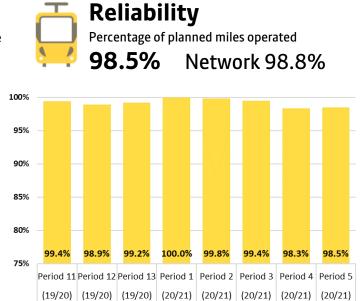




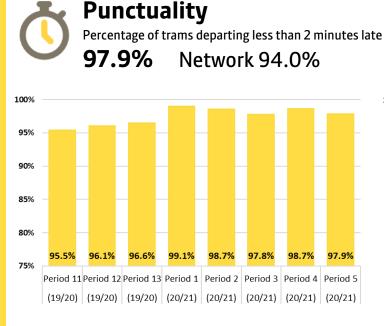
Metrolink Performance

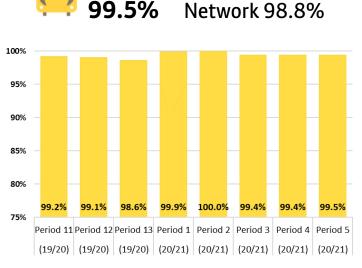
Airport Line





Altrincham Line





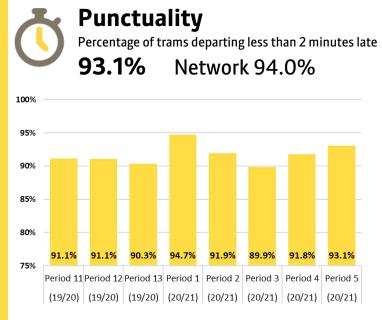
Percentage of planned miles operated

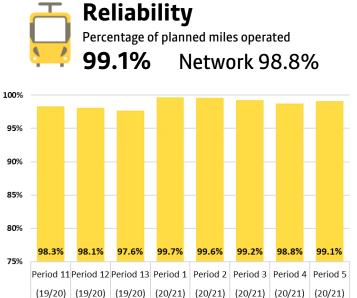
Reliability



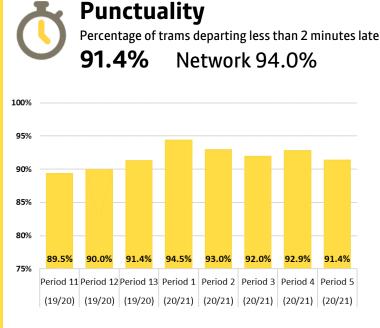


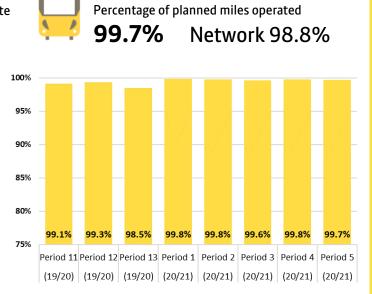
Metrolink PerformanceAshton Line





Bury Line





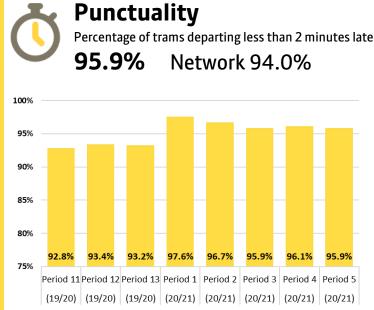
Reliability



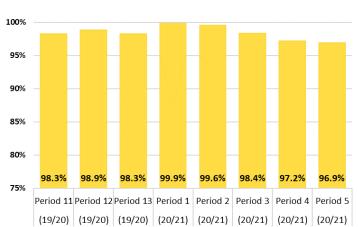


Metrolink Performance

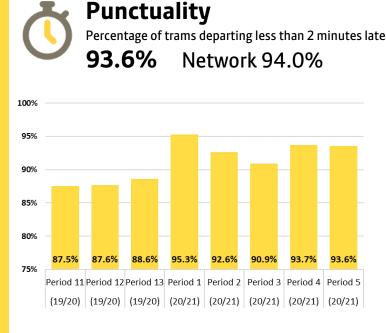
East Didsbury Line



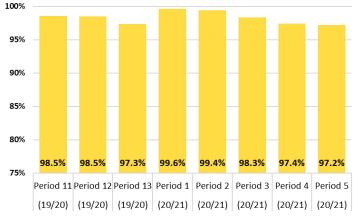




Eccles & Media City Lines



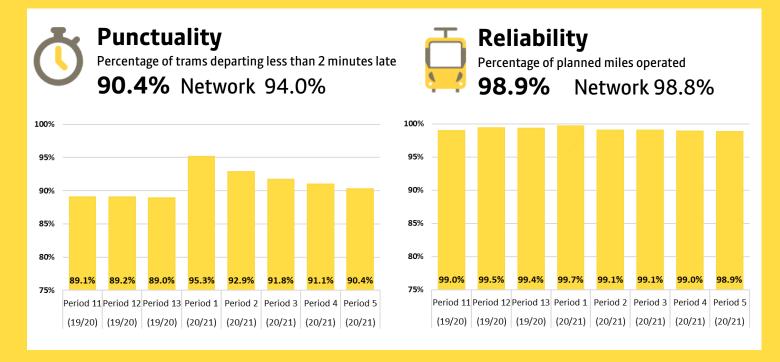








Metrolink Performance Oldham & Rochdale Lines



Trafford Park Line

