



Welcome!

In this pack there are a range of activities to help you learn more about travelling and the transport network.

The activities are aimed at Key Stage 1 Primary School children. But you're never too old to solve a puzzle, design a tram or do a bit of colouring in! Answers can be found at the end of the pack.

We hope you all have fun thinking about different ways to travel, like cycling, walking, driving or catching the bus, train or Metrolink tram.

Please do share your transport art with us @OfficialTfGM on Twitter, Facebook or Instagram.

Future of travel



ŀ	4	οw	do	we	trave	l no	w?
		\mathbf{v}	uv	~~~	LIUVL	LIIV	.

We all travel in different ways, depending on where we live and where we are going.

In Greater Manchester people mainly travel by:













Walking

Cycling

Bus

Metrolink

Train

Car

Think about all the ways that you have travelled and complete the following sentence:


My favourite way to travel is by _______ because _____

Future of travel



How might we travel in the future?

200 years ago, people mainly travelled by horse and cart – this is very different to how people travel now.



The invention of the car meant horses stopped being the main way to travel.

Some travel inventions being tested now are:

- Autonomous cars
 cars which drive themselves
- Elevated cycle paths

 roads just for bikes that are built
- Super trains

 trains which travel four times

 as fast as current trains



© Purdue Research Foundation



© Copenhagenize Design Compa



THINK What do you think life will be like in 200 years? What inventions will have changed about the way we travel? What invention would you like to create?



In the box on the next page draw a picture of how you think we will travel in the future. Remember to give your new way of travelling a name!

Future of travel



y new way of travelling is called:					

Transport activity pack – Key Stage 1 **Create your dream street**



Streets around the world

We all live in different homes, in different sizes, and in different locations.

No matter where we live, when we travel to the shops or the park, we use the streets near our home.

Streets are different not only in Greater Manchester, but around the world! Would you like to live on any of these streets?



Brighton, UK



Bangkok, Thailand



Venice, Italy



San Francisco, USA

If you could create your dream street, what types of thing would you like it to have? Are there things on your current street you would like to keep or change?



THINK about what facilities your dream street would have? What types of noise and smells will your dream street have? How will people move around the street? What transport facilities will the street have?

In the box on the next page draw a picture of your dream street. Remember to give your street a name!

Create your dream street




y dream street is called:					

Transport activity pack – Key Stage 1 **Colour in**



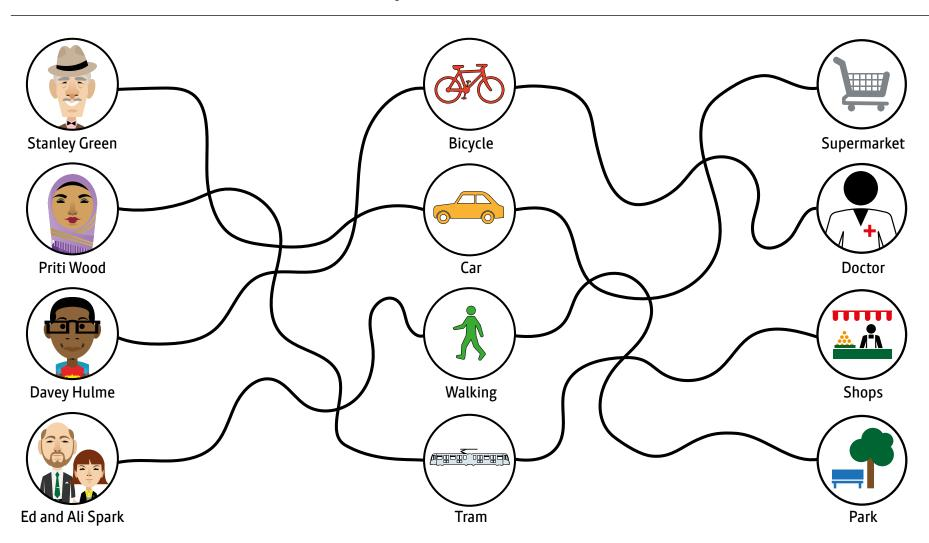
Which colours will you choose to complete this picture?



Transport activity pack – Key Stage 1 **Follow the journey**



Follow the lines to find who went where and write your answers below.



Stanley Green travelled by ______to the _____. Dave Hulme travelled by ______to the _____.


Pritti Wood travelled by ______to the _____. Ed and Ali Spark travelled by ______to the _____.

Transport activity pack – Key Stage 1 **I spy and count**



There are different types of transport in the picture below.

Count how many you find find of each one and write the number in the box on the next sheet.



Transport activity pack – Key Stage 1 **I spy and count**




Count how many you find find of each one and write the number in the box below.

Walking		Single decl	c bus	
Cycling		Double ded	cker bus	
Travel pass		Lorry		
Train		Tram		
Car				

Colour in




Which colours will you choose?



Double decker bus

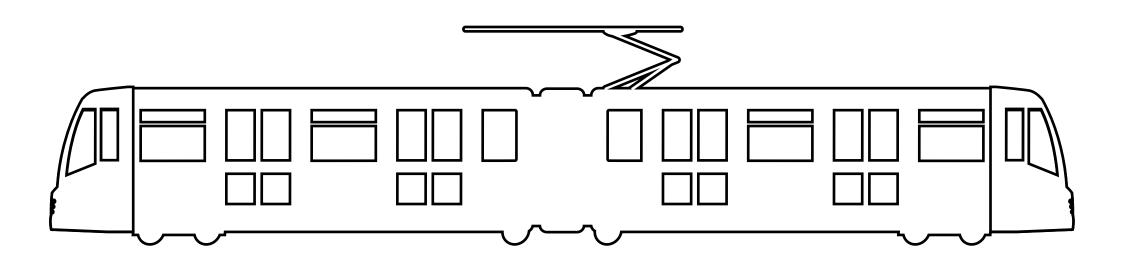
Colour in






Transport activity pack – Key Stage 1 **Colour in**






Colour in






Colour in





Transport activity pack – Key Stage 1 **Colour in**

Transport for Greater Manchester



Walking

Transport activity pack – Key Stage 1 **Word search**



Find all these types of transport in the word search.

|--|

Cycling

Bus

Metrolink

Scooter

Train

Tram

Walking

Ask an adult to time how long it takes. Put your time in here:



٧	Н	В	W	Α	L	K	I	N	G
Т	M	Е	Т	R	0	L	I	N	K
Α	D	X	J	Р	T	R	Α	I	N
S	С	0	0	Т	Ε	R	Ε	С	R
S	S	Х	S	Υ	Υ	Α	Р	Υ	N
Х	I	M	R	W	U	Ε	Е	С	В
В	Q	С	D	F	М	Υ	Т	L	С
Z	W	Н	R	I	Α	I	R	I	Р
В	U	S	S	T	0	Р	Α	N	Α
Z	Υ	R	В	U	S	W	М	G	I

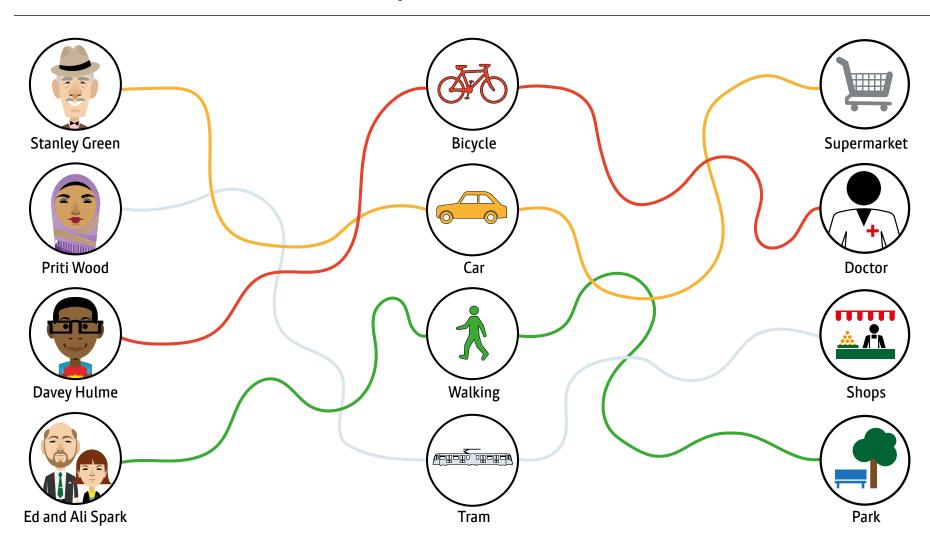


Answers

Transport activity pack – Key Stage 1 **Follow the journey – Answers**



Follow the lines to find who went where and write your answers below.



Stanley Green travelled by <u>car</u> to the <u>supermarket</u>.

Pritti Wood travelled by <u>tram</u> to the <u>shops</u>.

Dave Hulme travelled by <u>bicycle</u> to the <u>doctor</u>.

Ed and Ali Spark travelled by <u>walking</u> to the <u>park</u>

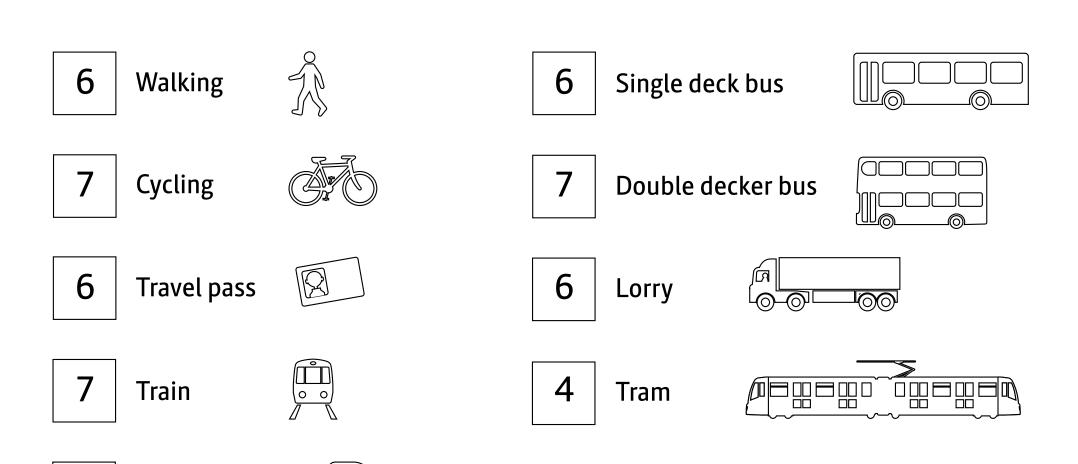
Transport activity pack – Key Stage 1 **I spy and count – Answers**

8

Car



Count how many you find find of each one and write the number in the box below.



Transport activity pack – Key Stage 1 **Word search – Answers**



Find all these types of transport in the word search.

Bus stop

Cycling

Bus

Metrolink

Scooter

Train

Tram

Walking

٧	Н	В	W	Α	L	K		N	G)
Т	M	Е	Т	R	O	L	I	N	$\langle N \rangle$
Α	D	Χ	J	Р	U	R	Α		N)
(\$	С	0	O	Т	E	\mathbb{R}	Е	(J	R
S	S	Χ	S	Υ	Υ	Α	Р	Υ	N
X	I	М	R	W	U	Е	E	С	В
В	Q	С	D	F	М	Υ	\cap	L	C
Z	W	Н	R	I	Α	I	R		Р
B	U	S	S	Τ	0	P	Α	N	Α
Z	Υ	R	B	U	S)	W	M	<u>ര</u>	I