

COVID-19 vaccine stock forecast for 2021 and 2022

Airfinity analysis and forecast

Embargo until Sunday the 5th of September, 2021 at 00:00 BST

Summary version – full report to be released as part Global Media Briefing with IFPMA on Tuesday 7th of September, 2021 at 13:30 BST

Private & Confidential | ©2021 Airfinity Ltd



Q: How many doses in total will be produced by end of year according to your projections?

Airfinity forecasts a total global production of 12.2B doses for 2021 of which 6.5B are Western and 5.7B are Chinese vaccines.

Q: How many doses will the key Western countries have available in stock September?

A: USA, EU, UK and Canada is projected to have a total of 500m doses available end of September including already earmarked donations and 360m excluding already earmarked donations. These numbers exclude Chinese vaccines.

Q: How many doses will the key Western countries have available in stock end of 2021?

A: USA, EU, UK and Canada is projected to have a total of 1.2m doses available end of September (including already earmarked donations) and 1.06B excluding already earmarked donations. These numbers exclude Chinese vaccines.

Q: What vaccine and booster scenario is assumed for availability calculations?

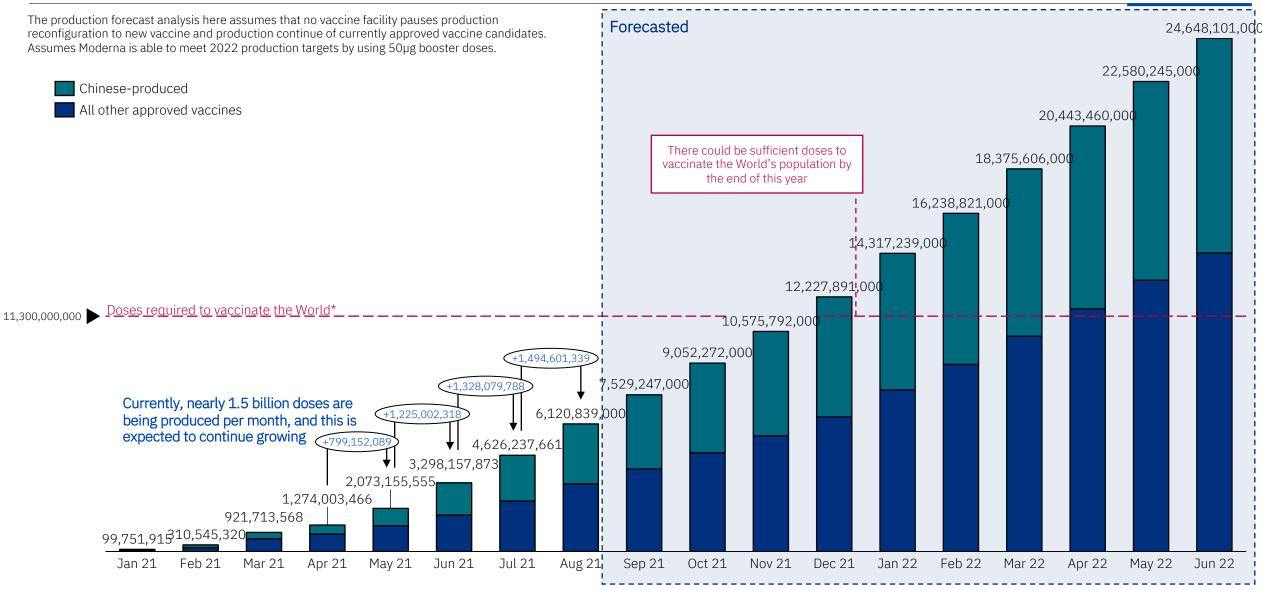
A: We assume that the countries will vaccinate 80% of population over 12 and that boosters will be given to all after 6 months and have similar uptake to observed vaccination uptake. This is a conservative estimate that is likely to overstate actual needs and allows for excess safety stock.

Q: What production assumptions are behind the forecast?

A: We assume steady rate of production based on current factory level outputs. We assume that there will be no shift to next generation vaccines this fall.

Production has scaled quickly and is expected to continue growing

Vaccine production forecast split by Western and Chinese vaccines, showing approved vaccines only +



Forecasted on 24/08/2021

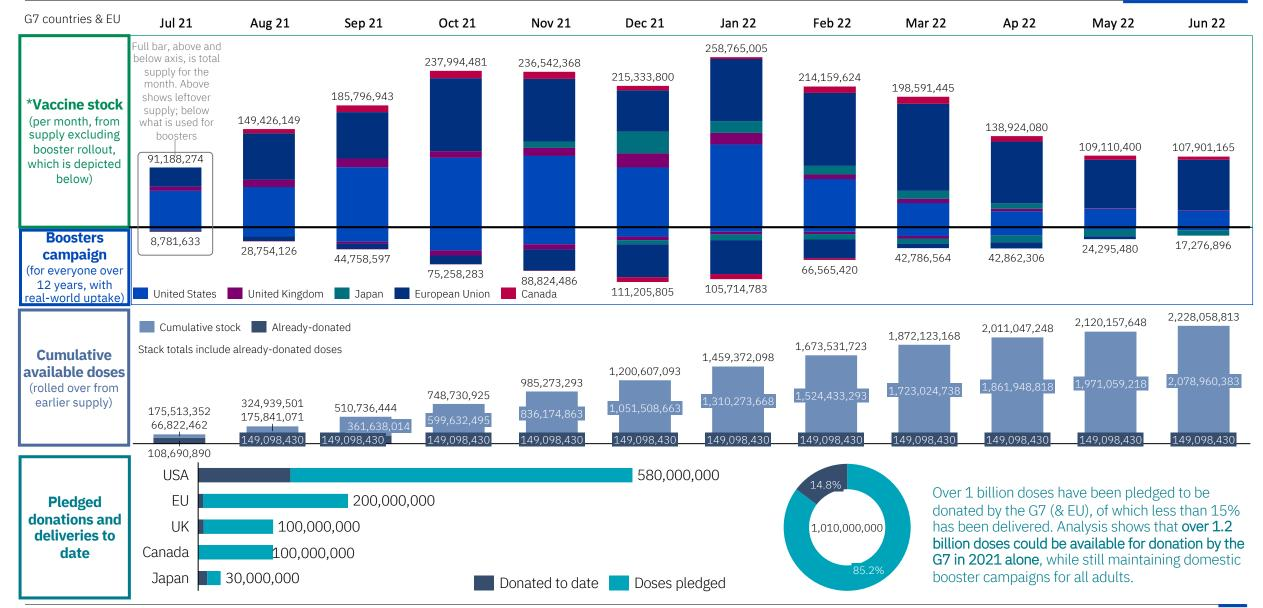
*80% of the population aged 12 and over. Sufficient doses to fully vaccinate population once; excludes the use of any boosters. *only vaccines approved by a regulatory authority are included (and Novavax)



Western countries can provide booster shots and still have more than a 1.2 doses in 2021 to redistribute



Available supply per month, split into booster allocation for eligible and willing adults & teens and remaining supply of +SRA authorised vaccines only



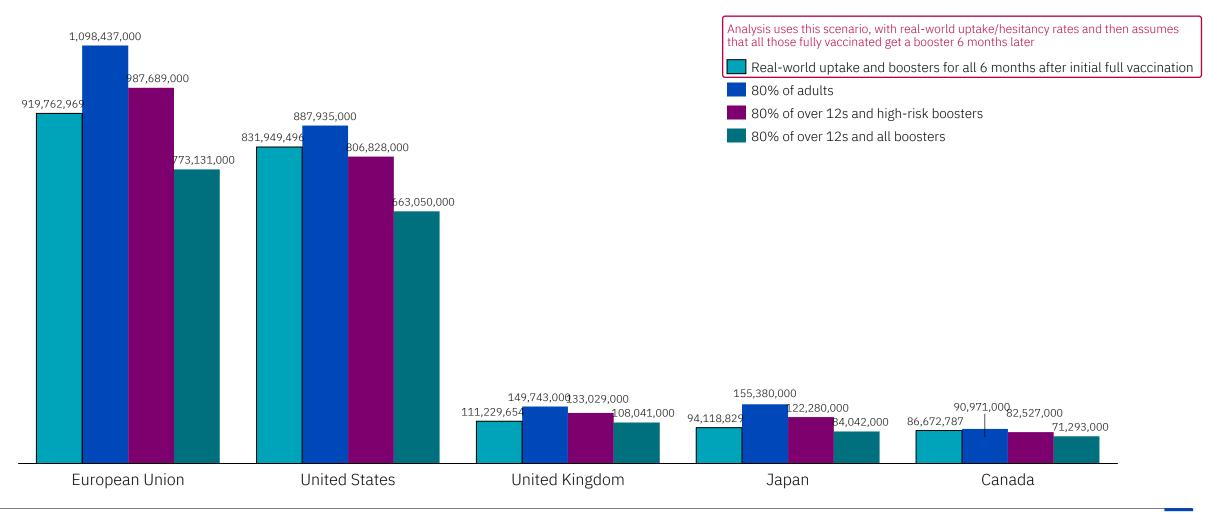
*Vaccine availability analysis is not exclusive of already-pledged doses; this is shown in cumulative stock graph, and is broken down per country in appendix +SRA authorised vaccines only: only vaccines approved by a Stringent Regulatory Authority are included (+ Novavax)

Decisions on boosters impact availability, but all booster scenarios leave high stock levels

Estimated redistribution doses following the vaccination of 80% of adults, teenagers and following boosters up until mid-2022



Available dose for redistribution analysis is calculated using Airfinity supply forecasts to each country, which are based on production scale-up forecasts. Surplus doses scenarios firstly account for initial vaccination campaigns – sufficient doses to fully vaccinate all eligible people – before then accruing supply for boosters, with the remaining supply being counted as available for redistribution. The following scenarios are calculated from supply to mid-2022. The scenarios shows the real-world uptake of vaccines and boosters for all (based on current data) and then compares this against an 80% uptake rate under different vaccination and booster scenarios, to show how many doses could be remaining from agreed supply of approved vaccines.



Updated 25th August

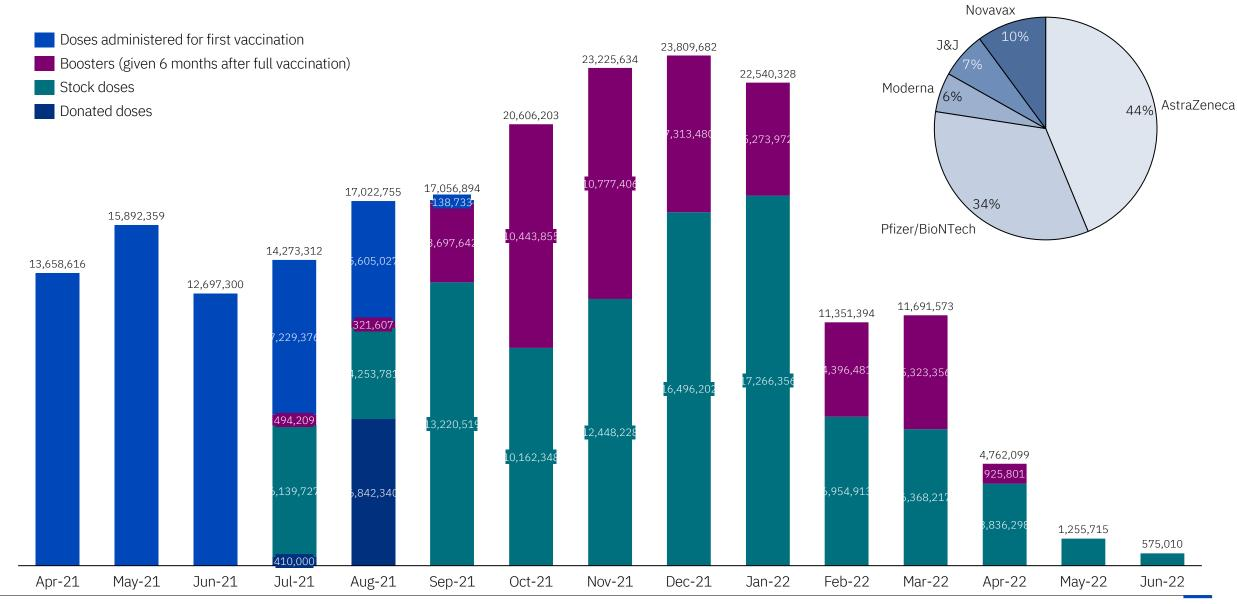


Supporting analysis

Country stock breakdown Which vaccines will be available? Methodology and forecast accuracy Production shifting time to new vaccines Vaccine overview and potential lives saved consideration

UK stock availability forecast assuming boosters given to all adults 6 months following vaccination

UK scenario (in millions of doses) of doses delivered per month show AZ dominate available stock



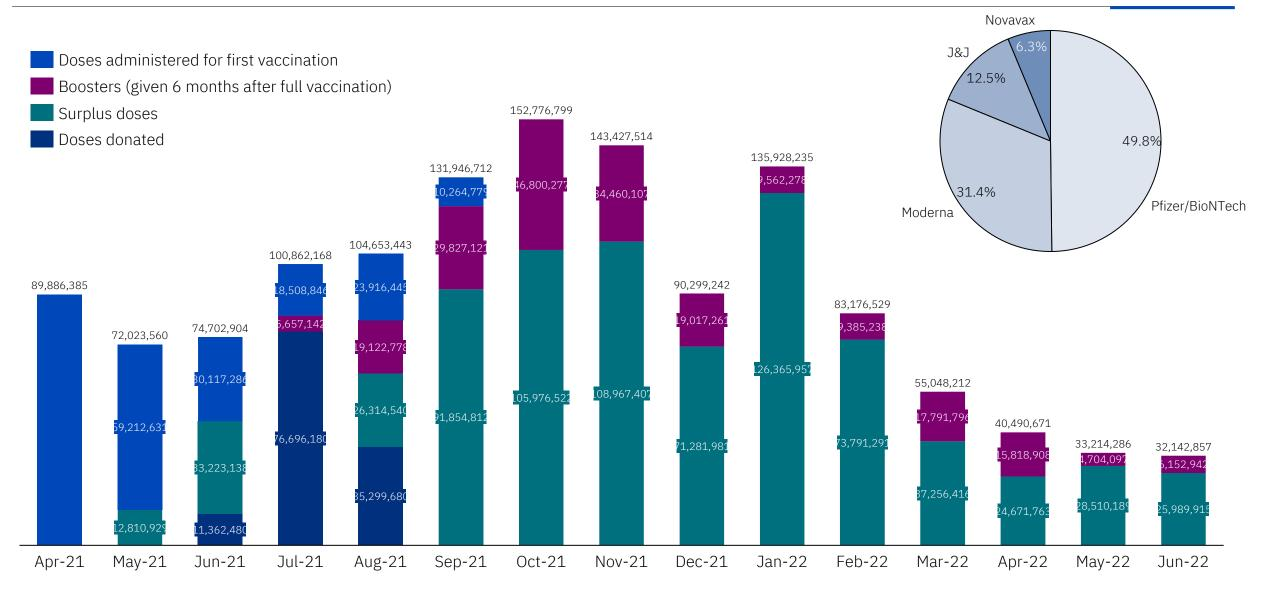
airfini

HOME OF NEW SCI

US stock availability assuming boosters given to all adults 6 months following vaccination

US scenario (in millions of doses) of doses delivered per month show mRNA vaccines dominate the available stock

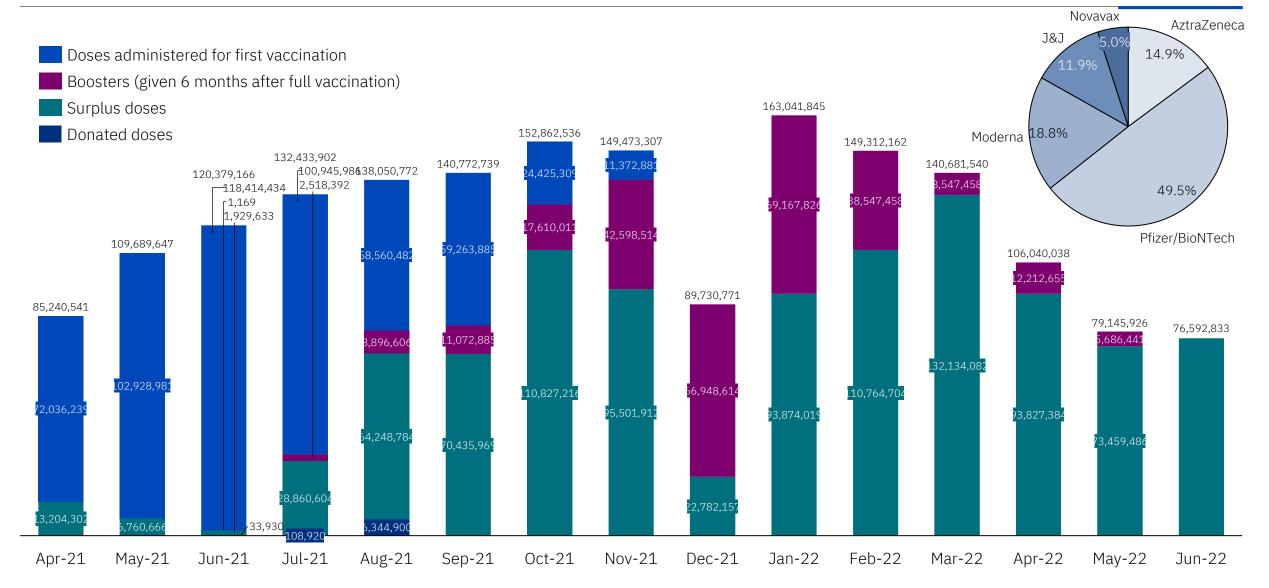




EU stock availability assuming boosters given to all 6 months after vaccination

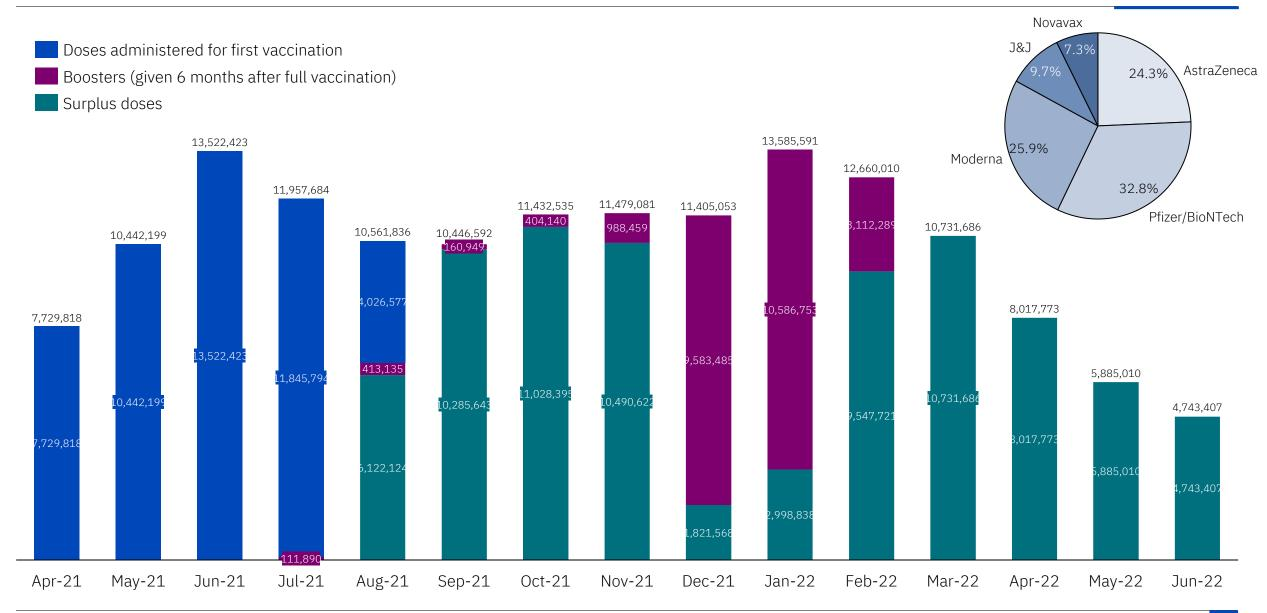
EU scenario (in millions of doses) of doses delivered per month show mRNA, AZ and J&J vaccine availability





Canada stock availability assuming boosters given to all adults 6 months following vaccination

Canada scenario (in millions of doses) of doses delivered per month show stock availability of mRNA and AZ and J&J vaccines

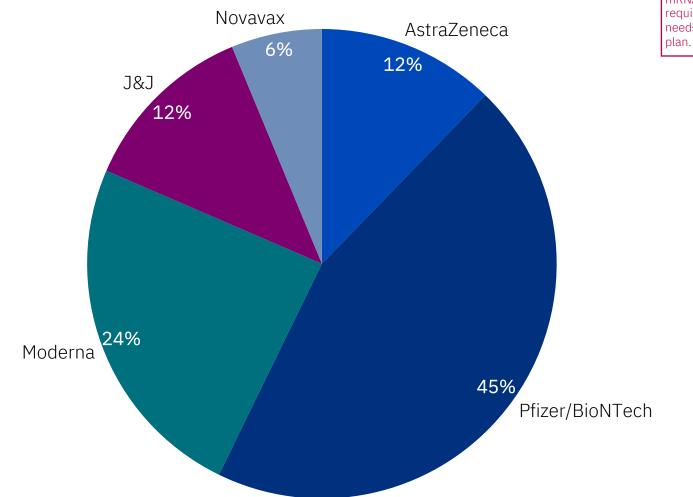


airfinity

HOME OF NEW SCI

The distribution potential mainly consist of mRNA vaccines

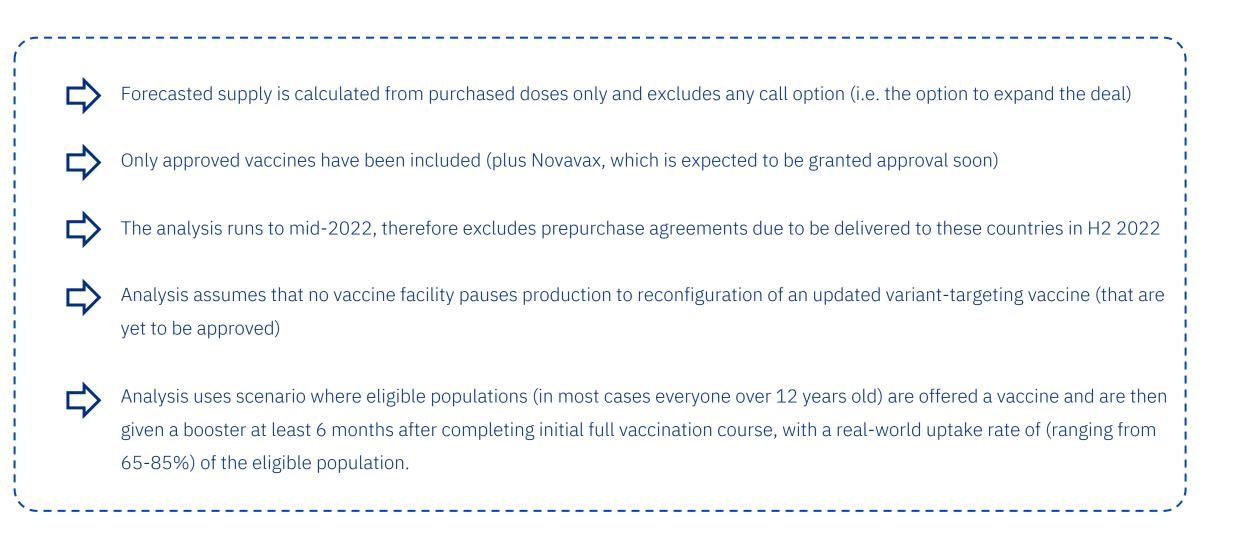
Forecast of available doses split by vaccine*



mRNA vaccines from Moderna and Pfizer/BioNtech require cold storage distribution facilities which needs to be factored in when devising distribution plan.

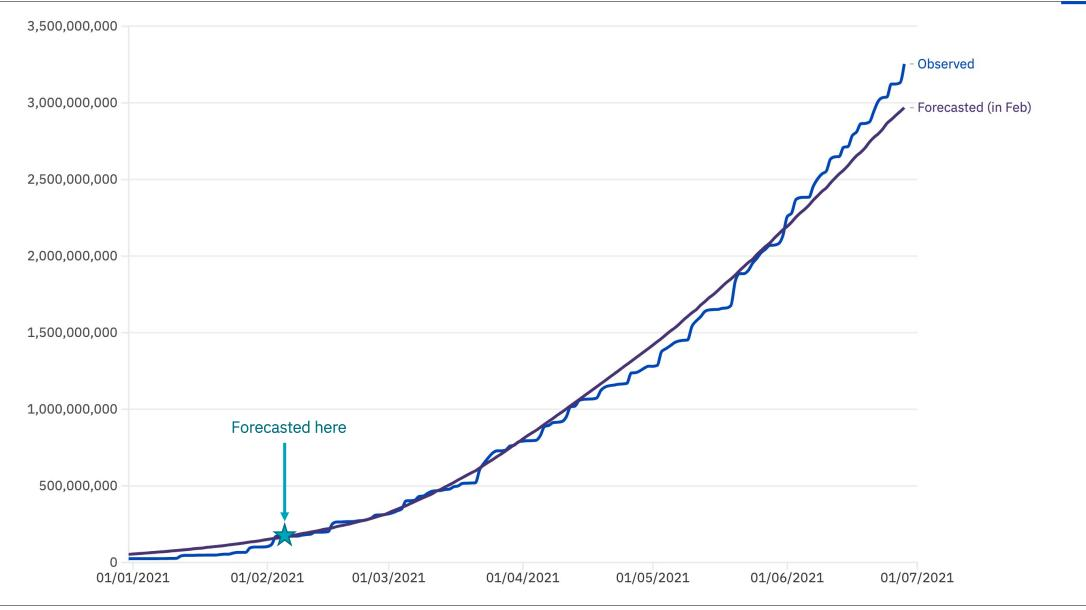






Airfinity forecasts have been realistic to observed production

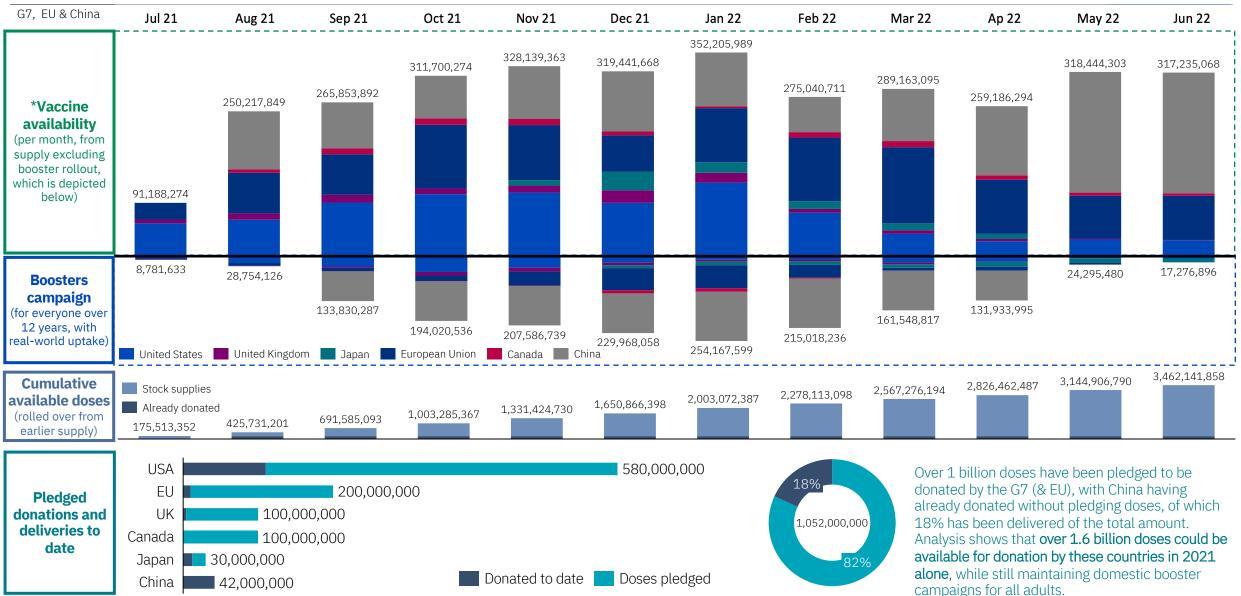
Comparison of Airfinity forecasts (made in early February) vs observed production up until July



Western countries incl. China could provide booster shots & will still have >1.6B in available doses in 2021

HOME OF NEW SCIENCE

Available supply per month, split into booster allocation for all adults & teens and remaining supply of **+SRA authorised vaccines only**



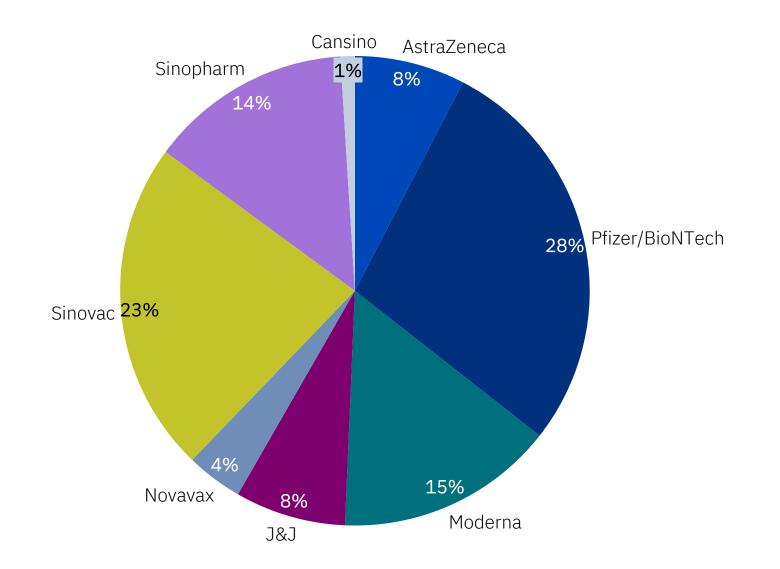
*Redistribution potential analysis is not exclusive of already-pledged doses included (+ Novavax)

+SRA authorised vaccines only: only vaccines approved by a Stringent Regulatory Authority are

The available stock mainly consist of either mRNA vaccine or Chinese-produced



Forecast of available doses split by vaccine*





An analysis of number of doses produced if at maximum capacity in time frame it would take to switch over to a booster dose

Time taken to reconfigure a vaccine against a specific variant or mutation is expected to be between 6-8 weeks for an mRNA candidate and 6 months for a biological candidate.

Reconfiguration time:

	01	02	03	04	05	06	07	80	09	10	11	12	1	3 14	15	16	17	18	19	20	21	22	23	24	25	26	27	28	29	30
mRNA vaccines																														
		6-8 weeks																												
Biological vaccines																														
	es																					Up to 6 months								

Storage temperatures, shelf lives, and efficacies of vaccines to determine suitability for different countries



With current efficacy numbers, a separate analysis by Airfinity shows between 100,000 and 225,000 lives could be saved per 100 million doses donated*

Vaccine	Storage temperature	Shelf life	Non-cold storage shelf life	Efficacy (against symptomatic / mild disease)
Pfizer/BioNTech	-80°C	6 months	Up to 1 month at refrigerator temperatures: 2°C-8°C (36°F-46°F)	88.7%
Moderna	-20°C	7 months	Up to 1 month at refrigerator temperatures: 2°C-8°C (36°F-46°F)	92.2%
AstraZeneca	Refrigerator temperatures: 2°C-8°C (36°F-46°F)	6 months	Up to 6 hours at room temperature 9°C-25°C (47°F-77°F) (once removed from 2-8°C storage)	75%
Novavax	Refrigerator temperatures: 2°C-8°C (36°F-46°F)	6 months	Unknown	80.1%
J&J	Refrigerator temperatures: 2°C-8°C (36°F-46°F)	6 months	Up to 2 hours at room temperature 9°C-25°C (47°F-77°F)	66.9%
Sinopharm	Refrigerator temperatures: 2°C-8°C (36°F-46°F)	24 months	N/A	72.8%
Sinovac	Refrigerator temperatures: 2°C-8°C (36°F-46°F)	12 months	42 days at room temperature 25°C (77°F)	59.2%
Cansino	Refrigerator temperatures: 2°C-8°C (36°F-46°F) or freezer storage at -20°C	12 months	N/A	65.7%
Sputnik-V	-18°C	6 months	Up to 2 months at refrigerator temperatures: 2°C-8°C (36°F-46°F)	91.6

*There are high levels of uncertainty to the numbers of lives saved, with main driver also being infection rates that are difficult to accurately predict. A deep dive can be provided on request.

airfinity

MORE INFORMATION

Press:

Sarah Harper Media and Communications Manager M: +44 (0) 777 365 9099 Sarah@airfinity.com



Copyright notice

All intellectual property rights in this publication and the information published herein are the exclusive property of Airfinity and may only be used under licence from Airfinity. Without limiting the foregoing, by accessing this publication you agree that you will not copy, reproduce, recirculate, distribute or use any part of its contents in any form or for any purpose whatsoever except under valid licence from Airfinity or with explicit consent by Airfinity. Unauthorised distribution is strictly prohibited.

Disclaimer

The data and other information published herein are provided on an "as is basis". Airfinity makes no warranties, express or implied, as to the accuracy, adequacy, timeliness, or completeness of the data or fitness for any particular purpose. Airfinity shall not be liable for any loss, claims or damage arising from any party's reliance on the data and disclaim any and all liability relating to or arising out of use of the data to the full extent permissible by law.



THE WORLD'S TRUSTED COVID-19 PLATFORM

Airfinity is a predictive life science analytics company. Working with some of the world's largest pharma companies, government agencies, corporates and investors, it has established itself as an authoritative provider of new predictive insights and accurate independent information.

Airfinity has built the world's leading COVID-19 science and market intelligence platform.

The company is headquartered in London and partners with organisations worldwide.

Airfinity's COVID-19 data was seen by more than 2 billion people in 2020.

"Airfinity has been instrumental in our country's COVID response" Head of Government Vaccine Task Force

FEATURED IN MORE THAN 200 NEWSPAPERS, JOURNALS AND ON TV NETWORKS WORLDWIDE





nature

FINANCIAL TIMES





NIKKEI

The New York Times





The Washington Post

