Avenir Complete[™]







OPERATIVE FLEXIBILITY SURGICAL EXCELLENCE

The Avenir Complete Hip System is an evolution based on the clinically proven heritage of the Avenir Hip System²⁻⁵. By combining legacy features of the Avenir Hip System with new features, Avenir Complete was designed to deliver greater operative flexibility along with surgical excellence.

The Avenir Complete Hip System offers extensive stem options in an expanded size range with intuitive and precise instrumentation pairing seamlessly into a larger Zimmer Biomet portfolio of acetabular shells and liners.

On the following pages you will discover more about the heritage brought through from the Avenir Hip System, in addition to the new features incorporated to help you achieve surgical excellence.

PROVEN HERITAGE:

BUILT ON THE LEGACY
OF THE AVENIR HIP SYSTEM¹⁻⁵

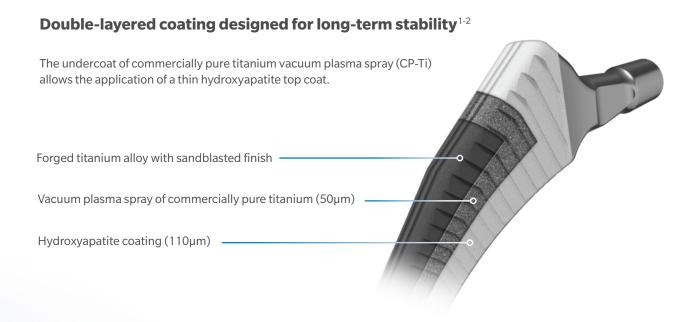
Macro-structure

Designed to facilitate the distribution of loads, increase bone contact surface area and ease insertion of the stem

Cross-Section

Rectangular with smoothed edges designed for rotational stability

Ti-6Al-4V Forged titanium alloy, Protasul*- 64 WF supporting a double layered coating of vacuum plasma sprayed commercially pure titanium under a thin layer of hydroxyapatite Fully Polished Neck Designed to help minimize wear debris 12/14 Taper Compatible with most of the Zimmer Biomet heads and adapters* Proximal Geometry The same as the legacy Avenir Hip System




OPERATIVE FLEXIBILITY

DELIVERED THROUGH AN EXPANDED FEATURE-SET



The length of the Avenir Complete stem has been optimized to facilitate insertion through modern surgical approaches including the muscle sparing anterior approach. The stem length grows in 3mm increments from size to size and ranges from 115mm-151mm measured from the lateral shoulder or 93mm-129mm measured from the medial resection line.



Reduced Distal Geometry

The distal tip of the Avenir Complete stem includes a lateral radius along with a taper in the A/P plane. The reduced distal geometry combined with the optimized length of the stem is intended to address a wide range of femoral morphologies and help avoid distal potting.



Extensive Options

The Avenir Complete Hip System includes collared and collarless versions available in standard offset, high offset and coxa vara providing surgical options to best match patient anatomies.

Expanded Size Range

The Avenir Complete System features 13 standard and high offset sizes as well as 12 coxa vara sizes to accommodate a wide range of patient anatomies. The wide size range along with small growth increments between sizes helps ensure proper fit within the femur.

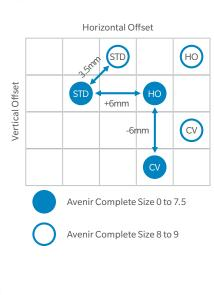
Simple Offset System

Tissue tensioning is achieved through a simple 6mm offset system. The standard and high offset versions maintain a constant 135° neck angle. The high offset stem is lateralized by +6mm versus the standard offset stem increasing tissue tension without affecting leg length. The coxa vara neck angle is 126.5° and vertical offset is reduced by -6mm versus the high offset stem.

High-Offset Standard Coxa Vara


Neck Length

Neck length remains constant from sizes 0-7.5 and increases by 3.5mm for the three largest sizes (8-9). This provides a uniform system where sizes 0-7.5 can achieve a short neck length while providing additional neck length where needed in the largest sizes.



SURGICAL EXCELLENCE:

FOSTERING OPERATING ROOM EFFICIENCY, REPRODUCIBLE SURGICAL TECHNIQUE, TOGETHER WITH FACILITATING ACCURATE AND PRECISE STEM SEATING.



Streamlined Instrumentation

The Avenir Complete Hip System incorporates streamlined instrumentation with a broach only surgical technique designed to help maximize operating room efficiencies.

All instrumentation needed to implant the core size range (0-7.5) is contained in a single instrument tray. Various broach handles are available to accommodate modern surgical approaches including the muscle sparing anterior approach.



Intuitive and Reproducible

Following its legacy, the Avenir Complete Hip System instrumentation was designed to facilitate precise, balanced and intuitive femoral preparation to address the risk of subsidence and foster long-term stability¹⁻² while offering surgeons a straightforward operative technique.

PERSONALIZED:

TRANSFORMING THE PRIMARY CARE EPISODE STARTS ONE PATIENT AT A TIME



From implants to instruments, surgical systems and support services, each piece of the Zimmer Biomet portfolio has been designed to address the distinct needs of individual patients, while simplifying the surgical work-flow.

The Avenir Complete Hip System together with the G7® Acetabular System pairs a comprehensive offering of stems, shells and liners (including Dual Mobility) with streamlined instrumentation designed to meet distinct patient needs, to simplify the surgical work-flow and maximize hospital and operating room efficiencies.



References

- 7A* ODEP Rating. Latest ODEP ratings can be found at www.odep. org.uk
- 2. Boisgard S, Brientini J, et al. 7-year Results of Primary Total Hip Arthroplasty with the Uncemented Avenir Stem. Hip International 2018: 1-6. https://doi.org/10.1177/1120700018810211
- Australian Orthopaedic Association National Joint Replacement Registry (AOANJRR). 2018 Annual Report. https://aoanjrr.sahmri. com/ (accessed 21 March 2019).
- 4. Endoprothesen Register Deutschland (EPRD). Annual Report, 2017. https://www.eprd.de/de/ (accessed 21 March 2019).
- NZ Joint Registry, New Zealand Orthopaedic Association. NZJR 19 Year Report Jan 1999 to Dec 2017. https://nzoa.org.nz/nzoa-joint-registry (accessed 21 March 2019).

All content herein is protected by copyright, trademarks and other intellectual property rights, as applicable, owned by or licensed to Zimmer Biomet or its affiliates unless otherwise indicated, and must not be redistributed, duplicated or disclosed, in whole or in part, without the express written consent of Zimmer Biomet.

This material is intended for health care professionals. Distribution to any other recipient is prohibited.

For indications, contraindications, warnings, precautions, potential adverse effects and patient counseling information, see the package insert or contact your local representative; visit www.zimmerbiomet.com for additional product information.

Caution: Federal (USA) law restricts this device to sale by or on the order of a physician. Rx only.

Check for country product clearance and reference product specific instructions for use. Document not for distribution in France. Not intended for surgeons practicing medicine in France.

©2019 Zimmer Biomet





Legal Manufacturer Zimmer, Inc.

1800 W. Center Street Warsaw Indiana 46580 USA

Telephone +1 (574) 267-6131