



General overview

Emerging markets roar back

MULTI ASSET	1mo	3mo	YTD	1YR	3YR	5YR
Emerging Markets (LC)	11.7%	-1. <mark>5</mark> %	- 13.8%	12.5%	2.7%	2.2%
Emerging Markets (UH, EUR)	10.2%	-4.1 %	- 10.5%	9.7%	2.5%	2.5%
Gold (USD)	6.8%	2.1%	4.7%	-1.9%	4.6%	5.4%
MSO World local currency	5.7 %	3.8%	- 11.5%	8.0%	8.4%	8.2%
MSO World (H, EUR)	5 .4%	3.0%	- 13.4%	- 10.0%	6.8%	6.4%
Gobal real estate (UH, EUR)	4.2%	-6.3 %	- 14.9%	<mark>-</mark> 10.0%	0.3%	4.0%
Gobal investment grade bonds (H, EUR)	4.0%	-1. <mark>8</mark> %	- 15.6%	-15.7%	-4.0%	-1.3%
Gobal high yield (H, EUR)	3 .9%	0.6%	- 13.2%	11.9%	-2.2%	-1.0%
EMD hard currency (UH, EUR)	2.7%	-2. <mark>2</mark> %	- 8.9%	8.8%	-2.1%	1.7%
MSQ World (UH, EUR)	2.7 %	1.5%	- 5.6%	2.6%	10.0%	10.5%
EMD local currency (UH, EUR)	2 .5%	-1. <mark>8</mark> %	3.1%	3.0%	-2.3%	1.3%
Gobal inflation-linked bonds (H, EUR)	2.5%	-4.2 %	- 16.8%	18.3%	-2.3%	-0.6%
Gobal Gov Bonds (H, EUR)	1.8%	-2. <mark>1</mark> %	- 12.3%	13.1%	-4.0%	-1.5%
Cash (EUR)	0.1%	0.2%	-0.1%	-0.1%	-0.4%	-0.4%
Oil Index (USD)	-5.6%	-6.5 %	27 .8%	45.7 %	-3.0%	-1.6%
GSCI Commodities (USD)	5.6%	- 5.6%	41.1%	50.3%	16.1%	10.9%

The Fed sounded more dovish in November as the US central bank seemed to start to acknowledge the cumulative lagged impact of the recent tightening of its inflation and growth objectives. Other central banks around the world have also shown more reluctance to keep their aggressive tightening pace. A speech by Fed Chairman Powell indicated that Fed rates likely were ending up "somewhat" above the 4.6% FOMC projection made in September, also hinting at a slower rate-setting pace from December onwards. However, central banks in developed economies remain very much data dependent, and Powell also later reiterated the policy goal not to overtighten monetary policy in order to prevent a steep rate-cutting cycle.

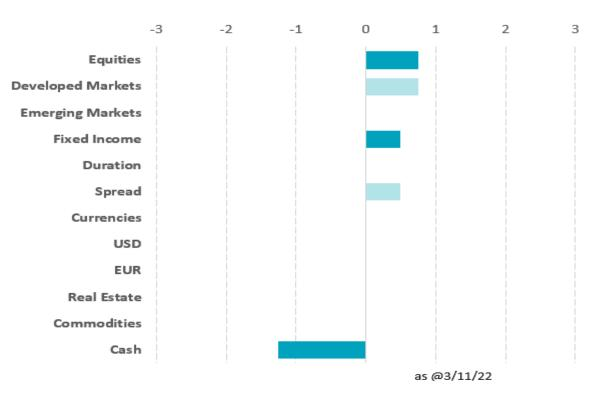
In China, investors clearly jumped on the 'end of zero Covid policy' bandwagon and the easing of the Chinese real estate crackdown. Emerging market equities in local currency surged 11.7% in November, spurred on by Chinese equities (+29.%). All assets were lifted by the anticipation of a more measured pace of future tightening by central banks. Commodity prices declined by 5.6% in November. Within fixed income, yields compressed across the board, with the exception of Japanese government bonds. Strong market appetite was visible for European credit (high yield Europe gained 3.6%) and US investment grade (+5.2%, unhedged in USD). In currencies, the Brazilian real was the largest mover against the euro, losing 5.5% in November.

Source: Robeco, Bloomberg

Multi asset views

Sustainable multi asset views

Active Positions (Risk Units)



What we are witnessing today in our view is a countertrend rally that only corroborates with the historical evidence of a prolonged bear market. We have been benefitting from this by being overweight equities and high yield, as we believe that investors were excessively bearish in October, with a lot of cash standing on the sidelines. At the time of writing, momentum and seasonality are still supportive to seeing some further gains in the equity market towards the year end. The turn in Chinese policy towards Covid might continue to support markets, as well as a weakening dollar bull market. The economic outlook for China could brighten in H1 2023 against the prospect of the end of the zero Covid policy by Q2 2023 (or earlier) and cheap Russian energy imports. Further down the road, the economic upside seems capped by a more measured domestic credit impulse, wary domestic consumers and a US economy that is more likely to enter a recession by H2 2023.

We maintain a modest risk-on stance towards the year-end, with an overweight in equities and high yield. A tactical overweight in bond duration also added alpha, although profits have now been taken from this position. With core inflation still well above target in the first half of 2023, the peak in yields and the dollar that we envisage might be further out, especially if the energy crisis lingers. We think a hard landing will take the sting out of inflation and Fed futures in December 2023 will be below their current pricing of 4.75%.

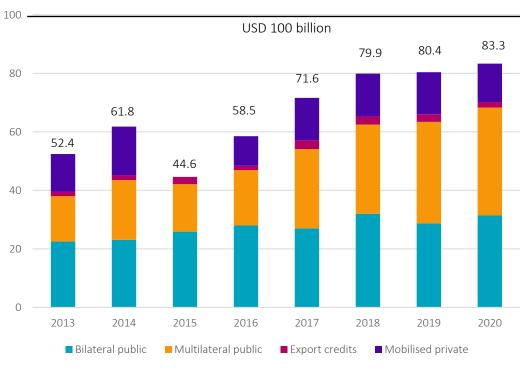
Source: Refinitiv Datastream, Robeco

Theme of the month

COP27: A few wins have been claimed

Many leaders around the world have stressed the urgency of delivering on commitments to tackle climate change during this year's COP27, and although results have fallen short of any significant progress, there have been a few wins claimed along the process. On the one hand, not much was achieved on commitments around reducing carbon emissions. Based on the latest climate action tracker published in November, only 29 countries have submitted NDCs (nationally determined contributions) updates in 2022, with five countries indicating stronger targets. On the other hand, there was recognition that developing countries need larger financing flows to tackle climate change, given that historically these have fallen short of the previously stated target of USD 100 billion per year (OECD). To that end, the decision to establish a dedicated fund to address the 'loss and damage' compensation for countries that have suffered and are likely to suffer climate disasters highlights good progress on supporting less-developed countries that bear the brunt of climate change.

Climate finance for developing countries

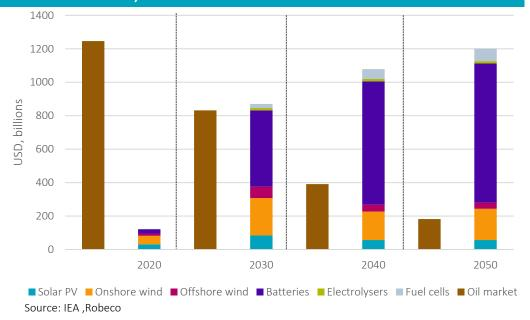


Source: OECD (2022)

In a similar vein, the USD 20 billion support package for Indonesia over the next three to five years, led by the Just Energy Transition Partnership, could set the scene of how private and public sector commitments could work towards supporting countries to cut emissions and transition from coal to renewable alternatives in line with their stated policies on achieving carbon neutrality. This could pave the way for similar initiatives that could work alongside a growing ESG debt market to finance the transition.

Theme of the month

Estimated market sizes of oil and selected clean energy technology equipment in the Net Zero Scenario, 2020-2050



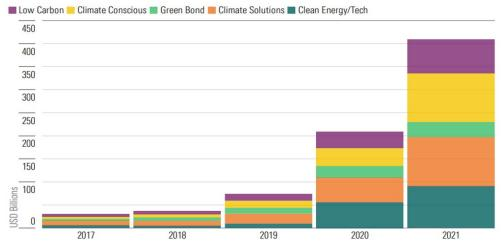
Faster adoption of renewables technologies needed to support future emission cuts

In the short term, the biggest challenge for developed markets is adjusting to the shift from energy transition to energy security, as high inflation rates have dominated the policy agenda, especially in Europe where the impact of the Ukraine-Russian war has been more pronounced. Plans to expand LNG capacity as a substitute to the lost Russian gas supply are viewed as incompatible with meeting 1.5°C, according to the IEA's net zero 2050 scenario. Countries will need to deliver more on the policy front and support the faster adoption of renewable initiatives in areas like clean energy and electric vehicles as a balancing factor to deliver the required emission cuts. For now, initiatives like the IRA (inflation reduction act), the Fit for 55 package and the REPowerEU plan set good examples for policymakers to tackle some of the short-term challenges that help accelerate the transition towards a cleaner energy mix.

Mitigating climate change through reducing carbon emissions will need coordination at a global level. Political pathways and investments in new technologies along with changing corporate and consumer behaviour will create opportunities for investors to participate in the transition. The recent energy crisis has accelerated commitments to renewable energy generation and renewable technologies which are becoming more cost competitive. According to IEA, the estimated market size of clean tech is expected to grow to USD 870 billion by 2030 under the net zero scenario. Growth in wind and solar is expected to average more than 10% per year over the next decade, whilst the size of the batteries market is estimated to grow at a 33% annualized rate. Geographically, North America and Asia Pacific are leading the way, but the recent geopolitical events in Europe have shifted the focus towards a faster development of green technologies there too.

Theme of the month

Assets in funds financing the energy transition have grown significantly



Source: Morningstar Direct. Morningstar Research. Data as of December 2021.

Risks and opportunities on the path to net zero

Against this backdrop, asset flows into funds with climate-related mandates have grown substantially, reaching USD 408 billion at the end of 2021 (Morningstar), with almost half of the AUM in climate solutions and energy/tech funds. These offer higher exposure to companies that are developing solutions to help reduce carbon emissions, or indeed invest directly in the renewable space like wind and solar, energy storage (batteries), and electric vehicle technologies. Those themes have exhibited good long-term performance. with 10-year annualised returns (as at end November) ranging between 10% and 16%, compared to 10% for the Global Equity index. Higher valuation multiples at segments of the renewable energy space could pose concerns for investors in the short term, but the expected structural growth on offer should be supported by regulatory forces and the need for a more diversified energy supply ecosystem.

Similarly, and despite the challenging market environment, the sustainable debt market has grown to USD 4.5 trillion as at Q3 2022 (IIF data), with emerging and frontier markets making up USD 624 billion. Green bonds which finance positive environmental impact projects constitute USD 1.6 trillion, or approximately 0.5% of the total global bond market universe. Although the composition of the market is tilted towards European issuers and higher exposure to corporate bonds relative to the traditional Global Aggregate Fixed Income Index, a recent survey by the World Bank indicates growing appetite for issuance of sovereign green bonds by emerging markets looking to finance climate action. The main impediments have been the lack of frameworks and a better understanding of the market structure, demand and pricing. On the other side, liquidity considerations, benchmarking the yield curve and best practices are top on investors minds when looking to mobilise private capital towards financing the transition in less-developed countries.

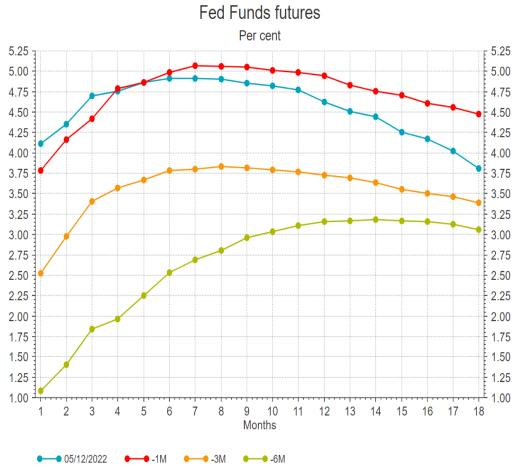
COP27 highlighted that political will is key to shaping the balance between climate ambition and implementation. In the long run, achieving energy security means investing more in green technologies and climate solutions to close the gap between ambition and implementation. More cost-competitive renewables and a growing green bond market should provide investors with opportunities on the path to net zero. Fine tuning between climate integration, liquidity and risk/return considerations is key for investors when assessing their allocations to the space.

Economy (I)

The global economy is gradually getting on a weaker footing; our business cycle monitor is flashing a global recession signal for the second consecutive month. Yet, a notable divergence is observable between manufacturing and services. Industry in advanced economies is on the verge of seeing its real activity contract. The leading US manufacturing ISM signaled contraction ahead in US manufacturing for the first time since June 2020. New orders are falling, inventories are building up, and therefore the cyclical outlook is deteriorating. Services are not budging, however, with the ISM nonmanufacturing surprising to the upside at 56.5 in November. Also, (lagging) hard activity data on US goods consumption underscores the fact that the US consumer remains fairly resilient, with retail sales improving at a 1.3% clip in October. US non-farm payrolls well above 200,000 and accelerating wage growth also signal the labor market is still running hot.

In the Eurozone, leading indicators signal economic contraction for the fifth month in a row, though some signs of an easing in the downturn could be inferred from a composite Eurozone PMI that rose from 47.3 in October to 47.8 in November. The breadth of the slowdown has been increasing, however, with also the French services PMI – the last holdout among Eurozone countries – also slipping into contractionary territory in November. A Eurozone recession is imminent.

Markets anticipating a lower terminal rate and more significant rate cuts in November



Source: Refinitiv Datastream, Robeco



Economy (II)

Government support to households and corporates to weather the energy crisis amounts to EUR 600 billion for the Eurozone overall, with some member states spending close to 5% of domestic GDP. For the medium term, the fiscal impulse from further disbursements from the EUR 750 billion EU recovery fund is safeguarded, as the German constitutional court concluded there was no legal obstacle to German participation. However, the court was aloof with regard to the issue of joint EU debt.

In China, recent policy pronouncements suggest an accelerated re-opening of the economy and a nuancing of the zero Covid policy. Some cities have removed the PCR test requirement for entering public transportation, while the WHO said the emergency phase of the pandemic is nearly over. November saw large liquidity injections by the PBOC to boost infrastructure spending. Also, the Chinese authorities issued a 16-point plan that will ease the malaise in the real estate sector, helped by mortgage rate cuts, lower required down payments and allowing banks to extend loans to the property developers.

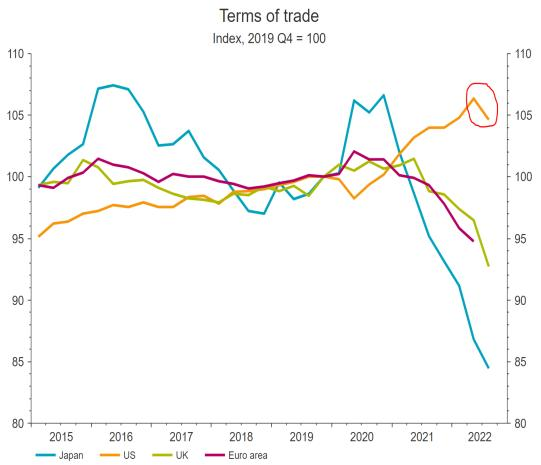
US consumer is resilient, but for how long? The savings rate dropped to a decade low, consumer credit surged



urce: Refinitiv Datastream, Robeco

Economy (III)

Energy shock has benefitted the US dollar, but strength fading



Source: Refinitiv Datastream

Source: Refinitiv, Robeco

While inflation will stay top of mind into 2023, central bankers will start to show a higher sensitivity to decelerating real activity as the impact of the tightening cycle becomes more manifest in worsening macro data. The pace of rate hikes will slow as employment figures start to worsen. This will solidify the bull market for sovereign bonds and as such there will be better times ahead for the 60/40 portfolio following a dismal 2022. Yet, with core inflation still well above target in the first half of 2023, the peak in yields and the dollar might be further out, especially if the energy crisis lingers. Central bankers will likely stretch the pause after the hiking cycle and be reluctant to cut interest rates, even in the face of a US recession. While historically the Fed has started cutting rates in 80% of the cases when the ISM dropped below 50, and inflation remained above target in the subsequent quarter, the odds look lower this time around, with a more Volcker-like Fed that struggles to cool an overheated labor market.

Only in the second half of 2023 will the ball get rolling, in our view. Sahm's rule suggests that when this happens, the ball rolls fast. Once the unemployment rate rises by 0.5%, it ultimately moves up by at least 2%. When unemployment surges towards 5% (not unlikely given actual levels of leading US unemployment indicators, like the NAHB housing sentiment indicator), and disinflation accelerates on the back of a NBER recession in the second half of 2023, the Fed (and other central banks) will likely start cutting rates, albeit with a hawkish guidance.



Important information

Important Information

Robeco Institutional Asset Management B.V. has a license as manager of Undertakings for Collective Investment in Transferable Securities (UCITS) and Alternative Investment Funds (AIFs) ("Fund(s)") from The Netherlands Authority for the Financial Markets in Amsterdam. This marketing document is solely intended for professional investors, defined as investors qualifying as professional clients, have requested to be treated as professional clients or are authorized to receive such information under any applicable laws. Robeco Institutional Asset Management B.V and/or its related, affiliated and subsidiary companies, ("Robeco"), will not be liable for any damages arising out of the use of this document. Users of this information who provide investment services in the European Union have their own responsibility to assess whether they are allowed to receive the information in accordance with MiFID II regulations. To the extent this information qualifies as a reasonable and appropriate minor non-monetary benefit under MiFID II, users that provide investment services in the European Union are responsible to comply with applicable recordkeeping and disclosure requirements. The content of this document is based upon sources of information believed to be reliable and comes without warranties of any kind. Without further explanation this document cannot be considered complete. Any opinions, estimates or forecasts may be changed at any time without prior warning. If in doubt, please seek independent advice. It is intended to provide the professional investor with general information on Robeco's specific capabilities, but has not been prepared by Robeco as investment research and does not constitute an investment recommendation or advice to buy or sell certain securities or investment products and/or to adopt any investment strategy and/or legal, accounting or tax advice. All rights relating to the information in this document are and will remain the property of Robeco. This material may not be copied or used with the public. No part of this document may be reproduced, or published in any form or by any means without Robeco's prior written permission. Investment involves risks. Before investing, please note the initial capital is not guaranteed. Investors should ensure that they fully understand the risk associated with any Robeco product or service offered in their country of domicile. Investors should also consider their own investment objective and risk tolerance level. Historical returns are provided for illustrative purposes only. The price of units may go down as well as up and the past performance is not indicative of future performance. If the currency in which the past performance is displayed differs from the currency of the country in which you reside, then you should be aware that due to exchange rate fluctuations the performance shown may increase or decrease if converted into your local currency. The performance data do not take account of the commissions and costs incurred on trading securities in client portfolios or on the issue and redemption of units. Unless otherwise stated, the prices used for the performance figures of the Luxembourg-based Funds are the endof-month transaction prices net of fees up to 4 August 2010. From 4 August 2010, the transaction prices net of fees will be those of the first business day of the month. Return figures versus the benchmark show the investment management result before management and/or performance fees; the Fund returns are with dividends reinvested and based on net asset values with prices and exchange rates of the valuation moment of the benchmark. Please refer to the prospectus of the Funds for further details. Performance is quoted net of investment management fees. The ongoing charges mentioned in this document are the ones stated

in the Fund's latest annual report at closing date of the last calendar year. This document is not directed to, or intended for distribution to or use by any person or entity who is a citizen or resident of or located in any locality, state, country or other jurisdiction where such distribution, document, availability or use would be contrary to law or regulation or which would subject any Fund or Robeco Institutional Asset Management B.V. to any registration or licensing requirement within such jurisdiction. Any decision to subscribe for interests in a Fund offered in a particular jurisdiction must be made solely on the basis of information contained in the prospectus, which information may be different from the information contained in this document. Prospective applicants for shares should inform themselves as to legal requirements also applying and any applicable exchange control regulations and applicable taxes in the countries of their respective citizenship, residence or domicile. The Fund information, if any, contained in this document is qualified in its entirety by reference to the prospectus, and this document should, at all times, be read in conjunction with the prospectus. Detailed information on the Fund and associated risks is contained in the prospectus. The prospectus and the Key Investor Information Document for the Robeco Funds can all be obtained free of charge at www.robeco.com.

Additional Information for US investors

Robeco is considered "participating affiliated" and some of their employees are "associated persons" of Robeco Institutional Asset Management US Inc. ("RIAM US") as per relevant SEC no-action guidance. Employees identified as associated persons of RIAM US perform activities directly or indirectly related to the investment advisory services provided by RIAM US. In those situation these individuals are deemed to be acting on behalf of RIAM US, a US SEC registered investment adviser. SEC regulations are applicable only to clients, prospects and investors of RIAM US. RIAM US is wholly owned subsidiary of ORIX Corporation Europe N.V. and offers investment advisory services to institutional clients in the US.

Additional Information for investors with residence or seat in Australia and New Zealand

This document is distributed in Australia by Robeco Hong Kong Limited (ARBN 156 512 659) ("Robeco"), which is exempt from the requirement to hold an Australian financial services license under the Corporations Act 2001 (Cth) pursuant to ASIC Class Order 03/1103. Robeco is regulated by the Securities and Futures Commission under the laws of Hong Kong and those laws may differ from Australian laws. This document is distributed only to "wholesale clients" as that term is defined under the Corporations Act 2001 (Cth). This document is not for distribution or dissemination, directly or indirectly, to any other class of persons. In New Zealand, this document is only available to wholesale investors within the meaning of clause 3(2) of Schedule 1 of the Financial Markets Conduct Act 2013 ('FMCA'). This document is not for public distribution in Australia and New Zealand.

Additional Information for investors with residence or seat in Austria

This information is solely intended for professional investors or eligible counterparties in the meaning of the Austrian Securities Oversight Act.



Additional Information for investors with residence or seat in Brazil

The Fund may not be offered or sold to the public in Brazil. Accordingly, the Fund has not been nor will be registered with the Brazilian Securities Commission – CVM, nor has it been submitted to the foregoing agency for approval. Documents relating to the Fund, as well as the information contained therein, may not be supplied to the public in Brazil, as the offering of the Fund is not a public offering of securities in Brazil, nor may they be used in connection with any offer for subscription or sale of securities to the public in Brazil.

Additional Information for investors with residence or seat in Canada

No securities commission or similar authority in Canada has reviewed or in any way passed upon this document or the merits of the securities described herein, and any representation to the contrary is an offence. Robeco Institutional Asset Management B.V. is relying on the international dealer and international adviser exemption in Quebec and has appointed McCarthy Tétrault LLP as its agent for service in Quebec.

Additional information for investors with residence or seat in the Republic of Chile

Neither the issuer nor the Funds have been registered with the Superintendencia de Valores y Seguros pursuant to law no. 18.045, the Ley de Mercado de Valores and regulations thereunder. This document does not constitute an offer of, or an invitation to subscribe for or purchase, shares of the Funds in the Republic of Chile, other than to the specific person who individually requested this information on his own initiative. This may therefore be treated as a "private offering" within the meaning of article 4 of the Ley de Mercado de Valores (an offer that is not addressed to the public at large or to a certain sector or specific group of the public).

Additional Information for investors with residence or seat in Colombia

This document does not constitute a public offer in the Republic of Colombia. The offer of the Fund is addressed to less than one hundred specifically identified investors. The Fund may not be promoted or marketed in Colombia or to Colombian residents, unless such promotion and marketing is made in compliance with Decree 2555 of 2010 and other applicable rules and regulations related to the promotion of foreign Funds in Colombia.

Additional Information for investors with residence or seat in the Dubai International Financial Centre (DIFC), United Arab Emirates

This material is being distributed by Robeco Institutional Asset Management B.V. (DIFC Branch) located at Office 209, Level 2, Gate Village Building 7, Dubai International Financial Centre, Dubai, PO Box 482060, UAE. Robeco Institutional Asset Management B.V. (DIFC Branch) is regulated by the Dubai Financial Services Authority ("DFSA") and only deals with Professional Clients or Market Counterparties and does not deal with Retail Clients as defined by the DFSA.

Additional Information for investors with residence or seat in France

Robeco is at liberty to provide services in France. Robeco France (only authorized to offer investment advice service to professional investors) has been approved under registry number 10683 by the French prudential control and resolution authority (formerly ACP, now the ACPR) as an investment firm since 28 September 2012.

Additional Information for investors with residence or seat in Germany

This information is solely intended for professional investors or eligible counterparties in the meaning of the German Securities Trading Act.

Additional Information for investors with residence or seat in Hong Kong

The contents of this document have not been reviewed by the Securities and Futures Commission ("SFC") in Hong Kong. If you are in any doubt about any of the contents of this document, you should obtain independent professional advice. This document has been distributed by Robeco Hong Kong Limited ("Robeco"). Robeco is regulated by the SFC in Hong Kong.

Additional Information for investors with residence or seat in Italy

This document is considered for use solely by qualified investors and private professional clients (as defined in Article 26 (1) (b) and (d) of Consob Regulation No. 16190 dated 29 October 2007). If made available to Distributors and individuals authorized by Distributors to conduct promotion and marketing activity, it may only be used for the purpose for which it was conceived. The data and information contained in this document may not be used for communications with Supervisory Authorities. This document does not include any information to determine, in concrete terms, the investment inclination and, therefore, this document cannot and should not be the basis for making any investment decisions.

Additional Information for investors with residence or seat in Japan

This documents are considered for use solely by qualified investors and are being distributed by Robeco Japan Company Limited, registered in Japan as a Financial Instruments Business Operator, [registered No. the Director of Kanto Local Financial Bureau (Financial Instruments Business Operator), No, 2780, Member of Japan Investment Advisors Association].

Additional Information for investors with residence or seat in Peru

The Fund has not been registered with the Superintendencia del Mercado de Valores (SMV) and is being placed by means of a private offer. SMV has not reviewed the information provided to the investor. This document is only for the exclusive use of institutional investors in Peru and is not for public distribution.

Additional Information for investors with residence or seat in Shanghai

This material is prepared by Robeco Overseas Investment Fund Management (Shanghai) Limited Company ("Robeco Shanghai") and is only provided to the specific objects under the premise of confidentiality. Robeco Shanghai has not yet been registered as a private fund manager with the Asset Management Association of China. Robeco Shanghai is a wholly foreign-owned enterprise established in accordance with the PRC laws, which enjoys independent civil rights and civil obligations. The statements of the shareholders or affiliates in the material shall not be deemed to a promise or guarantee of the shareholders or affiliates of Robeco Shanghai, or be deemed to any obligations or liabilities imposed to the shareholders or affiliates of Robeco Shanghai.



Additional Information for investors with residence or seat in Singapore

This document has not been registered with the Monetary Authority of Singapore ("MAS"). Accordingly, this document may not be circulated or distributed directly or indirectly to persons in Singapore other than (i) to an institutional investor under Section 304 of the SFA, (ii) to a relevant person pursuant to Section 305(1), or any person pursuant to Section 305(2), and in accordance with the conditions specified in Section 305, of the SFA, or (iii) otherwise pursuant to, and in accordance with the conditions of, any other applicable provision of the SFA. The contents of this document have not been reviewed by the MAS. Any decision to participate in the Fund should be made only after reviewing the sections regarding investment considerations, conflicts of interest, risk factors and the relevant Singapore selling restrictions (as described in the section entitled "Important Information for Singapore Investors") contained in the prospectus. You should consult your professional adviser if you are in doubt about the stringent restrictions applicable to the use of this document, regulatory status of the Fund, applicable regulatory protection, associated risks and suitability of the Fund to your objectives. Investors should note that only the sub-Funds listed in the appendix to the section entitled "Important Information for Singapore Investors" of the prospectus ("Sub-Funds") are available to Singapore investors. The Sub-Funds are notified as restricted foreign schemes under the Securities and Futures Act, Chapter 289 of Singapore ("SFA") and are invoking the exemptions from compliance with prospectus registration requirements pursuant to the exemptions under Section 304 and Section 305 of the SFA. The Sub-Funds are not authorized or recognized by the MAS and shares in the Sub-Funds are not allowed to be offered to the retail public in Singapore. The prospectus of the Fund is not a prospectus as defined in the SFA. Accordingly, statutory liability under the SFA in relation to the content of prospectuses would not apply. The Sub-Funds may only be promoted exclusively to persons who are sufficiently experienced and sophisticated to understand the risks involved in investing in such schemes, and who satisfy certain other criteria provided under Section 304, Section 305 or any other applicable provision of the SFA and the subsidiary legislation enacted thereunder. You should consider carefully whether the investment is suitable for vou. Robeco Singapore Private Limited holds a capital markets services license for fund management issued by the MAS and is subject to certain clientele restrictions under such license.

Additional Information for investors with residence or seat in Spain

Robeco Institutional Asset Management BV, Branch in Spain is registered in Spain in the Commercial Registry of Madrid, in v.19.957, page 190, section 8, page M-351927 and in the Official Register of the National Securities Market Commission of branches of companies of services of investment of the European Economic Space, with the number 24. It has address in Street Serrano 47, Madrid and CIF W0032687F. The investment funds or SICAV mentioned in this document are regulated by the corresponding authorities of their country of origin and are registered in the Special Registry of the CNMV of Foreign Collective Investment Institutions marketed in Spain.

Additional Information for investors with residence or seat in South Africa

Robeco Institutional Asset Management B.V is registered and regulated by the Financial Sector Conduct Authority in South Africa.

Additional Information for investors with residence or seat in Switzerland

The Fund(s) are domiciled in Luxembourg. This document is exclusively distributed in Switzerland to qualified investors as defined in the Swiss Collective Investment Schemes Act (CISA). This material is distributed by Robeco Switzerland Ltd, postal address: Josefstrasse 218, 8005 Zurich. ACOLIN Fund Services AG, postal address:

Affolternstrasse 56, 8050 Zürich, acts as the Swiss representative of the Fund(s). UBS Switzerland AG, Bahnhofstrasse 45, 8001 Zurich, postal address: Europastrasse 2, P.O. Box, CH-8152

Opfikon, acts as the Swiss paying agent. The prospectus, the Key Investor Information Documents (KIIDs), the articles of association, the annual and semi-annual reports of the Fund(s), as well as the list of the purchases and sales which the Fund(s) has undertaken during the financial year, may be obtained, on simple request and free of charge, at the office of the Swiss representative ACOLIN Fund Services AG. The prospectuses are also available via the website www.robeco.ch.

Additional Information relating to RobecoSAM-branded funds / services

Robeco Switzerland Ltd, postal address Josefstrasse 218, 8005 Zurich, Switzerland has a license as asset manager of collective assets from the Swiss Financial Market Supervisory Authority FINMA. RobecoSAM-branded financial instruments and investment strategies referring to such financial instruments are generally managed by Robeco Switzerland Ltd. The RobecoSAM brand is a registered trademark of Robeco Holding B.V. The brand RobecoSAM is used to market services and products which do entail Robeco's expertise on Sustainable Investing (SI). The brand RobecoSAM is not to be considered as a separate legal entity.

Additional Information for investors with residence or seat in Liechtenstein

This document is exclusively distributed to Liechtenstein-based duly licensed financial intermediaries (such as e.g. banks, discretionary portfolio managers, insurance companies, fund of funds, etc.) which do not intend to invest on their own account into Fund(s) displayed in the document. This material is distributed by Robeco Switzerland Ltd, postal address: Josefstrasse 218, 8005 Zurich, Switzerland. LGT Bank Ltd., Herrengasse 12, FL-9490 Vaduz, Liechtenstein acts as the representative and paying agent in Liechtenstein. The prospectus, the Key Investor Information Documents (KIIDs), the articles of association, the annual and semi-annual reports of the Fund(s) may be obtained from the representative or via the website wwww.robeco.ch

Additional Information for investors with residence or seat in the United Arab Emirates

Some Funds referred to in this marketing material have been registered with the UAE Securities and Commodities Authority (the Authority). Details of all Registered Funds can be found on the Authority's website. The Authority assumes no liability for the accuracy of the information set out in this material/document, nor for the failure of any persons engaged in the investment Fund in performing their duties and responsibilities.

Additional Information for investors with residence or seat in the United Kingdom

Robeco is subject to limited regulation in the UK by the Financial Conduct Authority. Details about the extent of our regulation by the Financial Conduct Authority are available from us on request.

Additional Information for investors with residence or seat in Uruguay

The sale of the Fund qualifies as a private placement pursuant to section 2 of Uruguayan law 18,627. The Fund must not be offered or sold to the public in Uruguay, except in circumstances which do not constitute a public offering or distribution under Uruguayan laws and regulations. The Fund is not and will not be registered with the Financial Services Superintendency of the Central Bank of Uruguay. The Fund corresponds to investment funds that are not investment funds regulated by Uruguayan law 16,774 dated September 27, 1996, as amended.

© 11.2020 Robeco

