

# LUNA LAVATORY FAUCET





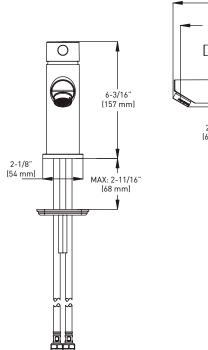


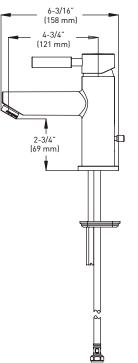


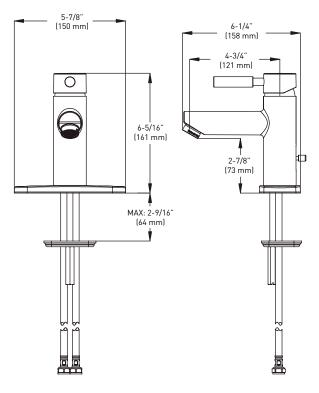


WITHOUT ESCUTCHEON PLATE

WITH ESCUTCHEON PLATE







WITHOUT ESCUTCHEON PLATE

WITH ESCUTCHEON PLATE

MEASUREMENTS SUBJECT TO A 3% VARIANCE.

CARTRIDGE

FLOW

> cUPC

> ANSI/NSF 372

GUARANTEE

WATER-CONTROL MECHANISM

CODES/STANDARDS APPLICABLE

> ASME A112.18.1/CSA B125.1

> LOW LEAD COMPLIANT

> ONE PIECE, SELF-CONTAINED CERAMIC DISC VALVE

#### CONSTRUCTION

- METAL CONSTRUCTION WITH POLISHED CHROME FINISH
- BRASS VALVE BODIES

#### MOUNTING

- DESIGNED TO INSTALL THROUGH 1 HOLE, 1-1/4" (32 mm) MIN. DIA. ON DECKS UP TO 1-3/4" (45mm)
- DESIGNED TO INSTALL MIN. 1-15/16" (49 mm) FROM VALVE CENTERLINE TO BACK SPLASH

### INLET

 17" BRAIDED FLEXIBLE SUPPLY LINES WITH 3/8" [10 mm] COMPRESSION GASKET FITTINGS

## OPERATION

- > PIVOT ACTION LEVER STYLE HANDLE
- > OPERATES WITH LESS THAN 5 LBS. OF FORCE

 LIMITED LIFETIME WARRANTY AGAINST DEFECTS IN MATERIAL AND WORK-MANSHIP TO ORIGINAL CONSUMER PURCHASER
5 YEAR WARRANTY IF USED IN INDUSTRIAL, COMMERCIAL AND BUSINESS INSTALLATIONS

> AERATOR LIMITS MAXIMUM FLOW RATE TO 1.5 GPM MAX (5.7 L/MIN.) @ 60 PSI

RETAIL PACK	POLISHED CHROME 26	CASE PACK
LUNA SINGLE LEVER HANDLE LAVATORY FAUCET	06-4629P	6