
Taymor. | P R O D U C T SPECIFICATIONS

COMMERCIAL MORTISE LOCKS

SPECIFICATIONS

- > cUL LISTED FOR USE ON 3-HOUR FIRE DOOR (SINGLE OR DOUBLE DOORS)
- CONFORMS FULLY TO BHMA/ANSI 156.13 GRADE 1, INCLUDING OPERATIONAL, STRENGTH AND SECURITY.
- > 12 GAUGE FULLY-WRAPPED HEAVY DUTY STEEL CASE
- > ZINC DICHROMATE PLATED FOR CORROSION RESISTANCE
- ADJUST EASILY TO DOOR BEVEL EDGE ANGLES FROM FLAT TO 1/8" (3 mm)
 FIELD REVERSIBLE HANDING ON CASSETTE (SHIPPED STANDARD AS RIGHT HAND
- FIELD REVERSIBLE HANDING ON CASSETTE (SHIPPED STANDARD AS RIGHT HANDED)
 STAINLESS STEEL LATCH BOLT WITH 2 ANTI-FRICTION TONGUES
- STAINLESS STEEL LATCH BOLT WITH 2 ANTI-PRICTION TONGOES
 ROCKERTYPE, CHROME-PLATED BRASS TOGGLE (ON APPLICABLE FUNCTIONS)
- STANDARD 6PIN SCHLAGE "C" KEYWAY (ON APPLICABLE FUNCTIONS)
- CONSTRUCTION OR MASTER KEYING SYSTEMS AVAILABLE
- INCLUDES 2 SOLID BRASS NICKEL-PLATED CUT KEYS PER LOCK
- > 10-YEAR MECHANICAL & 1-YEAR FINISH WARRANTY





FULL KEYING SERVICES AVAILABLE 6-pin SC4 keyway, packaged keyed different **FIRE RATED** Meets c-UL and UL 3-hour fire rating standard

LEVER STYLE AVAILABLE

DUKE MORTISE TRIM



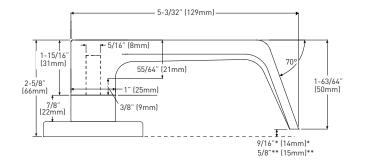
DUKE	C26D SATIN CHROME	CASE PACK
OFFICE (ANSI F04)	39-S6077C26D	6
APARTMENT (ANSI F20)	39-S5077C26D	6
PRIVACY (ANSI F19)	39-S4077C26D	6
PASSAGE (ANSI F01)	39-S1077C26D	6
CLASSROOM (ANSI F05)	39-S7077C26D	6
STOREROOM (ANSI F07)	39-S8077C26D	6
DORMITORY (ANSI F13)	39-S5677C26D	6
EXIT (ANSI F12)	39-S5777C26D	6
CYLINDER	C26D SATIN CHROME	CASE PACK
1-1/8"	39-MSCYL118C26D	10

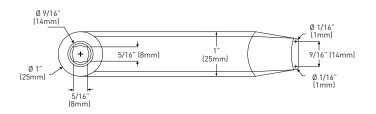
Taymor. | PRODUCT SPECIFICATIONS

COMMERCIAL MORTISE LOCKS

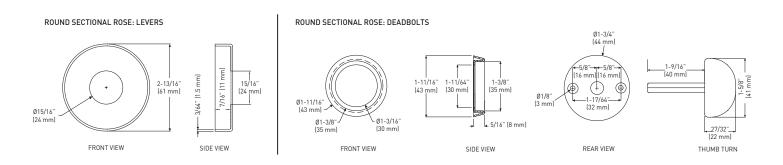
SPECIFICATION DRAWINGS: COMMERCIAL MORTISE LEVER TRIM

DUKE LEVER





SPECIFICATION DRAWINGS: SECTIONAL ROSE TRIM



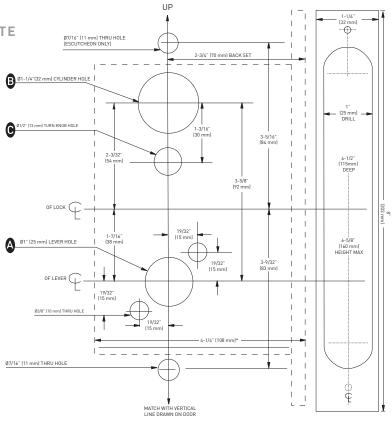
Taymor. | PRODUCT SPECIFICATIONS

COMMERCIAL MORTISE LOCKS

SPECIFICATION DRAWINGS: MORTISE CASSETTE

WARNING:

- DRAWINGS ON THIS PAGE ARE FOR REFERENCE ONLY
 NOT TO SCALE
- REFER TO PRODUCT INSTALLATION TEMPLATES FOR COMPLETE DETAILS PRIOR TO DOOR PREPARATION
- CALL TAYMOR CUSTOMER SERVICE FOR QUESTIONS



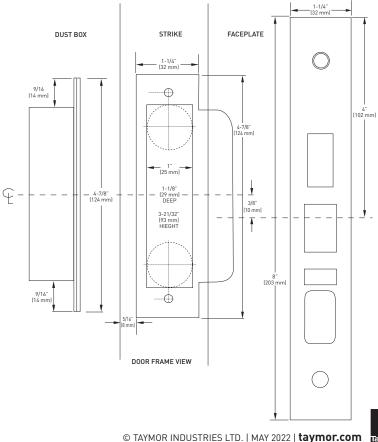
MORTISE CASSETTE CASE

* INCLUDES CASE FLANGE DEPTH AND ADJOINING FACE PLATE

SPECIFICATION DRAWINGS: MORTISE STRIKE, FACEPLATE, AND DUSTBOX

DOOR PREPARATION:

- STANDARD NORTH AMERICAN MORTISE LOCK DOOR PREPARATION (86 DOOR PREP AS PER ANSI A115.2)
- DOOR THICKNESS 1-3/4" (45mm) STANDARD
- 2-3/4" (70mm) BACKSET ONLY



CUSTOMER SERVICE WEST 1-800-267-4774 | EAST 1-800-387-7064

Taymor. | P R O D U C T SPECIFICATIONS

MORTISE LOCK FUNCTIONS

MORTISE, N	ON-KEYED	FUNCTION / DESCRIPTION	ANSI #
	PASSAGE	• LEVER/KNOB FROM EITHER SIDE RETRACTS LATCHBOLT AT ALL TIMES	ANSI F01
	PRIVACY	 LEVER/KNOB OUTSIDE RETRACTS LATCHBOLT EXCEPT WHEN DEADBOLT IS PROJECTED LEVER/KNOB INSIDE RETRACTS BOTH LATCHBOLT AND DEADBOLT SIMULTANEOUSLY, AND UNLOCKS OUTSIDE LEVER/KNOB EMERGENCY RELEASE RETRACTS AND PROJECTS DEADBOLT BY COIN OR SCREWDRIVER THUMBTURN RETRACTS AND PROJECTS DEADBOLT 	ANSI F19
IORTISE, K	EYED		
	OFFICE/ ENTRY	 KEY OUTSIDE RETRACTS LATCHBOLT WHEN OUTSIDE LEVER/KNOB IS LOCKED LEVER/KNOB INSIDE RETRACTS LATCHBOLT ONLY, OUTSIDE LEVER/KNOB REMAINS LOCKED LEVER/KNOB OUTSIDE IS LOCKED/UNLOCKED BY TOGGLE ONLY AUXILIARY DEADLATCH 	ANSI F04
	CLASSROOM	 KEY OUTSIDE LOCKS AND UNLOCKS LEVER/KNOB OUTSIDE KEY OUTSIDE RETRACTS LATCHBOLT LEVER/KNOB OUTSIDE RETRACTS LATCHBOLT, EXCEPT WHEN OUTSIDE LEVER/KNOB IS LOCKED BY KEY LEVER/KNOB INSIDE ALWAYS RETRACTS LATCHBOLT AUXILIARY DEADLATCH 	ANSI F05
	STOREROOM/ CLOSET	 KEY OUTSIDE OR LEVER/KNOB INSIDE RETRACTS LATCHBOLT LEVER/KNOB OUTSIDE RIGID AT ALL TIMES LEVER/KNOB INSIDE RETRACTS LATCHBOLT AUXILIARY DEADLATCH 	ANSI F07
	DORMITORY	 KEY OUTSIDE OR THUMBTURN INSIDE RETRACTS AND PROJECTS DEADBOLT LEVER/KNOB FROM EITHER SIDE RETRACTS LATCHBOLT, WHEN THE DEADBOLT IS IN THE RETRACTED POSITION LEVER/KNOB OUTSIDE IS LOCKED, WHEN THE DEADBOLT IS PROJECTED WHEN THE DEADBOLT IS PROJECTED, LEVER/KNOB INSIDE RETRACTS LATCHBOLT AND DEADBOLT SIMULTANEOUSLY, UNLOCKING OUTSIDE LEVER/KNOB 	ANSI F13
	EXIT	 KEY OUTSIDE OR THUMBTURN INSIDE RETRACTS AND PROJECTS DEADBOLT KEY OUTSIDE RETRACTS BOTH LATCHBOLT AND DEADBOLT, LEVER/KNOB OUTSIDE REMAINS LOCKED LEVER/KNOB OUTSIDE IS LOCKED BY TOGGLE OR PROJECTING DEADBOLT LEVER/KNOB INSIDE (WHEN DEADBOLT IS PROJECTED) RETRACTS LATCHBOLT AND DEADBOLT SIMULTANEOUSLY, AND LEVER/KNOB OUTSIDE REMAINS LOCKED 	ANSI F12
	APARTMENT/ CORRIDOR	 KEY OUTSIDE OR THUMBTURN INSIDE RETRACTS AND PROJECTS DEADBOLT KEY OUTSIDE RETRACTS BOTH LATCHBOLT AND DEADBOLT, LEVER/KNOB OUTSIDE REMAINS LOCKED LEVER/KNOB OUTSIDE IS LOCKED BY TOGGLE OR PROJECTING DEADBOLT LEVER/KNOB OUTSIDE IS LOCKED BY TOGGLE ONLY 	ANSI F20

I IF SHADED, KNOB OR LEVER RIGID AT ALL TIMES

• LEVER/KNOB INSIDE (WHEN DEADBOLT IS PROJECTED) RETRACTS LATCHBOLT AND DEADBOLT SIMULTANEOUSLY, AND LEVER/KNOB OUTSIDE REMAINS LOCKED

• AUXILIARY DEADLATCH

θ

