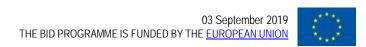






# **Biodiversity Information for Development**

Maheva Bagard Laursen – GBIFS Programme Coordinator



Improved management of natural capital for human well-being; through increased application of biodiversity information as evidence for decision

making









# SUPPLEMENTARY FUNDS FROM THE EUROPEAN COMMISSION



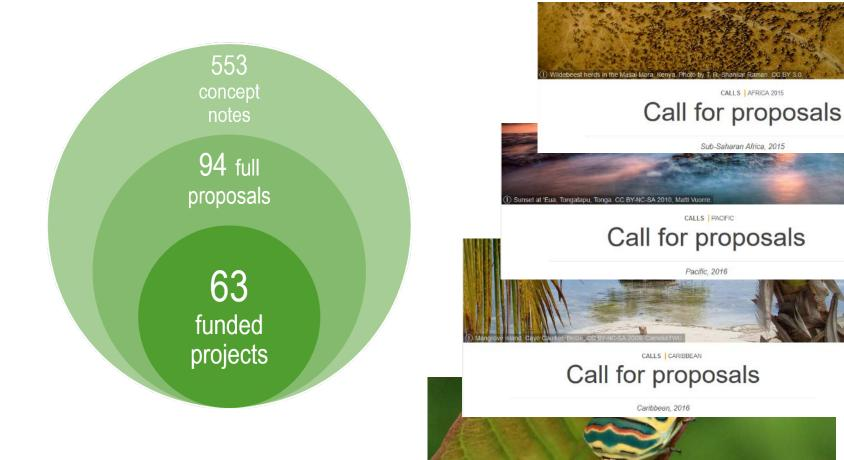
€3,9 million grant under the EuropeAid Biodiversity for Life (B4Live) flagship umbrella programme.



GBIF committed a further €1 million inkind support



#### **BID: FOUR CALLS FOR PROPOSALS 2015 - 2017**

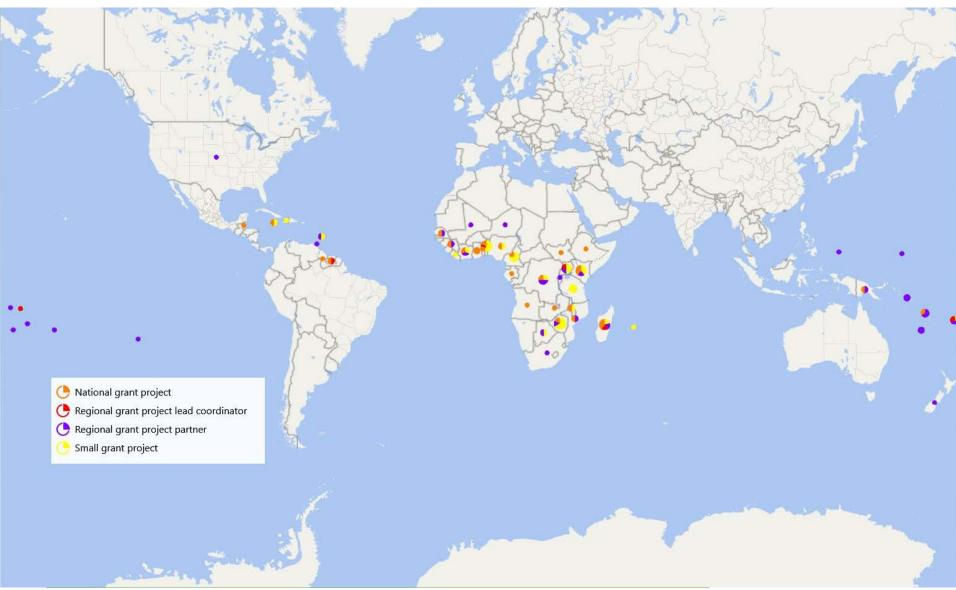


Call for proposals

Sub-Saharan Africa, 2017

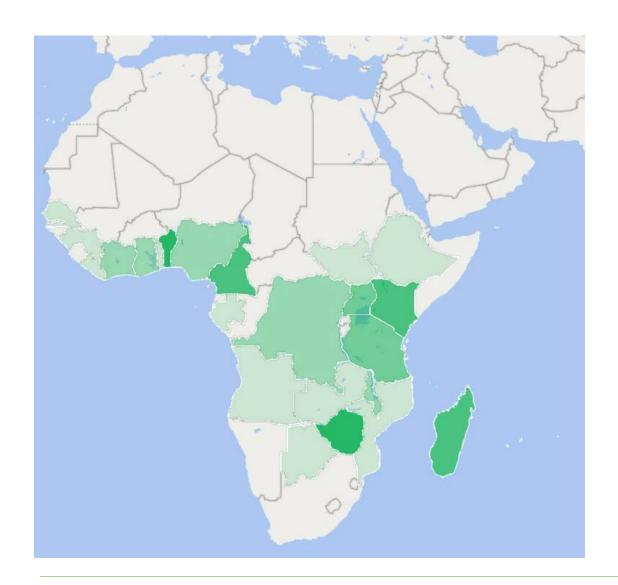


## **BID FUNDED PROJECTS**





### **BID IN AFRICA**



#### Regional grants



National grants



Small grants









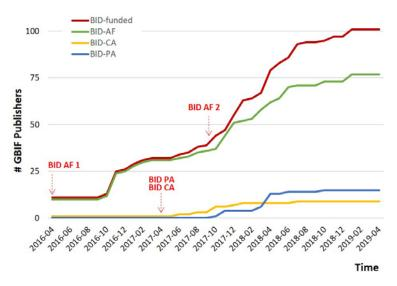


# **Impact on Data Mobilization**

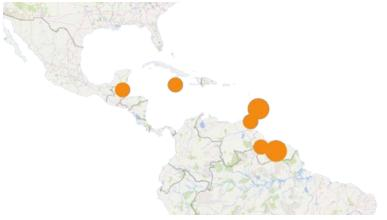
"Enhanced availability of information resources and best practice guidance for mobilisation and application of biodiversity information for key policy needs"



#### **GBIF PUBLISHERS REGISTERED SINCE 2015**



Registration of GBIF Data publishers that have published datasets under BID



Geographic scope of new GBIF data publishers in the Caribbean



Geographic scope of new GBIF data publishers in Africa

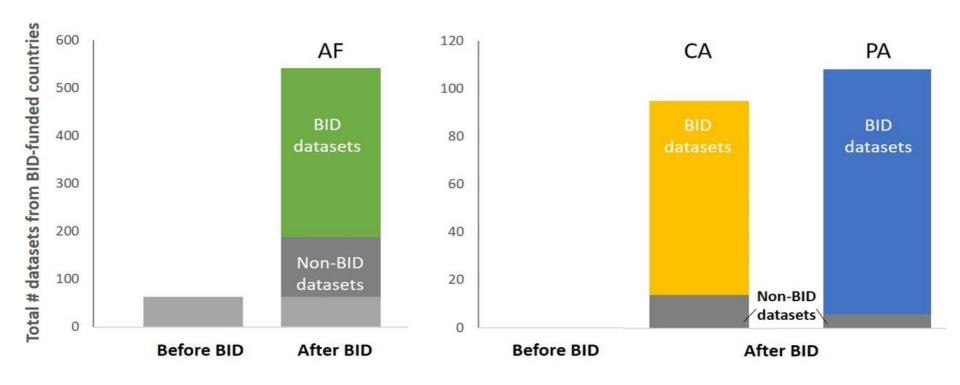


Geographic scope of new GBIF data publishers in the Pacific





#### DATA MOBILIZATION UNDER BID

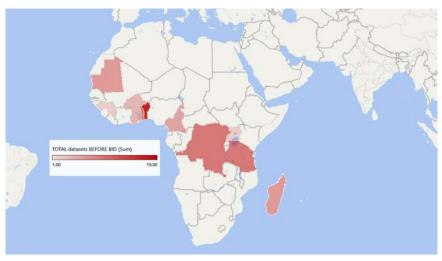


535\* BID datasets74% are "OCCURRENCE" datasets (specimens and observations)



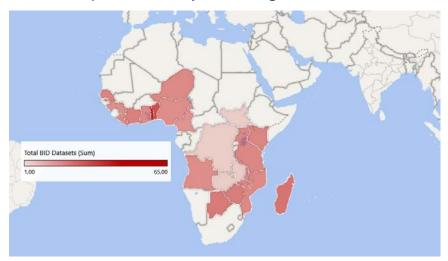


### **FOCUS ON AFRICA**



65
datasets
BEFORE BID

Datasets published by BID target countries before BID



354
BID datasets
(so far)

Datasets published under a **BID** project ID so far





#### **BIODIVERSITY DATA RECORDS**

Dataset type		e O	Occurrence		Checklist			Sampling-event		
	Region	Rotoro RII)	rom BID latasets	After BID	Before BID	from BID datasets	After BID	Rotoro RIII	rom BID dataset	After BID
BID-funded countries	AF	334.9	959.9	1,453.6	2.2	39.6	48.1	0	69.2	89
	CA	0	43.1	51.3	0	2.5	2.5	0	2.1	2.1
	PA	0	180.6	212.1	0	8.4	9.2	0	0	0
	TOTAL	334.9	1,183.6	1,717	2.2	50.5	59.8	0	71.3	91.1

Number of data records (in thousands) published through GBIF in the BID-funded countries, before and after BID

Over 1.1 million occurrence records published within BID datasets 81% of records published by BID projects in Africa





#### In Africa

321% increase of number of occurrence records 65% shared by BID funded project





# OCCURRENCE RECORDS PUBLISHED BY THE COUNTRIES IN AFRICA

Region	dwc:country / publishing country	Before BID	After BID	BID records	% BID / total after
	BID / same BID	295321	1379387	910421	66
	South Sudan	0	61	61	100
	Rwanda	0	343	0	0
	Niger	0	489	489	100
	Mauritius	0	1022	1003	98.1
	Liberia	0	5862	5862	100
	Zambia	0	6072	6072	100
	Senegal	0	6926	6926	100
	Botswana	0	15475	4853	31.4
	Zimbabwe	0	17632	16437	93.2
	Cote d'Ivoire	0	19605	19605	100
	Malawi	0	24841	5753	23.2
	Nigeria	0	39070	25920	66.3
	Angola	0	43530	43530	100
	Gabon	0	57824	57824	100
AF	Kenya	0	134179	129176	96.3
	Mozambique	0	174235	174235	100
	Rep. Guinea	453	33973	29853	87.9
	Dem. Rep. Congo	2879	7964	4844	60.8
	Tanzania	5053	38916	33302	85.6
	Togo	8547	58973	46548	78.9
	Cameroon	10314	60584	50128	82.7
	Madagascar	19939	60415	39007	64.6
	Uganda	57217	83408	25608	30.7
	Ghana	69174	141686	50480	35.6
	Benin	121745	346302	132905	38.4

For many BID-funded countries all records ever published by that country were published in BID datasets.



#### **EXAMPLE: MOZAMBIQUE**

#### Before BID

146,262 occurrence records available None published by national publishers



433,623 occurrence records available40.2% published by Mozambican data publishers



Mobilizing primary biodiversity data for Mozambican species of conservation concern

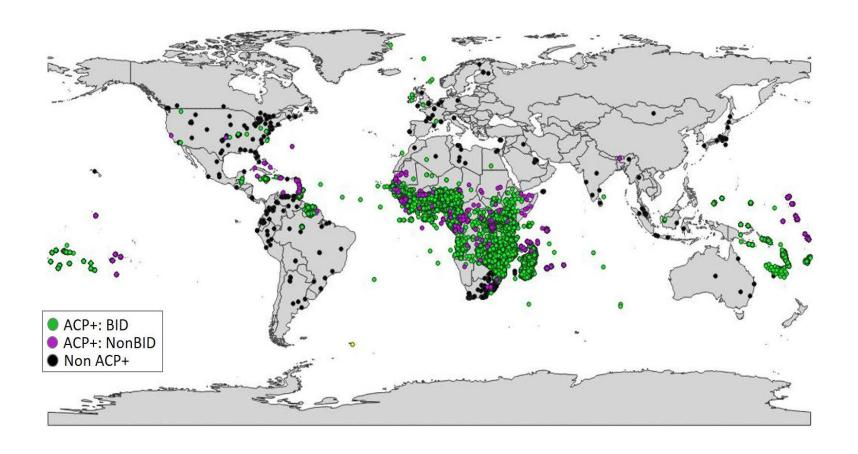
Diversidade e ocorrância de peixes em Inhambane (2009-2017)

Este alabo Isaseme em en entre areamento no comprimentado en período de Laboración de Compreso de Co





#### **GEOGRAPHIC COVERAGE**

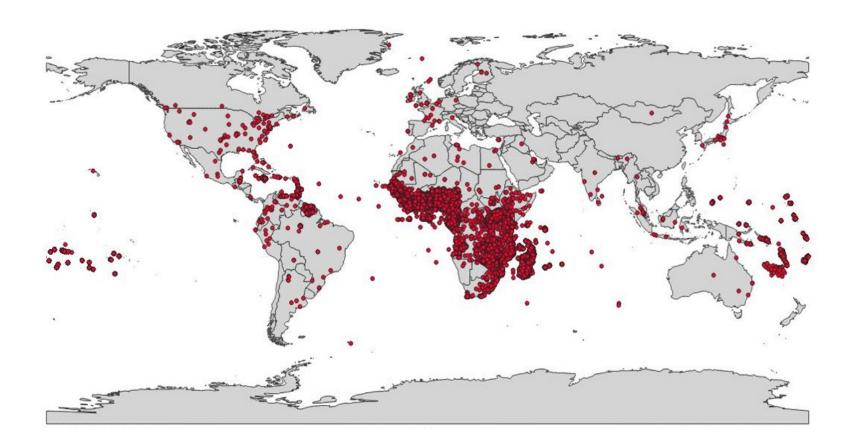


1,058,757 records with coordinates.





#### **DISTINCT LOCATIONS NEW TO GBIF**

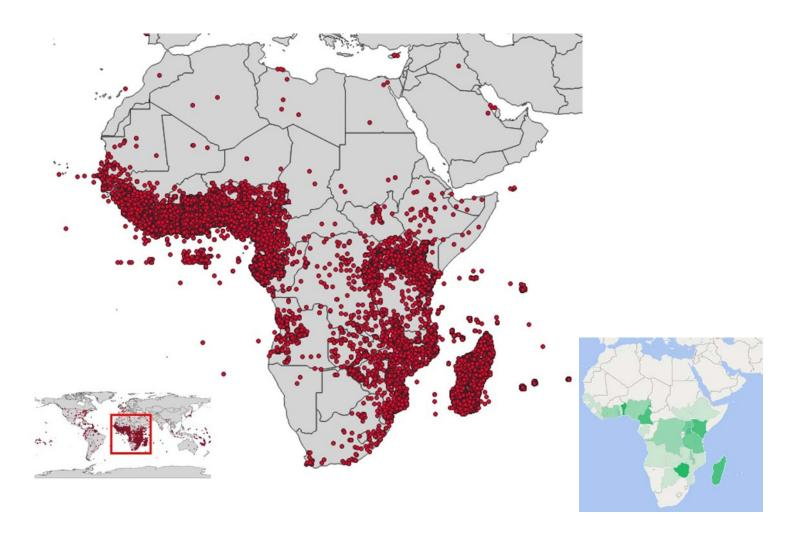


132,359 distinct locations new to GBIF





#### DISTINCT LOCATIONS NEW TO GBIF IN AFRICA







#### **TAXONOMIC COVERAGE**

# distinct scientific names published by BID				
Kingdom	Already in GBIF for reported country	New to GBIF for reported country	Total	
Animalia	19,967	14,203 (41.6%)	34,170	
Plantae	38,897	7,252 (15.7%)	46,149	
Bacteria	8	29 (78.4%)	37	
Fungi	46	87 (65.4%)	133	
Chromista	43	108 (71.5%)	151	
Viruses	0	2 (100%)	2	
Unknown	31	7 (18.4%)	38	
Total	58,992	21,688	80,680	

2,392 distinct scientific names reported for the first time in GBIF 80,680 different taxa published through GBIF as a result of BID, 26,9% of which were recorded in the given country for the first time.



#### Raja rouxi Capapé, 1977

Animalia > Chordata > Elasmobranchii > Rajiformes > Rajidae > Raja

#### Coffea claessensii Lebrun

Observed in Gabon

Plantae > Tracheophyta > Magnoliopsida > Gentianales > Rubiaceae > Argocoffeopsis

#### Podaxis indicus (Spreng.) Massee

Fungi > Basidiomycota > Agaricomycetes > Agaricales > Agaricaceae > Podaxis

Accepted name: Argocoffeopsis subcordata (Hiern) Lebrun Dataset: Vei Location: Gabon Publisher: H

Applied name: Coffea claessensii Lebrun

#### Ichneumia albicauda G.Baron Cuvier, 1829

Observed in Benin

Animalia > Chordata > Mammalia > Carnivora > Herpestidae > Herpestes

Species: Ichneumia albicauda G.Baron Cuvier, 1829

Event ID: DI

Location: Africa > Benin

Basis of record: Human observation

Dataset: Census of the threatened species of Benin.

Publisher: GBIF Benin





#### **CONSERVATION RELEVANT DATA**

	IUCN threat category	Kingdom	# species	# species new to GBIF
	CR	Animalia	94	2
		Plantae	44	0
	EN	Animalia	153	2
		Plantae	188	8
	VIII	Animalia	300	4
	VU	Plantae	410	6

Over 1,100 species with IUCN threat categories 22 only in BID datasets





#### **IN BRIEF**

- 535 datasets over 1 million records
- In Africa: 354 datasets close to 960,000 records
- Close to 2,400 distinct scientific names reported to GBIF for the first time
- Close to 27% of all taxa has occurrence records for a country for the first time
- Over 1,100 occurrence species in IUCN threatened categories – 22 species only in BID datasets





#### **BREAKOUT SESSION**

#### Discussions: 30 minutes

- (1) Choose a note taker (use word document)
- (2) Choose a rapporteur
- (3) Discuss the different questions
- (4) Capture key messages on post it

## Plenary: 30 minutes

A selection of groups will have 5 minutes to:

- (1) Display their post it
- (2) Present their key messages to the whole group



#### **BID IMPACT ON DATA MOBILIZATION**

- (1) In your opinion, what are the main outcome(s) within biodiversity data mobilization achieved by the BID programme?
- (2) In your opinion, what are the remaining gap(s) and need(s) within data mobilization? (e.g. Key collections/Taxonomic groups/Geographic coverage/Type of data/etc.)
- (3) In your opinion, what regional/national priorities should guide future data mobilization efforts in the region?

