




FRESH CHEMISTRY



Peak™ SE Primer

Peak SE Primer, when used with Peak™ Universal Bond adhesive, provides top-rated bond strengths by an independent non-profit dental education and product testing institute.¹ It is ideal for all light-accessible bonding procedures, and can also be used for immediate dentin sealing prior to impressions and temporization in order to decrease post-op and cementation sensitivity.


- Delivers fresh, stable chemistry
- Easy, one-coat technique
- Precise, convenient application
- Eliminates the need for mixing wells or brushes
- Provides the highest bond strengths to dentin and enamel²

HIGHEST BOND STRENGTHS TO DENTIN AND ENAMEL!2


COMPARISON OF 3 SELF-ETCH ADHESIVE SYSTEMS, UNIVERSITY OF IOWA COLLEGE OF DENTISTRY³



SEM of cut enamel treated with Peak SE Primer. Note the keyhole appearance of the etched enamel rods.



SEM of cut enamel treated with Clearfil®* SE Bond.



SEM of cut enamel treated with Adper®* Prompt L-Pop.

FOR INDIRECT BONDING



1. Brush Peak SE Primer onto preparation for 20 seconds.



2. Thin/dry for 3 seconds.



3. Apply a puddle coat of Peak Universal Bond adhesive and scrub for 10 seconds into dentin.



4. Thin aggressively with suction for 10 seconds. Then light cure for 10 seconds on Standard Power mode with VALO™ curing light.



5135 - Peak SE Primer Syringe 4pk
1.0 ml syringes

\$80.55 ea | **\$76.52** ea 3/more | **\$72.50** ea 5/more



4554 - Peak Universal Bond Self-Etch Syringe Intro Kit

1 x 1.2 ml Peak Universal Bond syringe 1 x 1.0 ml Peak SE Primer syringe 20 x Black Mini Brush tips 20 x Inspiral Brush tips



4541 - Peak Universal Bond Self-Etch Bottle Kit

1 x 4 ml Peak Universal Bond bottle 4 x 1.0 ml Peak SE Primer syringes 40 x Black Mini Brush tips 50 x Mixing Wells 50 x Micro Applicator brushes





