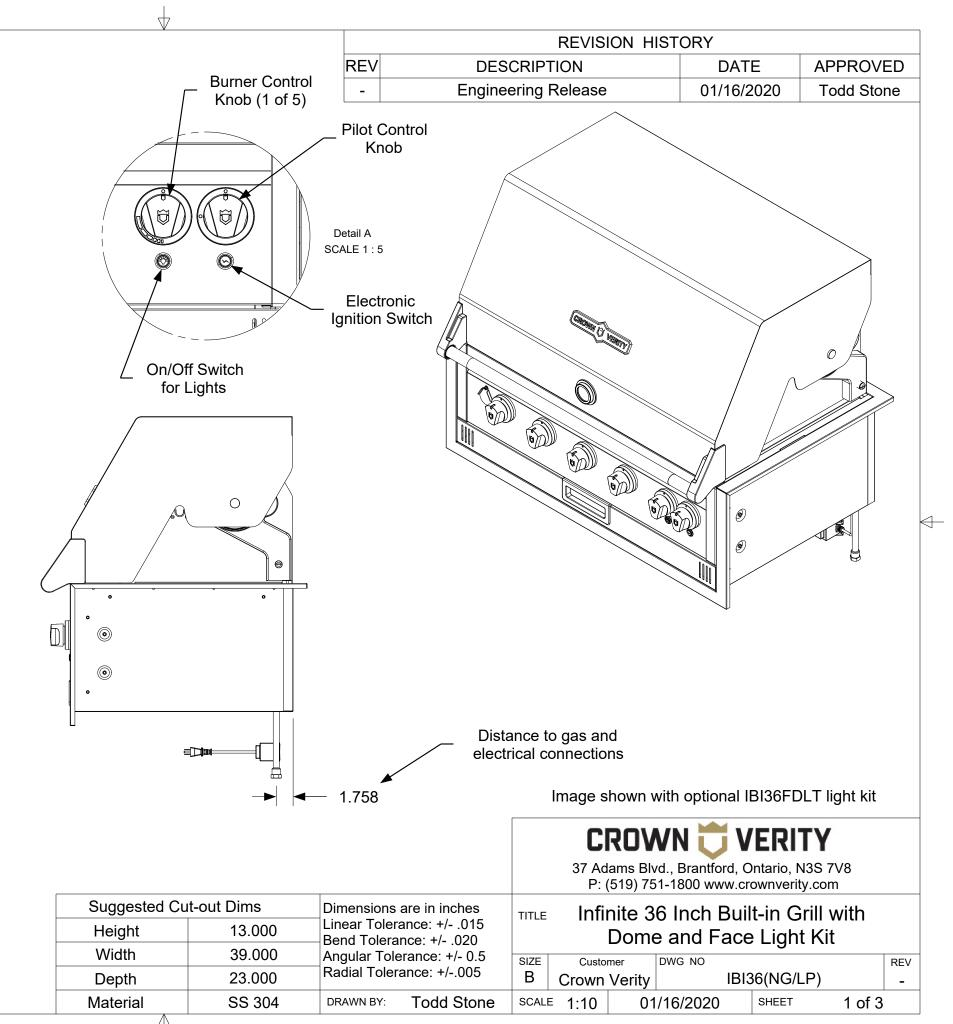
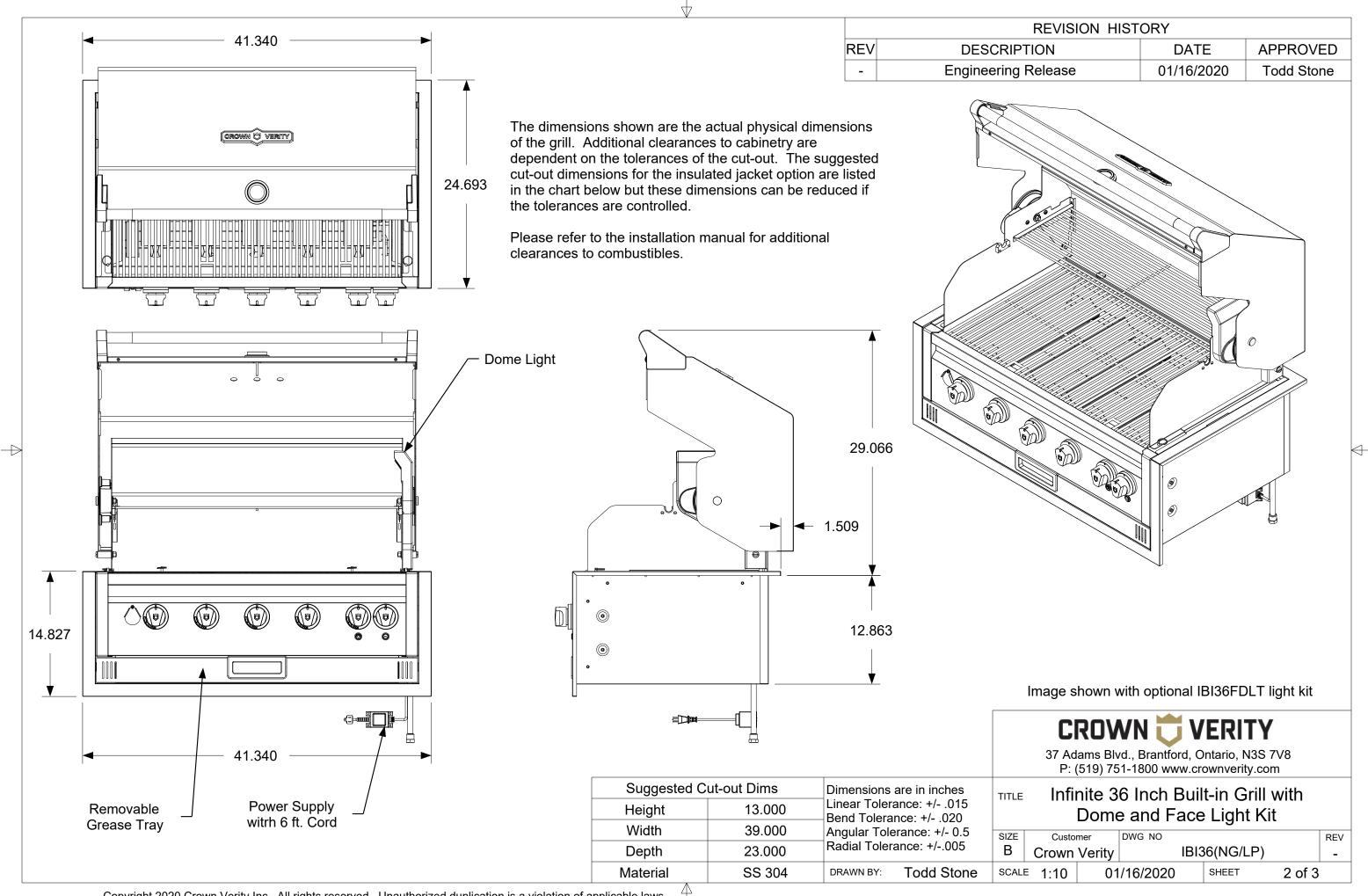


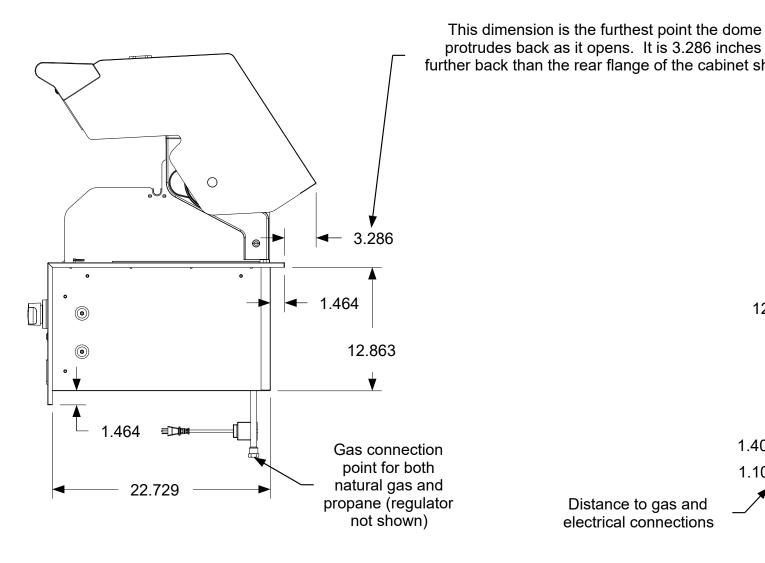
The dimensions shown are the actual physical dimensions of the grill. Additional clearances to cabinetry are dependent on the tolerances of the cut-out. The suggested cut-out dimensions are listed in the chart below but these dimensions can be reduced if the tolerances are controlled.

Please refer to the installation manual for additional clearances to combustibles.





	REVISION HISTORY				
REV	DESCRIPTION	DATE	APPROVED		
-	Engineering Release	01/16/2020	Todd Stone		



further back than the rear flange of the cabinet shell. 12.863 1.401 **◆** 1.401 1.103 38.538

Image shown with optional IBI36FDLT light kit

CROWN TVERITY

37 Adams Blvd., Brantford, Ontario, N3S 7V8 P: (519) 751-1800 www.crownverity.com

The dimensions shown are the actual physical dimensions of the grill. Additional clearances to cabinetry are dependent on the tolerances of the cut-out. The suggested cut-out dimensions are listed in the chart below but these dimensions can be reduced if the tolerances are controlled.

Please refer to the installation manual for additional clearances to combustibles.

Suggested Cu	ıt-out Dims	Dimensions are in inches	
Height	13.000	Linear Tolerance: +/015 Bend Tolerance: +/020	
Width	39.000	Angular Tolerance: +/- 0.5	
Depth	23.000	Radial Tolerance: +/005	
Material	SS 304	DRAWN BY: Todd Stone	

Distance to gas and

electrical connections

Infinite 36 Inch Built-in Grill with TITLE Dome and Face Light Kit

DWG NO SIZE Customer REV В IBI36(NG/LP) Crown Verity SCALE 1:10 01/16/2020 3 of 3