





Universal indicator can be mounted on top or sides

# **WORKLIGHTS**



## EW4011

## Four 12-Watt LEDs

The EW4011 Series DOT certified worklight offers the latest technology and the brightest whitelight for your application. This LED model is intended for headlight replacement as well as vehicles operating in inclement weather where visibility is impaired. The EW4011 features a heated lens to melt snow and ice and offers over 80,000 hours of maintenance-free life expectancy with a low amp draw. High-intensity light output and CE rating make this LED worklight the ideal choice for snowplows, trucks, tractors, ATVs or any other vehicle applications. Additional features include 12-24 VDC operation, shock-resistant mounting, IP68 waterproof breather and a 5-year warranty.

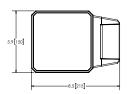
Models		AMPS	AMPS	RAW LUMENS	RAW LUMENS
PART NO.	<b>VOLTAGE</b>	(Low Beam)		(Low Beam)	(High Beam)
EW4011	12-24	1.5	3.2	905	2.371

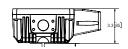
### **Features and Benefits**

- High Beam (6,170 Kelvin) / Low Beam (5,920 Kelvin) / Position Light / Indicator
- Snow-melt and anti-icing system (patented technology)
- Dual options for bottom and back mounting
- Multi-directional mounting for signal light (left/right/top)
- Unique aluminum heatsink housing design for maximum heat management
- Black powder-coated, diecast aluminum alloy housing and heat sink
- Flush mount lens to alleviate snow buildup
- Units tested per SAE J994 random sinusoidal. Units vibrated for 30 minutes on a 15-minute cycle for a total of 6 hours at 10G along X, Y & Z axes.
- Integration of an automatic lens heater that turns on when ambient temperatures reach or get below (approximately) 35°F (2°C). The heater will self-regulate at a max temperature of 154°F (68°C) when operating.

- 1 minute : 0°F (-18°C) - 5 minutes : 30°F (-1°C) - 10 minutes : 59°F (15°C)

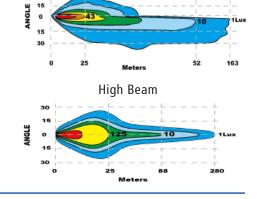
- 1 hour: 154°F (68°C) - the maximum temperature the light will reach





Low Beam





### **Accessories**

EZ4011-LIGHT - Replacement lighthead w/o harness