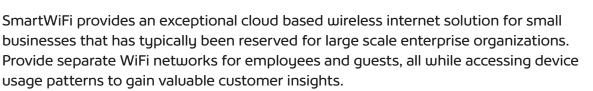
Grow your Business with SmartWiFi.

SmartWiFi



Let SmartWiFi do the heavy lifting for your wireless internet, so you can focus on growing your business.

Provide an optimal customer WiFi experience

- Customizable network settings to optimize employee, guest and customer experience.
- Set and manage the seamless log-on experience for your guests.

Understand your customer through SmartWiFi analytics

- Optimize your wireless network and business strategies based on customer usage patterns.
- Serve your customers better by understanding when and how long they're on your network.

Easy to use business class WiFi

- Separate wireless networks for your employees and your customers, so speeds aren't compromised and your data stays secure.
- Put your business on the map literally. SmartWiFi allows your business to become a Shaw Go WiFi hotspot, with over 100,000 hotspots and growing.

Cloud management allows you to focus on your business

- Automatic monitoring ensures your wireless network stays at top performance.
- Receive seamless over-the-web feature upgrades and updates.

We'll manage everything for you.

Think of us as a complement to your IT department. Our highly trained team is with you every step of the way.

Call: 1-877-686-7909 Visit: business.shaw.ca/smartwifi

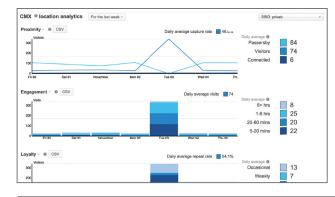




Find the plan that best fits your business.

| | SmartWiFi 75 | SmartWiFi 150 | SmartWiFi 300 |
|--------------------------------|--------------|---------------|---------------|
| Maximum download speed | 75 Mbps | 150 Mbps | 300 Mbps |
| Maximum upload speed | 15 Mbps | 20 Mbps | 30 Mbps |
| Usage per month | Unlimited | Unlimited | Unlimited |
| Shaw Go WiFi Access | 30 Devices | 30 Devices | 30 Devices |
| Email accounts | 10 | 10 | 10 |
| Shaw Go WiFi Hotspot Location* | \checkmark | √ | \checkmark |

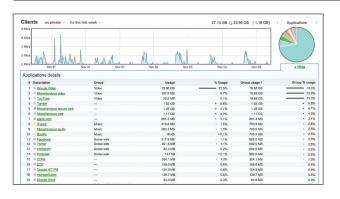
Analytics Preview



Location analytics provide insights into your WiFi network traffic patterns, so you can make informed decisions to increase sales and boost repeat business.

| pfon) nerez ad traffic la not posedad with evoyation |
|--|
| ption) |
| ption) |
| |
| |
| |
| password |
| sted, users must enter this password to connect: Show key |
| word type: WPA2 (recommended) 😨 |
| cess) |
| ss the network as soon as hey connect |
| w and acknowledge your splash page before accessing your network |
| cebook WI-Fi |
| o check in to your Facebook Page before accessing your network. |
| |
| Save Changes or cancel |
| |

Manage and customize your login settings to ensure all those on your WiFi network have a consistent experience.



Monitor application and website usage, so you can choose what's allowed on your network.

Call: 1-877-686-7909 Visit: business.shaw.ca/smartwifi



